

Sales Analysis Report

Monthname

- ☐ January
- ☐ February
- ☐ March
- ☐ April
- ☐ May
- ☐ June
- ☐ July
- ☐ August
- ☐ September
- ☐ October
- ☐ November
- ☐ December

Weekdayname

- ☐ Monday
- ☐ Tuesday
- ☐ Wednesday
- ☐ Thursday
- ☐ Friday
- ☐ Saturday
- ☐ Sunday

City

All

Product

All

34.49M

Revenue

209K

Sales Quantity

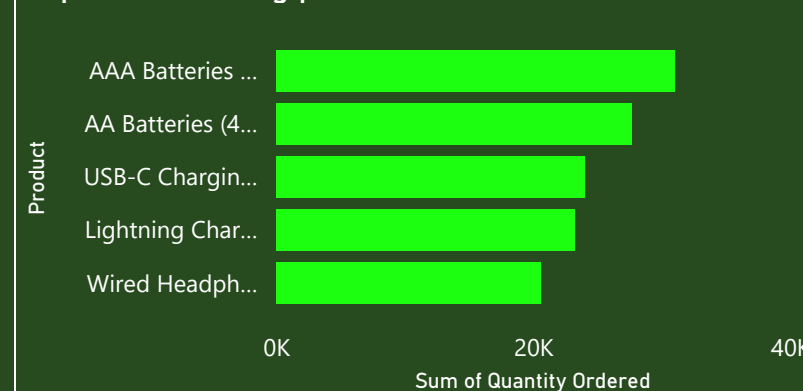
58.83%

Profit margin

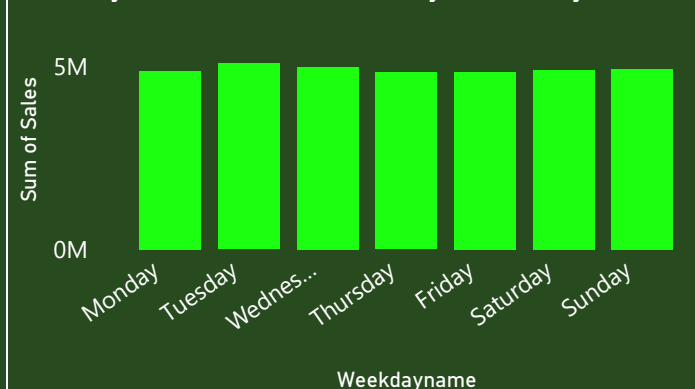
Sales by Month



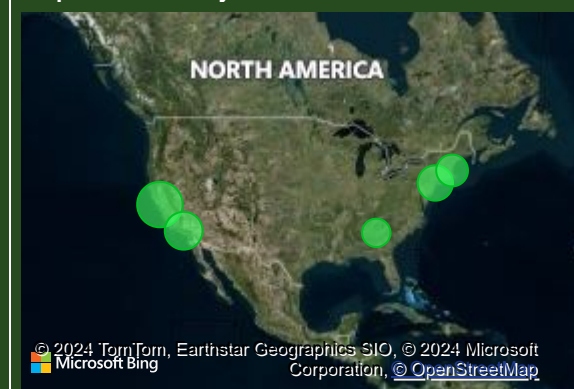
Top 5 best selling products



Weekly Sales Distribution by Weekday



Top 5 cities by sales



Top 5 products by Sales Count

