

Credit Card Transaction Report

667K

Total Trans Count

57M

Revenue


7.98M

Interest Earned

46M

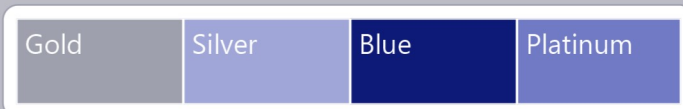
Total Trans Amt

Card Category	Revenue	Total Trans Amt	Interest Earned
Blue	47188612	37840749	6,614,172.62
Silver	5659109	4647596	821,922.98
Gold	2533682	2091362	384,755.16
Platinum	1135608	953314	161,629.05
Total	56517011	45533021	7,982,479.81

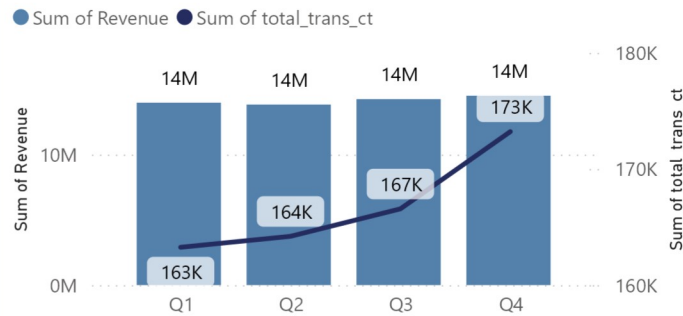


week_start_date

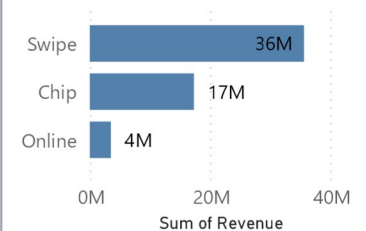
All



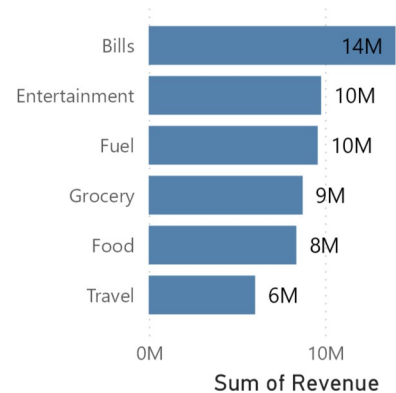
Revenue and Total trans. count by QTR



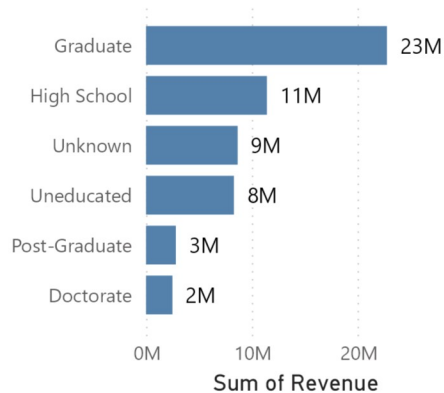
Revenue by Use Type



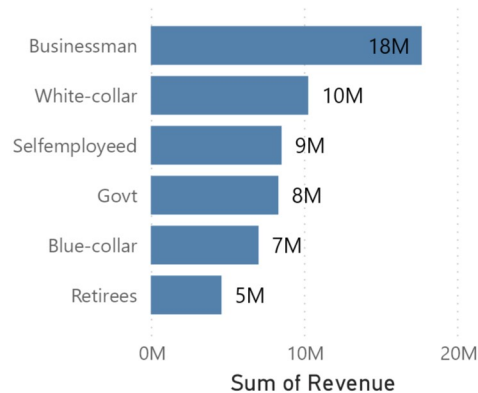
Revenue by Expenditure type



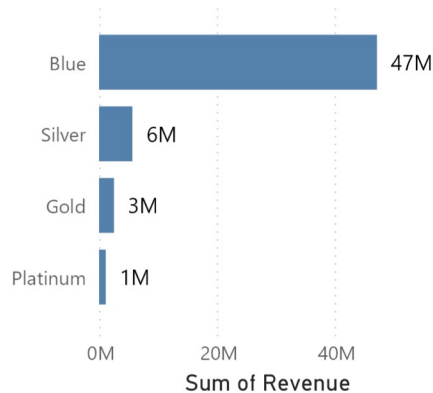
Revenue by Education Level



Revenue by Customer Job



Revenue by Card Category



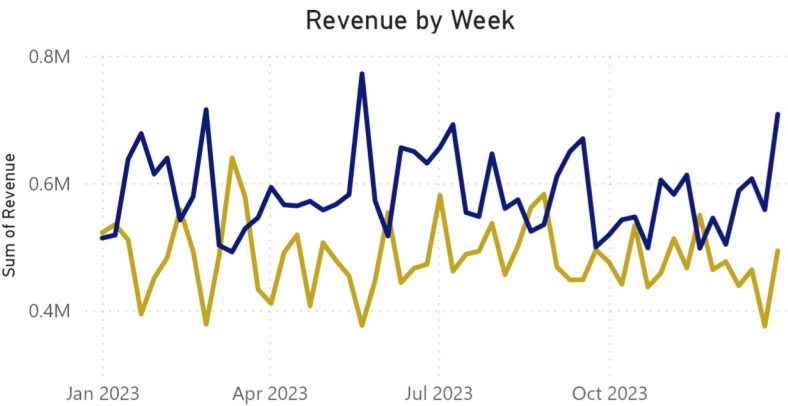
Credit Card Customer

3.19
Cust. Satis. Score

57M
Revenue

7.98M
Interest Earned

588M
Income



M
31M

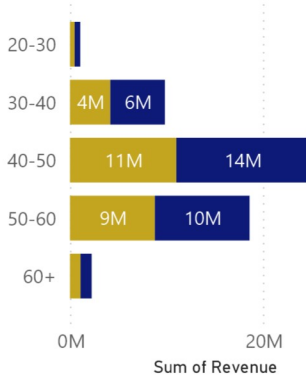
F
26M

Swipe

Online

Chip

Revenue by Age Group



week_start_date

All

Q4

Q3

Q2

Q1

Gold

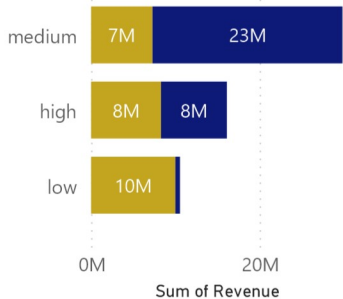
Silver

Blue

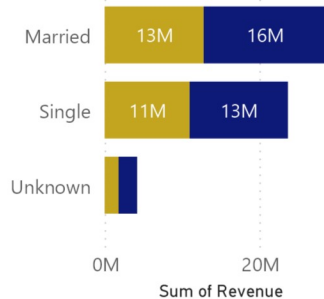
Platinum

Customer Job	Revenue	Income	Interest Earned
Blue-collar	7040606	73516911	967,751.42
Businessman	17697472	190350431	2,584,604.01
Govt	8335534	90834727	1,182,230.84
Retirees	4617448	49619308	641,692.22
Selfemployed	8542826	77659931	1,141,510.40
White-collar	10283124	105618475	1,464,690.92
Total	56517011	587599783	7,982,479.81

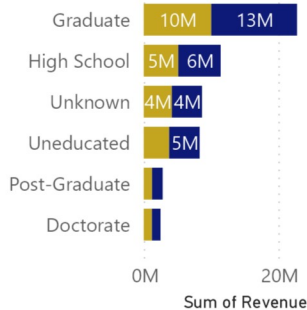
Revenue by Income Group



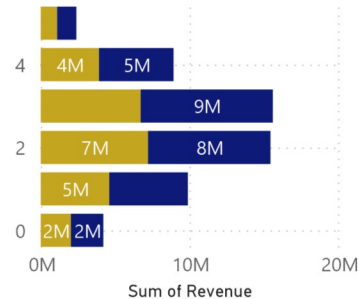
Revenue by Marital Status



Revenue by Education Level



Revenue by Dependent Count



Top 5 States

