

# Credit Card Transaction Report

Total Revenue

57M

Total Interest

8M

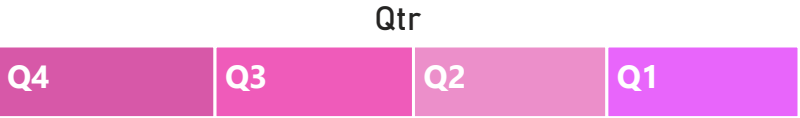
Transaction  
Amount

46M

Transaction  
Count

667K

Card_Category	Sum of Revenue	Sum of Total_Trans_Amt	Sum of Interest_Earned
Blue	4,71,88,612	3,78,40,749	66,14,173
Gold	25,33,682	20,91,362	3,84,755
Platinum	11,35,608	9,53,314	1,61,629
Silver	56,59,109	46,47,596	8,21,923
Total	5,65,17,011	4,55,33,021	79,82,480



Week Number

All

Gender

F

M

Income Group

Low

Med

High

Revenue by Use Chip

Swipe

36M

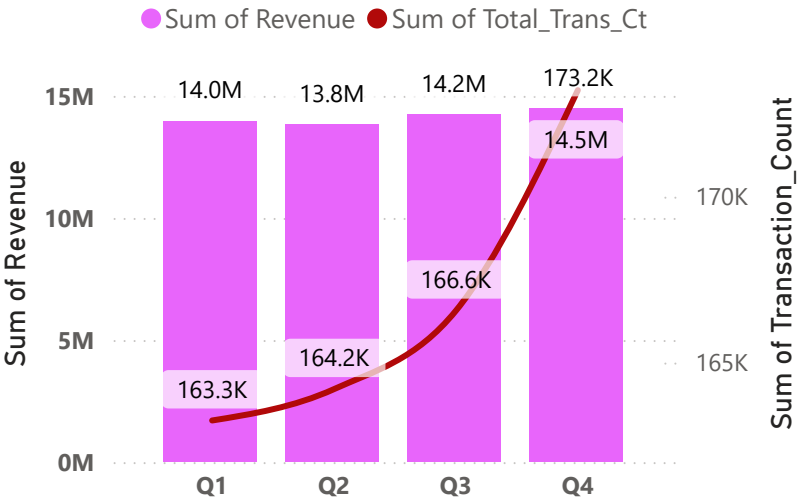
Chip

17M

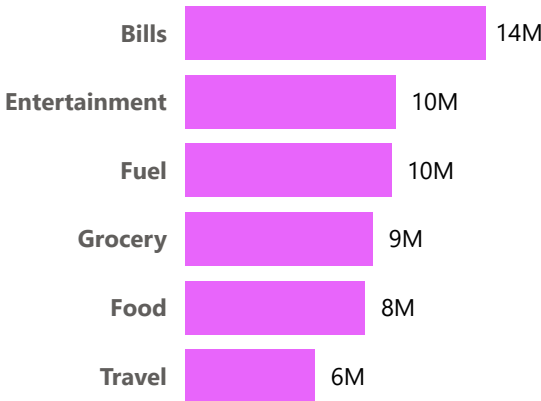
Online

4M

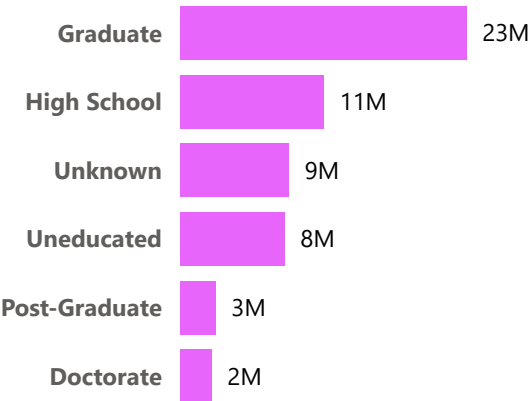
Qtr Revenue and Transaction Count



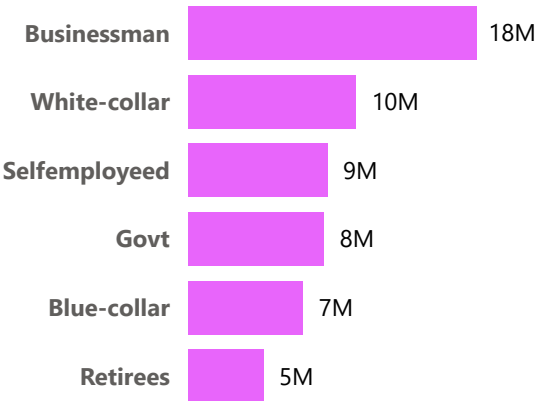
Revenue by Expenditure Type



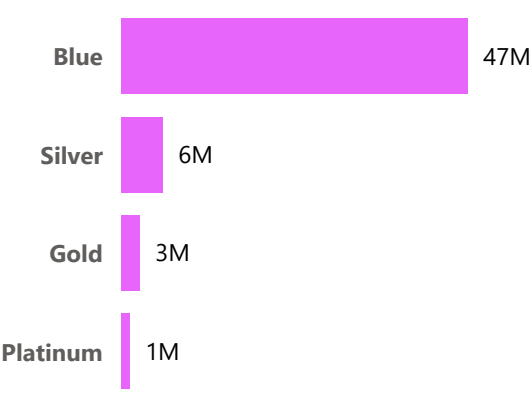
Revenue by Education



Revenue by Job Type



Revenue by Card Category



# Credit Card Customer Report

Total Revenue

57M

Total Interest

8M

Total Income

588M

CSS

3.19

Customer_Job	Sum of Revenue	Sum of Interest_Earned	Sum of Income Earned
Blue-collar	70,40,606	9,67,751	7,35,16,911
Businessman	1,76,97,472	25,84,604	19,03,50,431
Govt	83,35,534	11,82,231	9,08,34,727
Retirees	46,17,448	6,41,692	4,96,19,308
Selfemployeed	85,42,826	11,41,510	7,76,59,931
White-collar	1,02,83,124	14,64,691	10,56,18,475
<b>Total</b>	<b>5,65,17,011</b>	<b>79,82,480</b>	<b>58,75,99,783</b>

Qtr

Q4

Q3

Q2

Q1

Week Number

All

Gender

F

M

Income Group

Low

Med

High

Revenue by State

TX

13M

NY

13M

CA

13M

FL

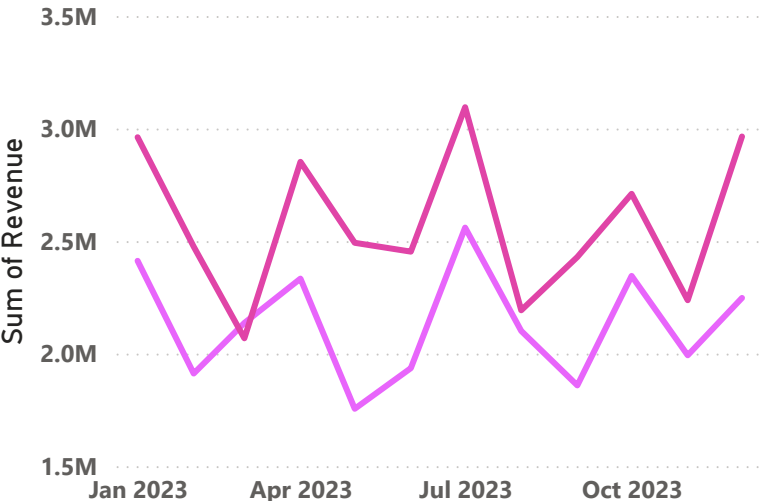
10M

NJ

4M

Revenue by Year and Month

Gender F M



Revenue by Income Group

High

26M

Med

18M

Low

13M

Revenue by Age Group

70-80

0M

60-70

2M

50-60

16M

40-50

26M

30-40

12M

20-30

1M

Revenue by Dependent

2M

4

8M

15M

15M

4M

Revenue by Marital Status

Married

27M

Single

22M

Unknown

4M