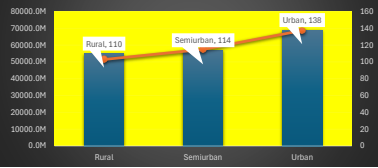
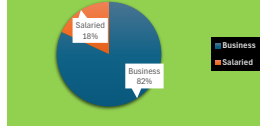


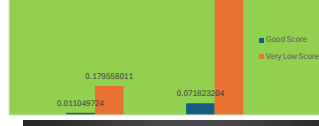
Desire Loan Amount And Applicant Income VS Property Area



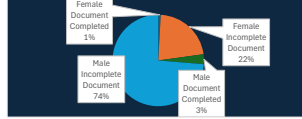
Total Loan Percentage Of Employee Status



Men and Women VS Credit History Along With Borrower Amount



DOCUMENT WISE GENDER DOCUMENTS STATUS



Property area which is low category

