

Cucumber Report

Nov 28, 2023, 10:16:31 AM

Start : Nov 28, 10:13:30.488 AM

End : Nov 28, 10:16:27.268 AM

Duration : 2 m 56.780 s

Features

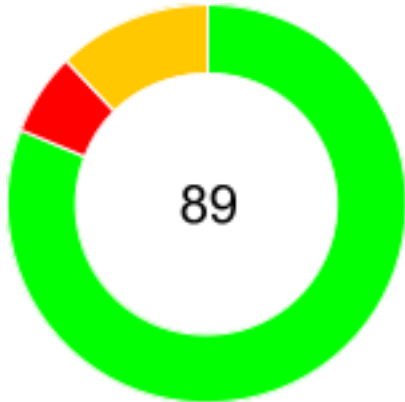
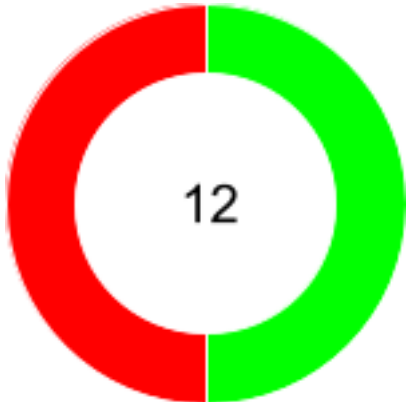
Scenarios

Steps

PASSED - 3
FAILED - 6
SKIPPED - 0

PASSED - 6
FAILED - 6
SKIPPED - 0

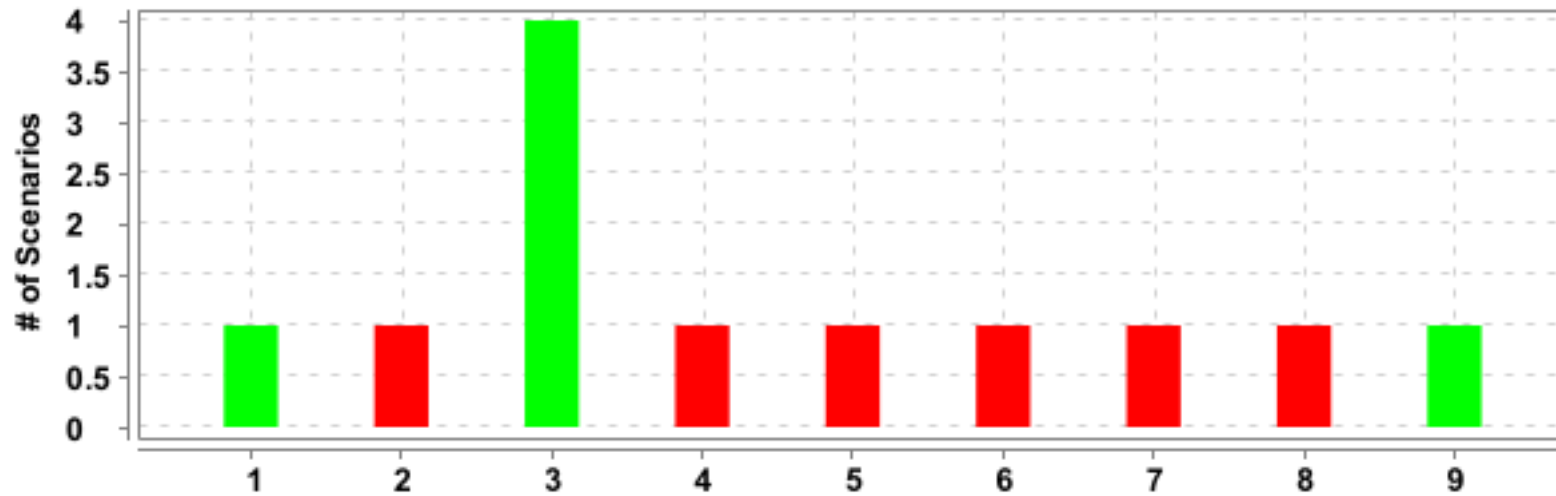
PASSED - 72
FAILED - 6
SKIPPED - 11



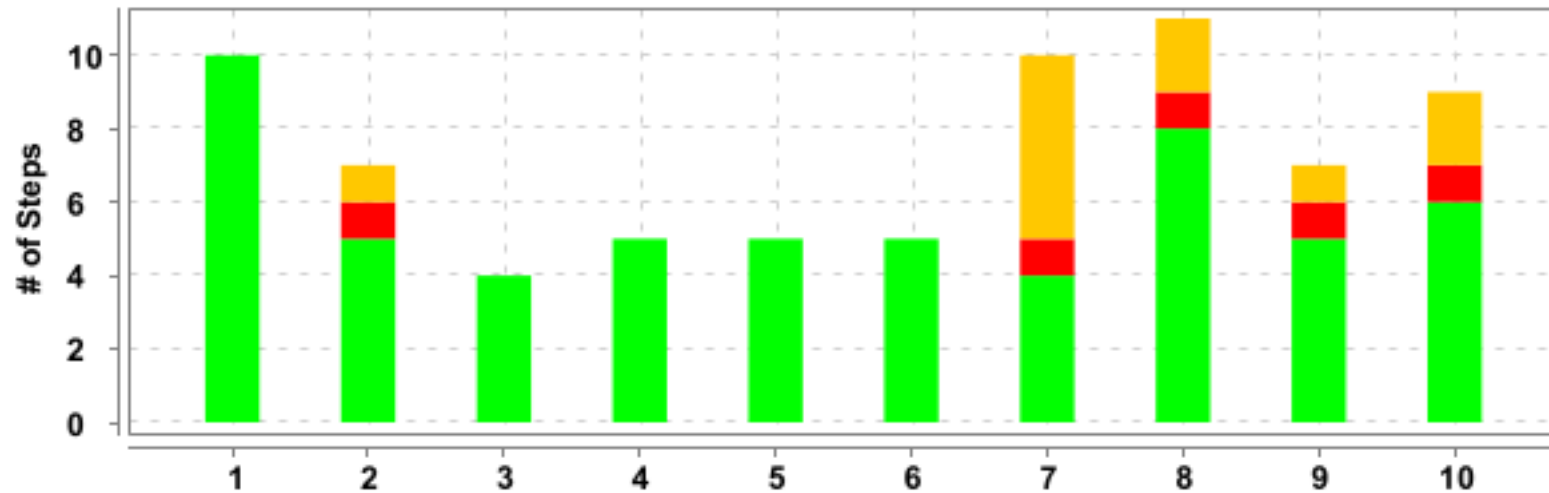
Feature		Scenario				Step			
Name	Duration	T	P	F	S	T	P	F	S
<u>Entering the Employee details</u>	29.124 s	1	1	0	0	10	10	0	0
<u>Adding the leave reason</u>	15.489 s	1	0	1	0	7	5	1	1
<u>Login an account in user website</u>	40.945 s	4	4	0	0	19	19	0	0
<u>Accessingmyinfodeatils</u>	11.215 s	1	0	1	0	10	4	1	5
<u>Trying to add new organization structure to orangeHRM</u>	14.280 s	1	0	1	0	11	8	1	2
<u>Acessing the new user</u>	12.198 s	1	0	1	0	7	5	1	1
<u>Login an account in user website</u>	12.986 s	1	0	1	0	9	6	1	2
<u>Login an account in user website</u>	23.103 s	1	0	1	0	9	8	1	0
<u>Login an account in user website</u>	17.331 s	1	1	0	0	7	7	0	0

#	Feature Name	Scenario Name
1	<u>Adding the leave reason</u>	<u>Adding the leave details to the category</u>
2	<u>Accessingmyinfodeatils</u>	<u>Editing the myinfo data</u>
3	<u>Trying to add new organization structure to orangeHRM</u>	<u>Adding new Organaization Structure</u>
4	<u>Acessing the new user</u>	<u>Adding new user in PIM</u>
5	<u>Login an account in user website</u>	<u>Adding new skill</u>
6		<u>Adding new customer to project info</u>


TAG	Scenario				Feature			
Name	<i>T</i>	<i>P</i>	<i>F</i>	<i>S</i>	<i>T</i>	<i>P</i>	<i>F</i>	<i>S</i>
@ValidCredentials	1	1	0	0	1	1	0	0
@InvalidCredentials	3	3	0	0	1	1	0	0



#	Feature Name	T	P	F	S	Duration
1	<u>Entering the Employee details</u>	1	1	0	0	29.124 s
2	<u>Adding the leave reason</u>	1	0	1	0	15.489 s
3	<u>Login an account in user website</u>	4	4	0	0	40.945 s
4	<u>Accessingmyinfodeatils</u>	1	0	1	0	11.215 s
5	<u>Trying to add new organization structure to orangeHRM</u>	1	0	1	0	14.280 s
6	<u>Acessing the new user</u>	1	0	1	0	12.198 s
7	<u>Login an account in user website</u>	1	0	1	0	12.986 s
8	<u>Login an account in user website</u>	1	0	1	0	23.103 s
9	<u>Login an account in user website</u>	1	1	0	0	17.331 s


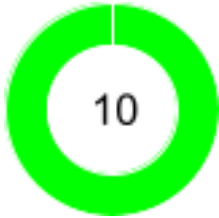


#	Feature Name	Scenario Name	T	P	F	S	Duration
1	<u>Entering the Employee details</u>	<u>Adding Employee Status</u>	10	10	0	0	29.121 s
2	<u>Adding the leave reason</u>	<u>Adding the leave details to the category</u>	7	5	1	1	15.486 s
3	<u>Login an account in user website</u>	<u>Login with valid credentials</u>	4	4	0	0	10.021 s
4		<u>Login with invalid credentials</u>	5	5	0	0	10.611 s
5		<u>Login with invalid credentials</u>	5	5	0	0	10.044 s
6		<u>Login with invalid credentials</u>	5	5	0	0	10.218 s
7	<u>Accessingmyinfodeatils</u>	<u>Editing the myinfo data</u>	10	4	1	5	11.214 s
8	<u>Trying to add new organization structure to orangeHRM</u>	<u>Adding new Organaization Structure</u>	11	8	1	2	14.280 s
9	<u>Acessing the new user</u>	<u>Adding new user in PIM</u>	7	5	1	1	12.198 s
10	<u>Login an account in user website</u>	<u>Adding new skill</u>	9	6	1	2	12.986 s

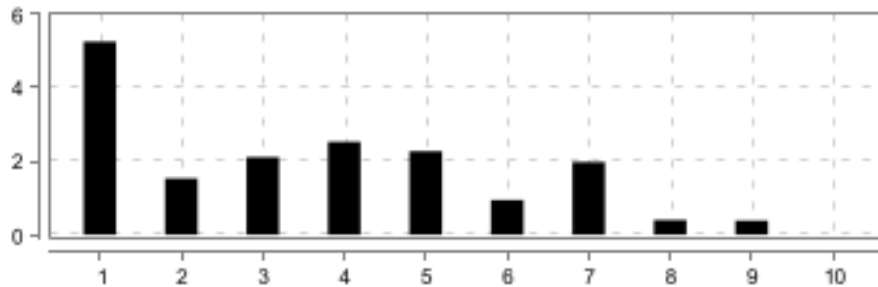
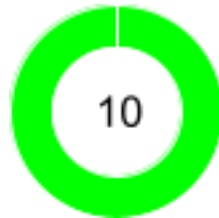


#	Feature Name	Scenario Name	T	P	F	S	Duration
11	<u>Login an account in user website</u>	<u>Adding new customer to project info</u>	9	8	1	0	23.103 s
12		<u>Checking User Status is Enabled or not</u>	7	7	0	0	17.331 s

Entering the Employee details



PASSED	DURATION - 29.124 s	Scenarios Total - 1 Pass - 1 Fail - 0 Skip - 0		Steps Total - 10 Pass - 10 Fail - 0 Skip - 0	
/ 10:13:30.488 AM // 10:13:59.612 AM /					

Adding Employee Status

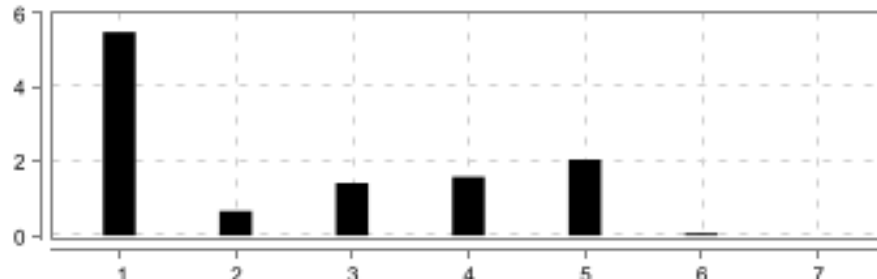

<div>PASSED</div>	<div>DURATION - 29.121 s</div>	<div></div>	<div>Steps</div> <div>Total - 10</div> <div>Pass - 10</div> <div>Fail - 0</div> <div>Skip - 0</div>	<div></div>
<div>/ 10:13:30.491 AM // 10:13:59.612 AM /</div>				
<div>Entering the Employee details</div>				

#	Step / Hook Details	Status	Duration
1	Given User is on the Website homepage	PASSED	5.249 s
2	When User enters the valid username and password	PASSED	1.528 s
3	And User clicks the login button	PASSED	2.110 s
4	And User clicks admin feature	PASSED	2.530 s
5	And User selects Job	PASSED	2.266 s
6	And User selects Employee Status	PASSED	0.941 s
7	And User Clicks on Add button	PASSED	1.977 s
8	And User Enters the Employee Status	PASSED	0.405 s
9	And User Clicks on Save button	PASSED	0.380 s
10	Then User Receives Successfully Saved message	PASSED	0.000 s

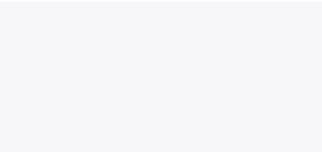
Adding the leave reason

FAILED	DURATION - 15.489 s	Scenarios Total - 1 Pass - 0 Fail - 1 Skip - 0		Steps Total - 7 Pass - 5 Fail - 1 Skip - 1	
/ 10:13:59.636 AM // 10:14:15.125 AM /					


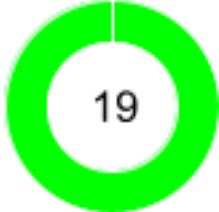
Adding the leave details to the category

<div><div>FAILED</div><div>DURATION - 15.486 s</div></div>		<div></div>	<div>Steps</div> <div>Total - 7</div> <div>Pass - 5</div> <div>Fail - 1</div> <div>Skip - 1</div>	<div></div>
/ 10:13:59.639 AM // 10:14:15.125 AM /				
Adding the leave reason				

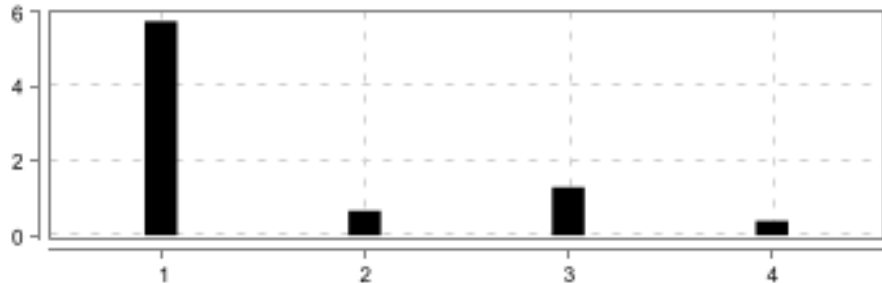

#	Step / Hook Details	Status	Duration
1	Given User is on the Website homepage	PASSED	5.492 s
2	When User enters the valid username and password	PASSED	0.661 s
3	And User clicks the login button	PASSED	1.416 s
4	And User clicks the leave feature	PASSED	1.587 s
5	And user clicks to the configure to the field	PASSED	2.047 s
6	And user Creates new leave type using sheetname "sheet1" and rownumber 0	FAILED	0.066 s
	java.io.FileNotFoundException: C:\Team2\Praveen_pilot_project\Venture_Vultures\src\test\resources\Data.xlsx at org.apache.poi.ss.usermodel.WorkbookFactory.create(WorkbookFactory.java:302) at org.apache.poi.ss.usermodel.WorkbookFactory.create(WorkbookFactory.java:277) at org.apache.poi.ss.usermodel.WorkbookFactory.create(WorkbookFactory.java:255) at stepDefinition.ExternalFileReader.getWorkBook(ExternalFileReader.java:45) at stepDefinition.ExternalFileReader.getSheetByName(ExternalFileReader.java:35) at stepDefinition.ExternalFileReader.getData(ExternalFileReader.java:24) at actions.LeaveActions.excelSheetread(LeaveActions.java:51) at stepDefinition.StepDefinitionOfWebsite.user_creates_new_leave_type_using_sheetname_and_rownumber(StepDefinitionOfWebsite.java:257) at ?.user Creates new leave type using sheetname "sheet1" and rownumber 0(file:///C:/Team2/Team2/Venture_Vultures/src/test/resources/Feature/Leave.feature:9) * Not displayable characters are replaced by '?'.		

#	Step / Hook Details	Status	Duration
7	Then user sees the adding the leave page switching	SKIPPED	0.000 s
	AFTER - stepDefinition.HookClass.tearDown(io.cucumber.java.Scenario)	PASSED	0.403 s
	Adding the leave details to the category		
			

Login an account in user website

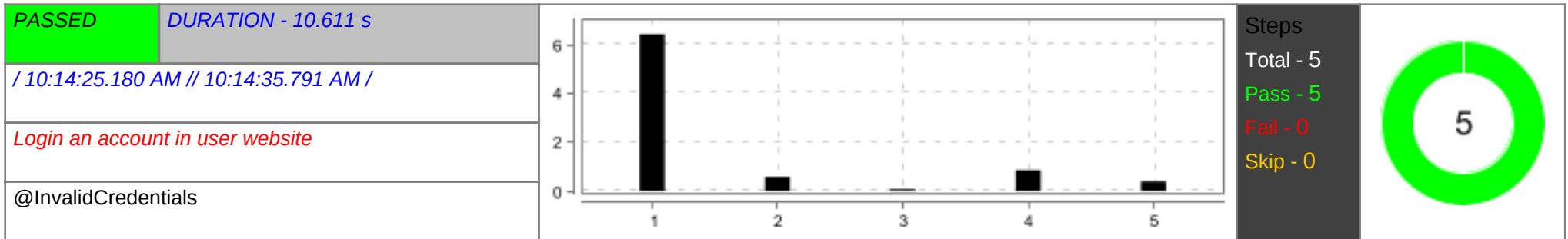
PASSED	DURATION - 40.945 s	Scenarios Total - 4 Pass - 4 Fail - 0 Skip - 0		Steps Total - 19 Pass - 19 Fail - 0 Skip - 0	
/ 10:14:15.141 AM // 10:14:56.086 AM /					

Login with valid credentials

PASSED	DURATION - 10.021 s		Steps Total - 4 Pass - 4 Fail - 0 Skip - 0	
/ 10:14:15.141 AM // 10:14:25.162 AM /				
Login an account in user website				
@ValidCredentials				

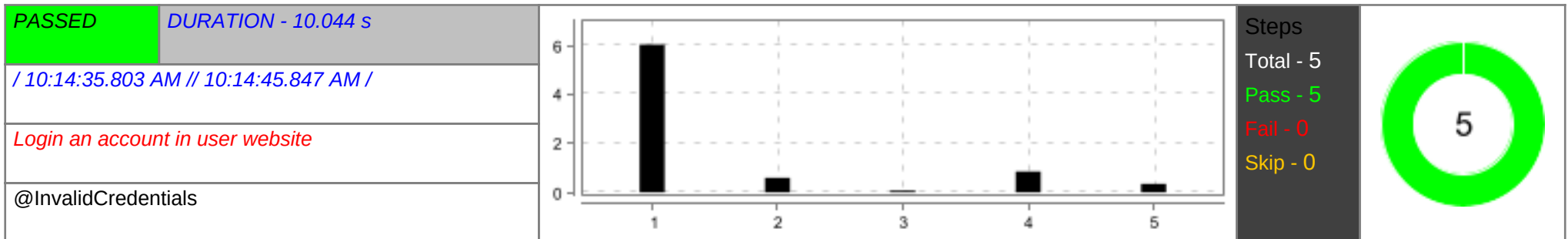
#	Step / Hook Details	Status	Duration
1	Given User is on the Website homepage	PASSED	5.756 s
2	When User enters the valid username and password	PASSED	0.663 s
3	And User clicks the login button	PASSED	1.295 s
4	Then User sees the login successful message	PASSED	0.389 s

Login with invalid credentials



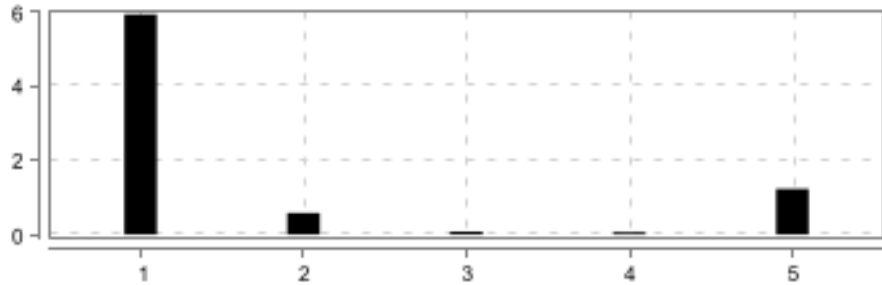

#	Step / Hook Details	Status	Duration
1	Given User is on the Website homepage	PASSED	6.424 s
2	When User enters the invalid username "Admin1"	PASSED	0.588 s
3	And User enters the invalid password "admin1"	PASSED	0.076 s
4	And User clicks the login button	PASSED	0.850 s
5	Then Login is unsuccessful with error messages	PASSED	0.397 s

Login with invalid credentials




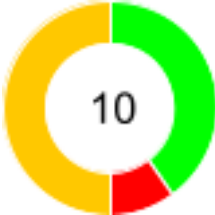
#	Step / Hook Details	Status	Duration
1	Given User is on the Website homepage	PASSED	6.030 s
2	When User enters the invalid username "admin123"	PASSED	0.595 s
3	And User enters the invalid password "admin"	PASSED	0.077 s
4	And User clicks the login button	PASSED	0.854 s
5	Then Login is unsuccessful with error messages	PASSED	0.354 s

Login with invalid credentials

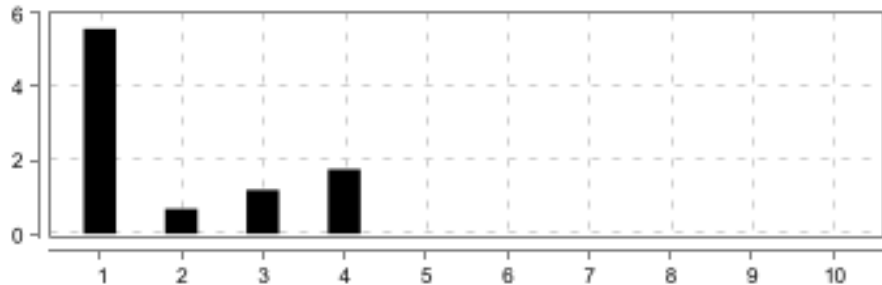

<div>PASSED</div>	<div>DURATION - 10.218 s</div>	<div></div>	<div>Steps</div> <div>Total - 5</div> <div>Pass - 5</div> <div>Fail - 0</div> <div>Skip - 0</div>	<div></div>
<div>/ 10:14:45.868 AM // 10:14:56.086 AM /</div>				
<div>Login an account in user website</div>				
<div>@InvalidCredentials</div>				

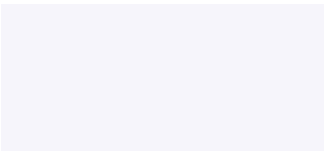
#	Step / Hook Details	Status	Duration
1	Given User is on the Website homepage	PASSED	5.938 s
2	When User enters the invalid username "Aaddm"	PASSED	0.583 s
3	And User enters the invalid password "min123"	PASSED	0.076 s
4	And User clicks the login button	PASSED	0.061 s
5	Then Login is unsuccessful with error messages	PASSED	1.234 s

Accessingmyinfodeatils


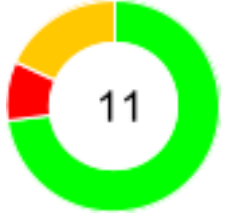
<div>FAILED</div> <div>DURATION - 11.215 s</div>		<div>Scenarios</div> <div>Total - 1</div> <div>Pass - 0</div> <div>Fail - 1</div> <div>Skip - 0</div>	<div></div>	<div>Steps</div> <div>Total - 10</div> <div>Pass - 4</div> <div>Fail - 1</div> <div>Skip - 5</div>	<div></div>
/ 10:14:56.093 AM // 10:15:07.308 AM /					

Editing the myinfo data

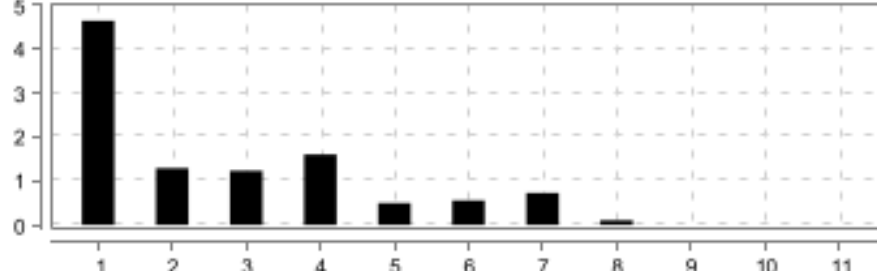
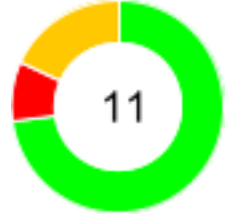
<div>FAILED</div> <div>DURATION - 11.214 s</div>		<div></div>	<div>Steps</div> <div>Total - 10</div> <div>Pass - 4</div> <div>Fail - 1</div> <div>Skip - 5</div>	<div></div>
/ 10:14:56.094 AM // 10:15:07.308 AM /				
Accessingmyinfodeatils				

#	Step / Hook Details	Status	Duration
1	Given User is on the Website homepage	PASSED	5.571 s
2	When User enters the valid username and password	PASSED	0.677 s
3	And User clicks the login button	PASSED	1.193 s
4	And user clicks the Myinfo category	PASSED	1.756 s
5	And user enters the firstname, lastname, and nickname using sheetname "sheet1" and rownumber 0 java.io.FileNotFoundException: C:\Team2\Praveen_pilot_project\Venture_Vultures\src\test\resources\Data.xlsx at org.apache.poi.ss.usermodel.WorkbookFactory.create(WorkbookFactory.java:302) at org.apache.poi.ss.usermodel.WorkbookFactory.create(WorkbookFactory.java:277) at org.apache.poi.ss.usermodel.WorkbookFactory.create(WorkbookFactory.java:255) at stepDefinition.ExternalFileReader.getWorkBook(ExternalFileReader.java:45) at stepDefinition.ExternalFileReader.getSheetByName(ExternalFileReader.java:35) at stepDefinition.ExternalFileReader.getData(ExternalFileReader.java:24) at actions.MyinfoActions.excelSheetread(MyinfoActions.java:117) at stepDefinition.StepDefinitionOfWebsite. user_enters_the_firstname_lastname_and_nickname_using_sheetname_and_rownumber(StepDefinitionOfWebsite.java:297) at ?.user enters the firstname, lastname, and nickname using sheetname "sheet1" and rownumber 0(file:///C:/Team2/Team2/Venture_Vultures/src/test/resources/Feature/Myinfo.feature:8) * Not displayable characters are replaced by '?'.	FAILED	0.001 s
6	And And User edit the myinfo details using sheetname "sheet1" and rownumber 0	SKIPPED	0.000 s
7	And user enters the select the value of Nationality, Marital Status,and dateofbrith using sheetname "sheet1" and rownumber 0	SKIPPED	0.000 s
8	And user clicks the save button	SKIPPED	0.001 s
9	And user selects the blood group	SKIPPED	0.000 s
10	Then user is able to see the edited details	SKIPPED	0.000 s
	AFTER - stepDefinition.HookClass.tearDown(io.cucumber.java.Scenario)	PASSED	0.425 s
	Editing the myinfo data		
			

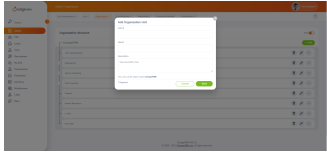
Trying to add new organization structure to orangeHRM

FAILED	DURATION - 14.280 s	Scenarios Total - 1 Pass - 0 Fail - 1 Skip - 0		Steps Total - 11 Pass - 8 Fail - 1 Skip - 2	
/ 10:15:07.326 AM // 10:15:21.606 AM /					



Adding new Organaization Structure

<div>FAILED</div> <div>DURATION - 14.280 s</div>		<div></div>	<div>Steps</div> <div>Total - 11</div> <div>Pass - 8</div> <div>Fail - 1</div> <div>Skip - 2</div>	<div></div>
<div>/ 10:15:07.326 AM // 10:15:21.606 AM /</div>				
<div>Trying to add new organization structure to orangeHRM</div>				

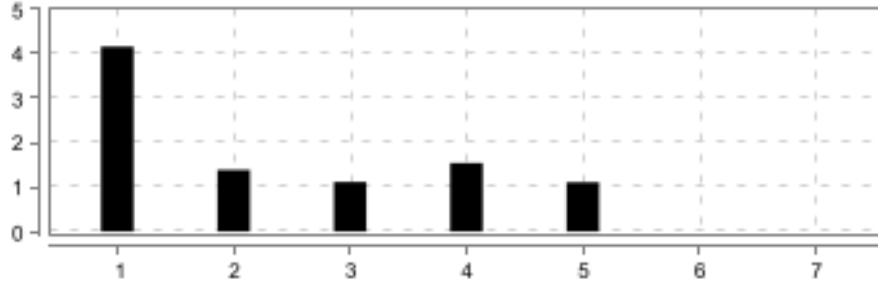

#	Step / Hook Details	Status	Duration
1	Given User is on the Website homepage	PASSED	4.646 s
2	When User enters the valid username and password	PASSED	1.293 s
3	And User clicks the login button	PASSED	1.234 s
4	And User clicks admin feature	PASSED	1.601 s
5	And user selects Organization category	PASSED	0.497 s
6	And User selects Structure in organaization category	PASSED	0.559 s
7	And User enables Edit function	PASSED	0.725 s
8	And User clicks Add button	PASSED	0.103 s
9	And User enters unit identification using sheetname "sheet1" and rownumber 0	FAILED	0.002 s
	java.io.FileNotFoundException: C:\Team2\Praveen_pilot_project\Venture_Vultures\src\test\resources\Data.xlsx at org.apache.poi.ss.usermodel.WorkbookFactory.create(WorkbookFactory.java:302) at org.apache.poi.ss.usermodel.WorkbookFactory.create(WorkbookFactory.java:277) at org.apache.poi.ss.usermodel.WorkbookFactory.create(WorkbookFactory.java:255) at stepDefinition.ExternalFileReader.getWorkBook(ExternalFileReader.java:45) at stepDefinition.ExternalFileReader.getSheetByName(ExternalFileReader.java:35) at stepDefinition.ExternalFileReader.getData(ExternalFileReader.java:24) at actions.OrganisationtActions.excelsheetread(OrganisationtActions.java:76) at stepDefinition.StepDefinitionOfWebsite.user_enters_unit_identification_using_sheetname_and_rownumber(StepDefinitionOfWebsite.		

#	Step / Hook Details	Status	Duration
	java:145) at ?.User enters unit identification using sheetname "sheet1" and rownumber 0(file:///C:/Team2/Team2/Venture_Vultures/src/test/resources/Feature/Organization.feature:12) * Not displayable characters are replaced by '?'.		
10	And user clicks save	SKIPPED	0.000 s
11	Then User should be able to see structure added sucessfully	SKIPPED	0.000 s
	AFTER - stepDefinition.HookClass.tearDown(io.cucumber.java.Scenario)	PASSED	1.007 s
	Adding new Organaization Structure		
			

Accessing the new user

FAILED	DURATION - 12.198 s	Scenarios		Steps	
/ 10:15:21.624 AM // 10:15:33.822 AM /		Total - 1		Total - 7	
		Pass - 0		Pass - 5	
		Fail - 1		Fail - 1	
		Skip - 0		Skip - 1	


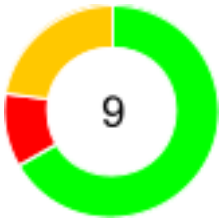
Adding new user in PIM

FAILED	DURATION - 12.198 s		Steps	
/ 10:15:21.624 AM // 10:15:33.822 AM /			Total - 7	
Accessing the new user			Pass - 5	
			Fail - 1	
			Skip - 1	

#	Step / Hook Details	Status	Duration
1	Given User is on the Website homepage	PASSED	4.155 s
2	When User enters the valid username and password	PASSED	1.384 s

#	Step / Hook Details	Status	Duration
3	And User clicks the login button	PASSED	1.115 s
4	And User select the pim feature	PASSED	1.540 s
5	And Select the add employee category	PASSED	1.110 s
6	And User fills the add employee details using sheetname "sheet1" and rownumber 0	FAILED	0.001 s
	<pre> java.io.FileNotFoundException: C:\Team2\Praveen_pilot_project\Venture_Vultures\src\test\resources\Data.xlsx at org.apache.poi.ss.usermodel.WorkbookFactory.create(WorkbookFactory.java:302) at org.apache.poi.ss.usermodel.WorkbookFactory.create(WorkbookFactory.java:277) at org.apache.poi.ss.usermodel.WorkbookFactory.create(WorkbookFactory.java:255) at stepDefinition.ExternalFileReader.getWorkBook(ExternalFileReader.java:45) at stepDefinition.ExternalFileReader.getSheetByName(ExternalFileReader.java:35) at stepDefinition.ExternalFileReader.getData(ExternalFileReader.java:24) at actions.PimActions.excelSheetread(PimActions.java:50) at stepDefinition.StepDefinitionOfWebsite. user_fills_the_add_employee_details_using_sheetname_and_rownumber(StepDefinitionOfWebsite.java:278) at ?.User fills the add employee details using sheetname "sheet1" and rownumber 0(file:///C:/Team2/Team2/Venture_Vultures/src/test/ resources/Feature/PIM.feature:9) * Not displayable characters are replaced by '?'. </pre>		
7	Then User is able to see the new employee added details	SKIPPED	0.000 s
	AFTER - stepDefinition.HookClass.tearDown(io.cucumber.java.Scenario)	PASSED	0.381 s
	Adding new user in PIM		

Login an account in user website

FAILED	DURATION - 12.986 s	Scenarios		Steps	
/ 10:15:33.837 AM // 10:15:46.823 AM /		Total - 1		Total - 9	
		Pass - 0		Pass - 6	
		Fail - 1		Fail - 1	
		Skip - 0		Skip - 2	



Adding new skill

FAILED	DURATION - 12.986 s		Steps Total - 9 Pass - 6 Fail - 1 Skip - 2	
/ 10:15:33.837 AM // 10:15:46.823 AM /				
Login an account in user website				

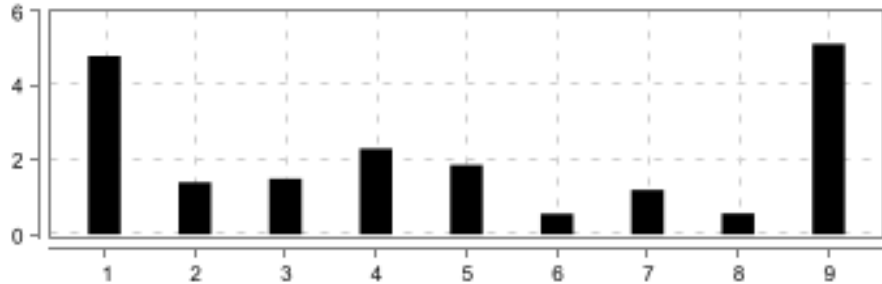

#	Step / Hook Details	Status	Duration
1	Given User is on the Website homepage	PASSED	5.074 s
2	When User enters the valid username and password	PASSED	0.657 s
3	And User clicks the login button	PASSED	1.215 s
4	And User clicks admin feature	PASSED	1.625 s
5	And user select the qualification category	PASSED	0.464 s
6	And user select the add skills category	PASSED	1.792 s
7	And user enter the details using sheetname "sheet1" and rownumber 0 java.io.FileNotFoundException: C:\Team2\Praveen_pilot_project\Venture_Vultures\src\test\resources\Data.xlsx at org.apache.poi.ss.usermodel.WorkbookFactory.create(WorkbookFactory.java:302) at org.apache.poi.ss.usermodel.WorkbookFactory.create(WorkbookFactory.java:277) at org.apache.poi.ss.usermodel.WorkbookFactory.create(WorkbookFactory.java:255) at stepDefinition.ExternalFileReader.getWorkBook(ExternalFileReader.java:45) at stepDefinition.ExternalFileReader.getSheetByName(ExternalFileReader.java:35) at stepDefinition.ExternalFileReader.getData(ExternalFileReader.java:24) at actions.SkillActions.excelSheetread(SkillActions.java:75) at stepDefinition.StepDefinitionOfWebsite.user_enter_the_details_using_sheetname_and_rownumber(StepDefinitionOfWebsite.java:211) at ?.user enter the details using sheetname "sheet1" and rownumber 0(file:///C:/Team2/Team2/Venture_Vultures/src/test/resources/Feature/Skill.feature:10) * Not displayable characters are replaced by '?'.	FAILED	0.002 s
8	And user click save button	SKIPPED	0.000 s
9	Then user is able to see the added skilled details	SKIPPED	0.000 s
	AFTER - stepDefinition.HookClass.tearDown(io.cucumber.java.Scenario)	PASSED	0.716 s
	Adding new skill		

#	Step / Hook Details	Status	Duration

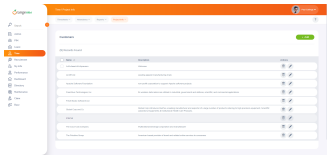
Login an account in user website

FAILED	DURATION - 23.103 s	Scenarios		Steps	
/ 10:15:46.829 AM // 10:16:09.932 AM /		Total - 1		Total - 9	
		Pass - 0		Pass - 8	
		Fail - 1		Fail - 1	
		Skip - 0		Skip - 0	



Adding new customer to project info

<div>FAILED</div> <div>DURATION - 23.103 s</div>		<div></div>	<div>Steps</div> <div>Total - 9</div> <div>Pass - 8</div> <div>Fail - 1</div> <div>Skip - 0</div>	<div></div>
<div>/ 10:15:46.829 AM // 10:16:09.932 AM /</div>				
<div>Login an account in user website</div>				

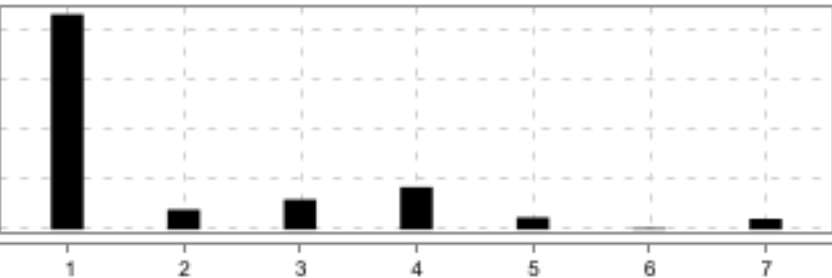

#	Step / Hook Details	Status	Duration
1	Given User is on the Website homepage	PASSED	4.793 s
2	When User enters the valid username and password	PASSED	1.400 s
3	And User clicks the login button	PASSED	1.498 s
4	When user selects the time feature	PASSED	2.309 s
5	When user selects the projectinfo category	PASSED	1.863 s
6	When user selects the customer option	PASSED	0.553 s
7	When user clicks the add button	PASSED	1.198 s
8	When user adds the addcustomer name, description, and clicks the save button	PASSED	0.566 s
9	Then user sees the added customer details	FAILED	5.116 s

#	Step / Hook Details	Status	Duration
	<pre>java.lang.AssertionError at org.junit.Assert.fail(Assert.java:87) at org.junit.Assert.assertTrue(Assert.java:42) at org.junit.Assert.assertTrue(Assert.java:53) at stepDefinition.StepDefinitionOfWebsite.user_sees_the_added_customer_details(StepDefinitionOfWebsite.java:109) at ?.user sees the added customer details(file:///C:/Team2/Team2/Venture_Vultures/src/test/resources/Feature/Time.feature:12) * Not displayable characters are replaced by '?'. </pre>		
	AFTER - stepDefinition.HookClass.tearDown(io.cucumber.java.Scenario)	PASSED	0.536 s
	Adding new customer to project info		
			

Login an account in user website

PASSED	DURATION - 17.331 s	Scenarios		Steps	
/ 10:16:09.937 AM // 10:16:27.268 AM /		Total - 1		Total - 7	
		Pass - 1		Pass - 7	
		Fail - 0		Fail - 0	
		Skip - 0		Skip - 0	

Checking User Status is Enabled or not

PASSED		DURATION - 17.331 s		 <table border="1"><thead><tr><th>Step</th><th>Count</th></tr></thead><tbody><tr><td>1</td><td>8</td></tr><tr><td>2</td><td>1</td></tr><tr><td>3</td><td>1</td></tr><tr><td>4</td><td>2</td></tr><tr><td>5</td><td>1</td></tr><tr><td>6</td><td>0</td></tr><tr><td>7</td><td>1</td></tr></tbody></table>	Step	Count	1	8	2	1	3	1	4	2	5	1	6	0	7	1	Steps		 <table border="1"><thead><tr><th>Category</th><th>Count</th></tr></thead><tbody><tr><td>Total</td><td>7</td></tr><tr><td>Pass</td><td>7</td></tr><tr><td>Fail</td><td>0</td></tr><tr><td>Skip</td><td>0</td></tr></tbody></table>	Category	Count	Total	7	Pass	7	Fail	0	Skip	0
Step	Count																																
1	8																																
2	1																																
3	1																																
4	2																																
5	1																																
6	0																																
7	1																																
Category	Count																																
Total	7																																
Pass	7																																
Fail	0																																
Skip	0																																
/ 10:16:09.937 AM // 10:16:27.268 AM /				Total - 7																													
Login an account in user website				Pass - 7																													
				Fail - 0																													
				Skip - 0																													

#	Step / Hook Details	Status	Duration
1	Given User is on the Website homepage	PASSED	8.715 s
2	When User enters the valid username and password	PASSED	0.799 s
3	And User clicks the login button	PASSED	1.209 s
4	And User clicks admin feature	PASSED	1.718 s
5	And User the enters the username to Search	PASSED	0.488 s
6	And User the Clciks the savebutton	PASSED	0.055 s
7	Then User is Checking the Status of user is Enabled or not	PASSED	0.438 s