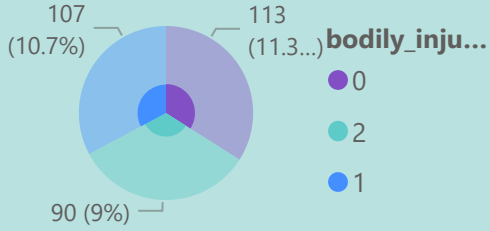


VISUALIZATION OF INSURANCE ANALYSIS

Count of policy_state by
bodily_injuries



159
bodily_injuries

IN
policy_state

128
bodily_injuries

IN
policy_state

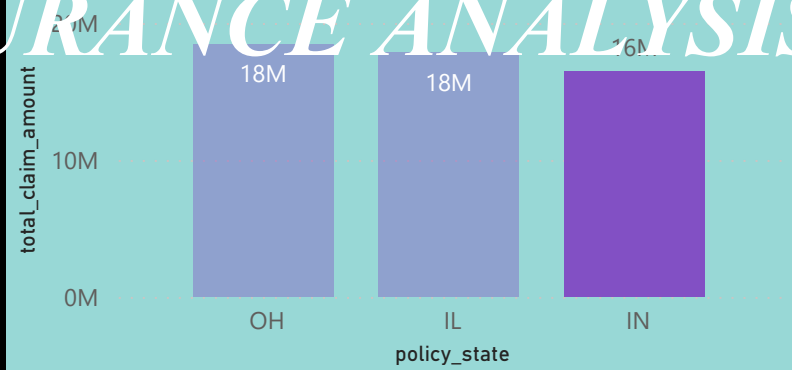
FEMALE
insured_sex

292
number_of_veh...

MALE
insured_sex

267
number_of_veh...

total_claim_amount by policy_state



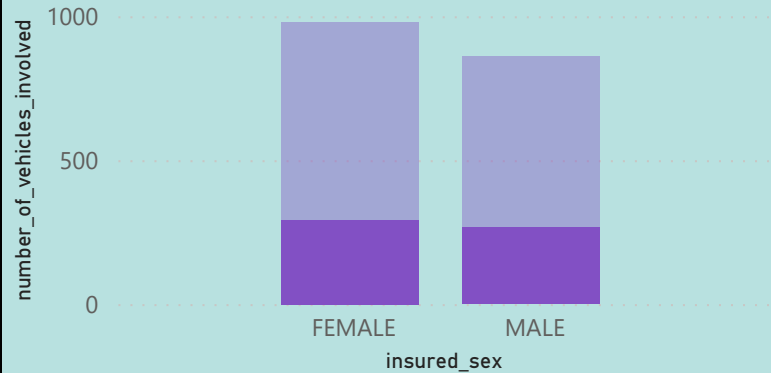
53.01K

Average of total_claim...

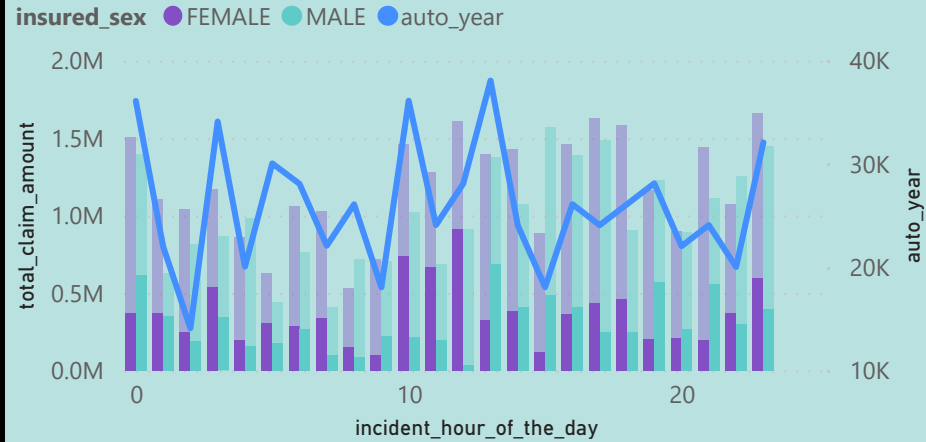
7.29K

Average of property_clai...

number_of_vehicles_involved by insured_sex



total_claim_amount and auto_year by
incident_hour_of_the_day and insured_sex



auto_year	incident_date	incident_state	insured_sex	total_cla
8012	2/17/2015 0:00	NY	MALE	
8008	2/6/2015 0:00	NY	FEMALE	
6033	2/14/2015 0:00	SC	MALE	
6032	1/12/2015 0:00	SC	FEMALE	
6027	1/18/2015 0:00	SC	MALE	
6020	1/30/2015 0:00	SC	FEMALE	
6019	2/6/2015 0:00	WV	FEMALE	
6017	1/10/2015 0:00	NY	MALE	
6003	1/21/2015 0:00	VA	MALE	
4028	2/18/2015 0:00	NC	FEMALE	
4028	2/22/2015 0:00	VA	FEMALE	

621771

capital-gains by policy_state

