

SALES DASHBOARD

COUNTRY

- ☐ (Blank)
- ☐ Australia
- ☐ Canada
- ☐ France
- ☐ Germany
- ☐ United Kingdom
- ☐ United States

Unit Price

2.93M

Total Sales

4.69M

Total Product sale

3.91M

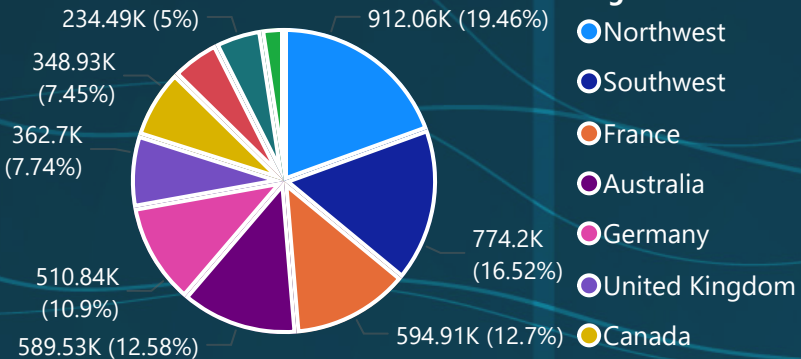
Total order Quantity

15K

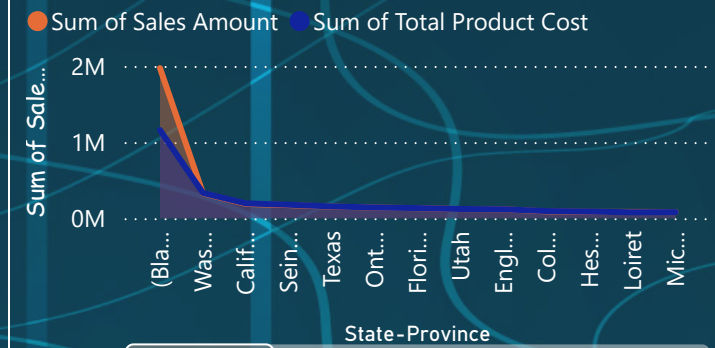
Customer count

18K

Sum of Sales Amount by Region



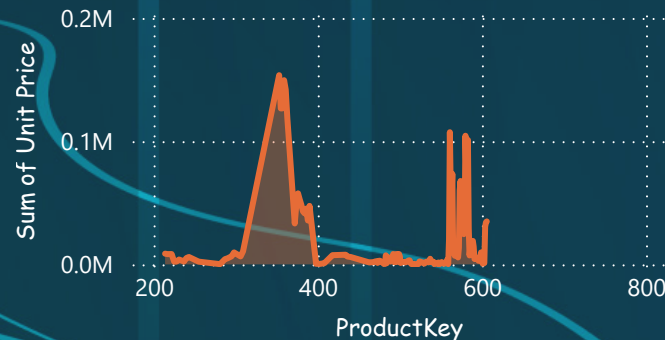
Sum of Sales Amount and Sum of Total Product Cost by State-Province



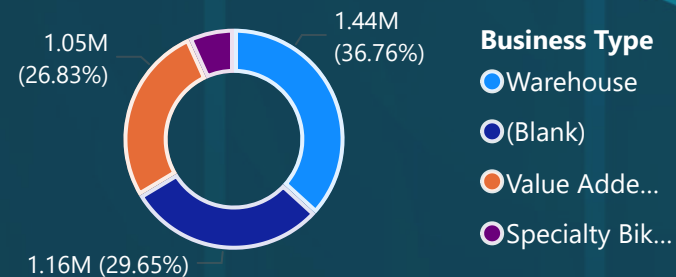
CATEGORY

- Accessories**
1,08,293.74
Sum of Sales Amount
- Bikes**
40,32,138.80
Sum of Sales Amount
- Clothing**
1,14,347.23
Sum of Sales Amount
- Components**
4,31,067.36
Sum of Sales Amount

Sum of Unit Price by ProductKey



Sum of Total Product Cost by Business Type



YEAR

- ☐ 2018
- ☐ 2019
- ☒ 2020

MONTH

- ☐ 1
- ☐ 2
- ☐ 3
- ☐ 4
- ☒ 5
- ☐ 6

BY :
PRAVEEN.T