

Food and Beverage Sales Analysis Dashboard

Drink

Food

Distr...

Online

Retail

Qtr 1

Qtr 2

Qtr 3

Qtr 4



Total Revenue

16.37M



ATP

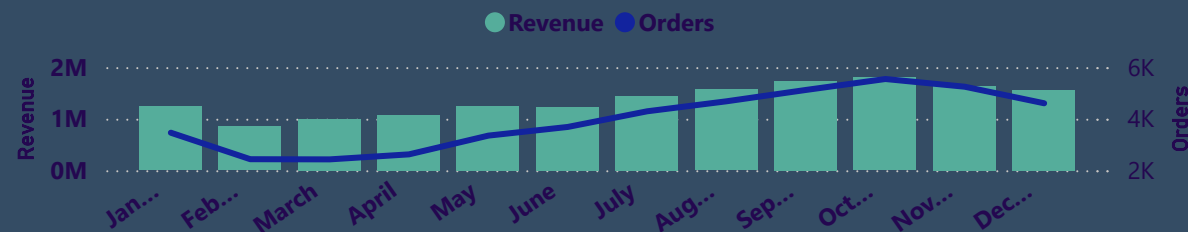
345.19



Total Orders

47K

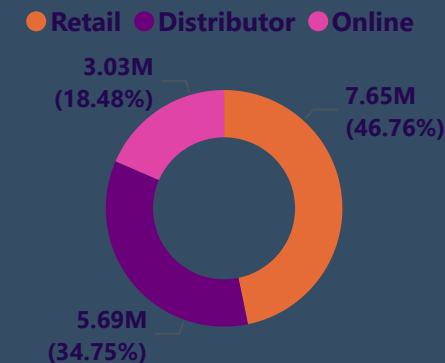
Revenue and Orders by Month



Revenue and Orders by Quarter



Revenue by Channel



Revenue by ProductCategory

Food



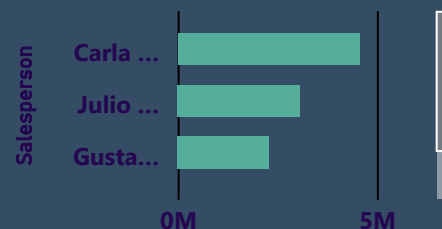
Revenue by ProductCategory

Food



Salesperson	Orders	ATP	Revenue
Carla Ferreira	8991	507.63	45,64,143.19
Estevan Souza	1371	247.97	3,39,966.95
Felipe Goncalves	5985	268.77	16,08,587.35
Gustavo Barros	2422	268.47	6,50,235.86
Gustavo Gomes	6228	366.73	22,84,016.12
Isabella Sousa	1772	491.14	8,70,301.84
Julia Silva	2916	221.01	6,44,478.44
Julio Lima	9369	326.99	30,63,607.09
Leonardo Cardoso	5684	276.07	15,69,183.02
Mateus Costa	2676	288.60	7,72,291.69
Total	47414	345.19	1,63,66,811.55

Revenue by Salesperson



Orders by Salesperson



Revenue by ProductGroup

