

# ELECTRIC VEHICLES DATA ANALYSIS using Tableau

EV Type

All

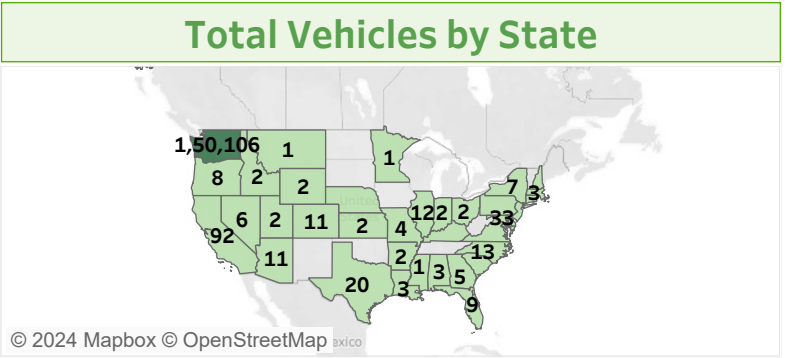
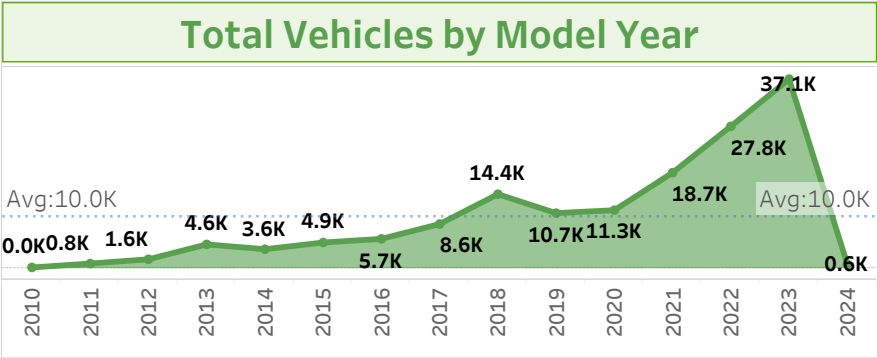
State

All

Model

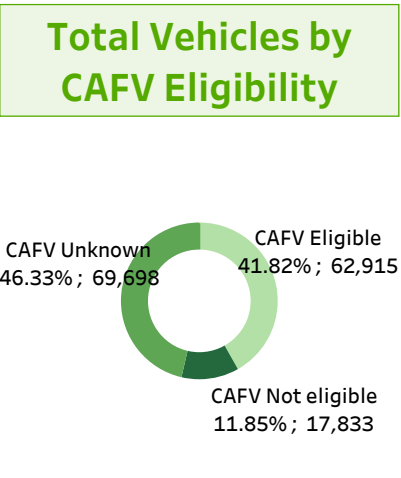
All

Total Vehicles	Avg Electric Range	Total BEV Vehicles	Total PHEV Vehicles
1,50,446	67.86 Miles	1,16,771	33,675
		% of Total: 77.62%	% of Total: 22.38%



Top 10 Vehicles by Make

TESLA	68,964; 52.71%
NISSAN	13,497; 10.32%
CHEVROLET	12,025; 9.19%
FORD	7,601; 5.81%
BMW	6,439; 4.92%
KIA	6,198; 4.74%
TOYOTA	5,220; 3.99%
VOLKSWAGEN	4,074; 3.11%
VOLVO	3,536; 2.70%
JEEP	3,292; 2.52%



Total Vehicles by Model

Model	Make	EV Ty..	Total ..	% of T..
MODEL Y	TESLA	BEV	28,502	18.95%
MODEL 3	TESLA	BEV	27,709	18.42%
LEAF	NISSAN	BEV	13,187	8.77%
MODEL S	TESLA	BEV	7,611	5.06%
BOLT EV	CHEVROLET	BEV	5,733	3.81%
MODEL X	TESLA	BEV	5,114	3.40%
VOLT	CHEVROLET	PHEV	4,890	3.25%
ID.4	VOLKSWAGEN	BEV	2,999	1.99%
NIRO	KIA	BEV	1,854	1.23%
		PHEV	1,022	0.68%
PACIFICA	CHRYSLER	PHEV	2,642	1.76%
WRANGLER	JEEP	PHEV	2,629	1.75%