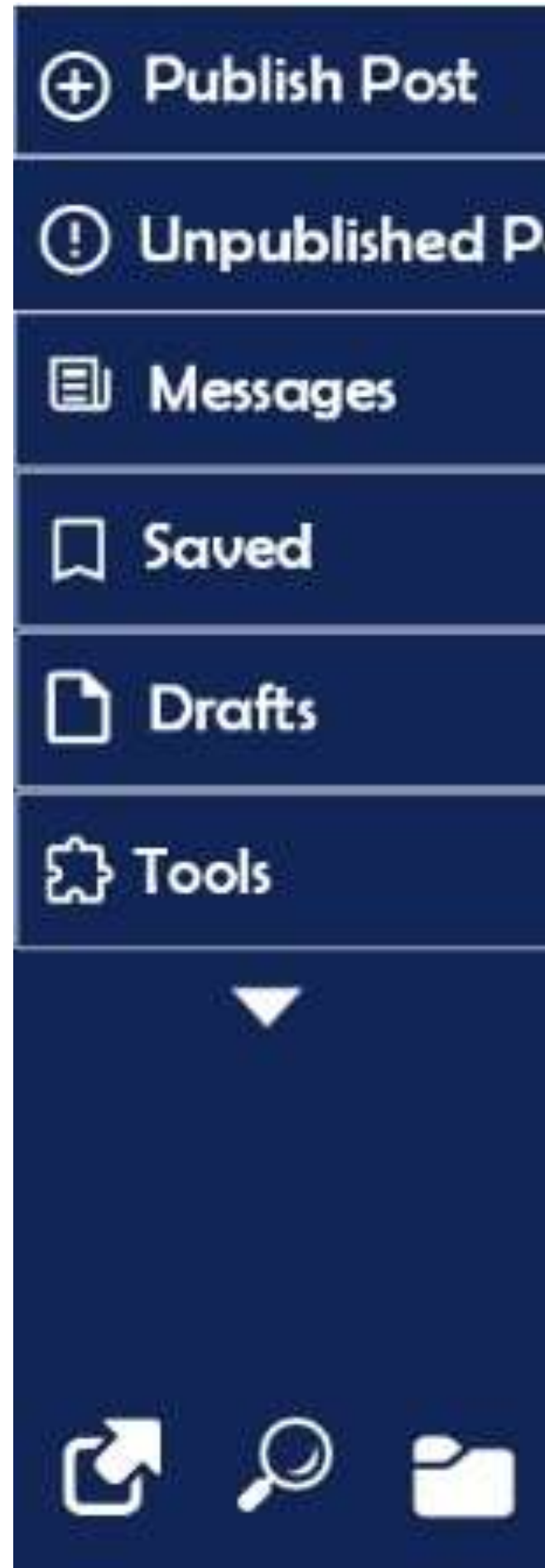


Social Media Post Scheduler

Reveling features

- Publish post on a click
- Have a look at un published post
- Direct reply to incoming messages
- Draft containing scheduled post
- Tools for activities
- and many more



Export your post




–




Search your post



Download your post



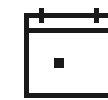
More info on your post



The Calendar

**Desktop mode of social
media post scheduler
have month view**

 Today

 Day

 Week

 Month

 Year

* The modes can be changed by clicking on various modes

MON	TUE	WED	THU	FRI
2 ✓ 30	31	1 ✓ 1	2	1 ✓ 2
6	7	4 ✓ 8	9	
13	2 ✓ 14	3 ✓ 15	16	
5 ↻ 20			2 ↻ 23	
27	1 ↻ 28			2 ↻ 1
		29	30	2 3




A brief details can be viewed on moving cursor to the published no. of post

Post Features



- Your Account info
- Respective social media icon
- Your posted picture
- Likes, Comments & Shares
- Your emojis, tags, location and visibility

Frame size (w-390, h-844)
iPhone 13/13pro



The iPhone have the same
features as of desktop mode

DIFFERENCE LISTED

* In iPhone mode the
default theme is week
view. Which can be
changed on clicking
calender icon

All the navigation features are turned to icon modes

The elaboration can be seen by clicking on the toggle button

The bottom down feature is aligned vertically



Additional Features



- Account creating and Linking
- Account switching of platform
- Setting for personalized view

Publishing post

- Scheduling Post
- Promoted Post
- Unpublished Post

Analysis

- Likes, Comments, Shares, Tags
Story & Followers

Wrapping up the details

- Statistics
- Overview
- Post Analysis
- Reminders
- Additional Features





THANK YOU

Hope you find something different
and creative in my assignment