

HR Analytics Dashboard - Praveen Pathak Ltd.

Count of Employee

1470

Attrition

237

Attrition Rate

16.1%

Avg Age

37

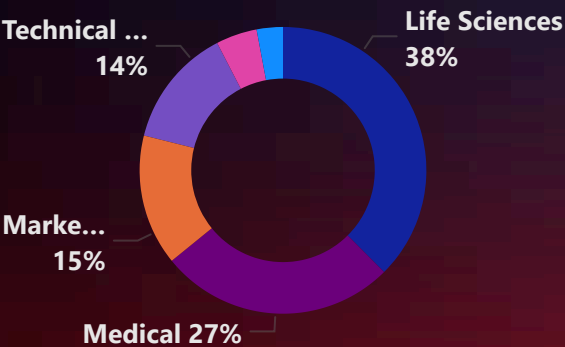
Avg Salary

6.5K

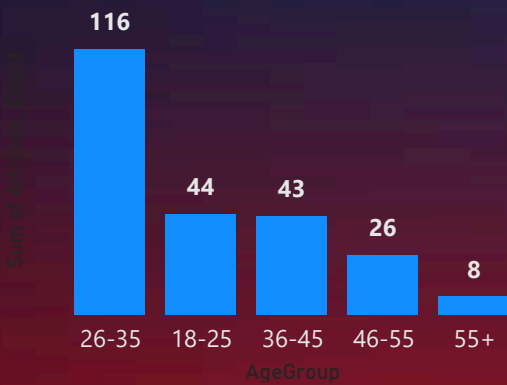
Avg Year

7.0

Attrition by Education on Field



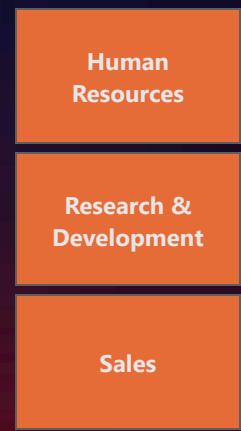
Attrition by Age



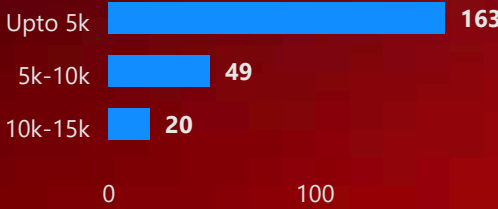
JobRole

| | 1 | 2 | 3 | 4 |
|---------------------------|----|----|----|----|
| Healthcare Representative | 2 | 2 | 1 | 4 |
| Human Resources | 5 | 2 | 3 | 2 |
| Laboratory Technician | 20 | 8 | 21 | 13 |
| Manager | 1 | 2 | 1 | 1 |
| Manufacturing Director | 2 | 2 | 4 | 2 |
| Research Director | 0 | 1 | 1 | 0 |
| Research Scientist | 13 | 10 | 15 | 9 |
| Sales Executive | 16 | 9 | 18 | 14 |
| Sales Representative | 7 | 10 | 9 | 7 |
| Total | 66 | 46 | 73 | 52 |

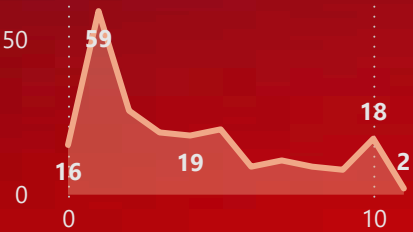
Department



Attrition Rates by Salary Group



Employee Attrition by Tenure



Attrition by Job Position



Gendor wise Attrition

