



# ynta Analysis Dashboard

2021

2022

2023

Brand Name

All

Category

All

Sub-category

All

Product Name

All

Size

All

Total Orders

3500

Total Sales

1.88M

Avg Discount

35.51

Avg Rating

4.00

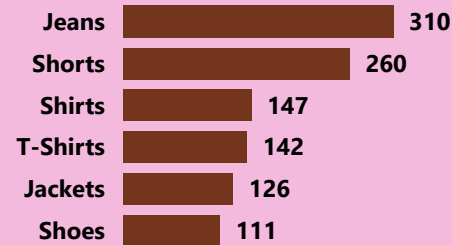
Total Product

40

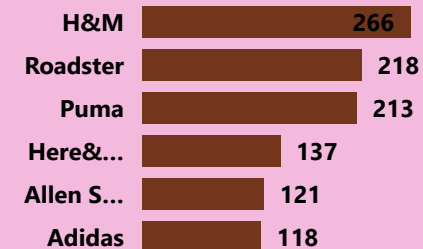


Brand Name	Total Orders	Avg Sale
H&M		
Bodysuits	6	924.1
Heels	9	501.2
Jackets	34	445.2
Jeans	60	536.5
Jumpsuits	10	371.6

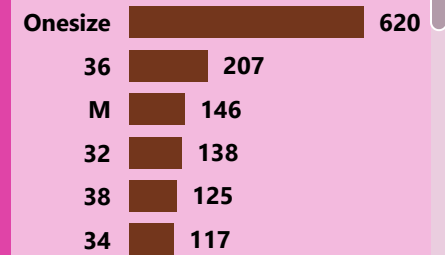
Product Distribution



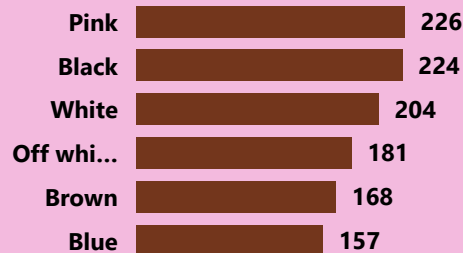
Brand Wise Distribution



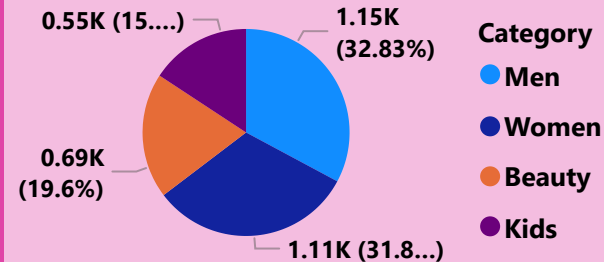
Size Distribution



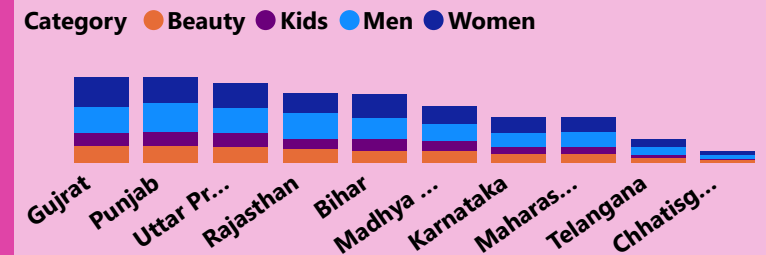
Color Distribution



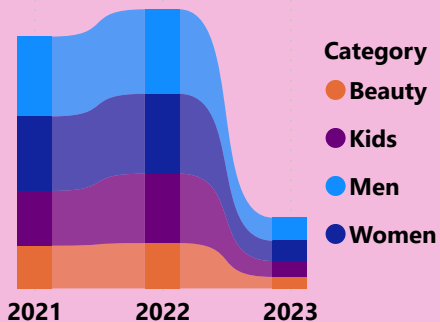
Total Order by Category



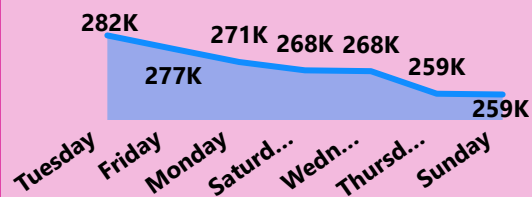
Order by State and Category



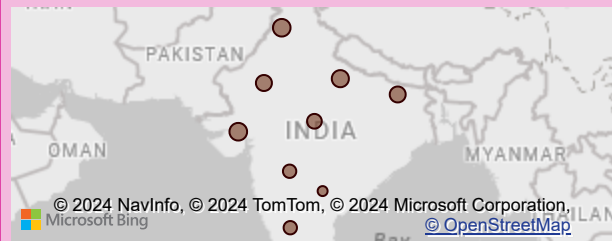
Sales by Year



Sales by Weekday



Total Orders by State



Sales and Discount trend by Month

