

Credit Card Transaction Report

Total Tnx Amt

46M

Total Intrest
Earned

7.98M

Total Revenue

56.5M

Tnx Count

667K

week_start_date

All

Q4

Q3

Q2

Q1

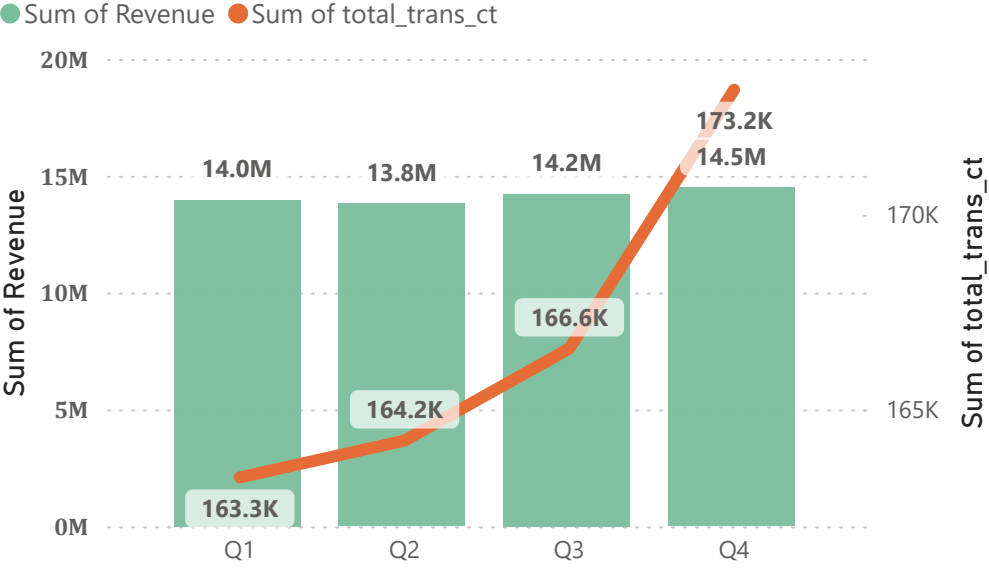
Gold

Blue

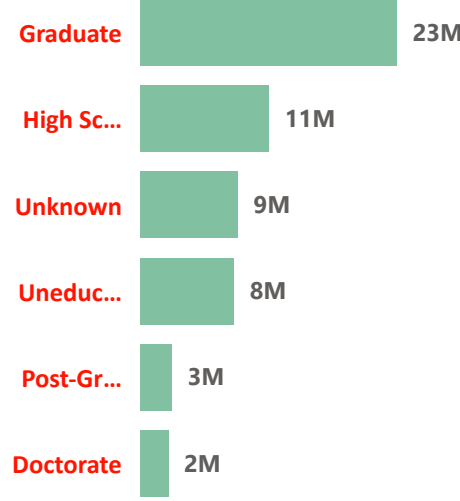
Silver

Platinum

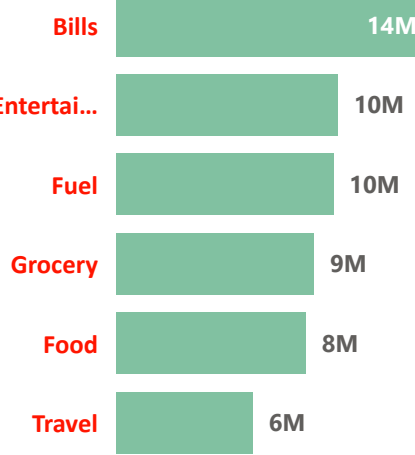
QTR Revenue and total trans count



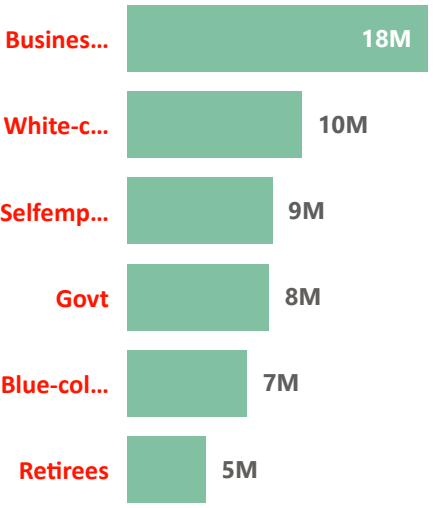
Revenue by EducationType



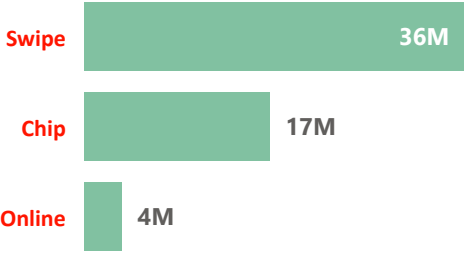
Revenue by Expenditure
Type



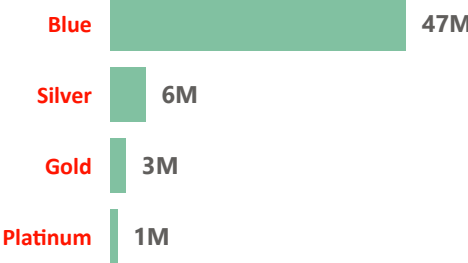
Revenue by Cust Job Type



Revenue by Mode of Tnx



Revenue by Card Type



card_category	Sum of Revenue	Sum of total_trans_amt	Sum of interest_earned
Blue	4,71,88,611.62	37840749	66,14,172.62
Gold	25,33,682.16	2091362	3,84,755.16
Platinum	11,35,608.05	953314	1,61,629.05
Silver	56,59,108.98	4647596	8,21,922.98
Total	5,65,17,010.81	45533021	79,82,479.81