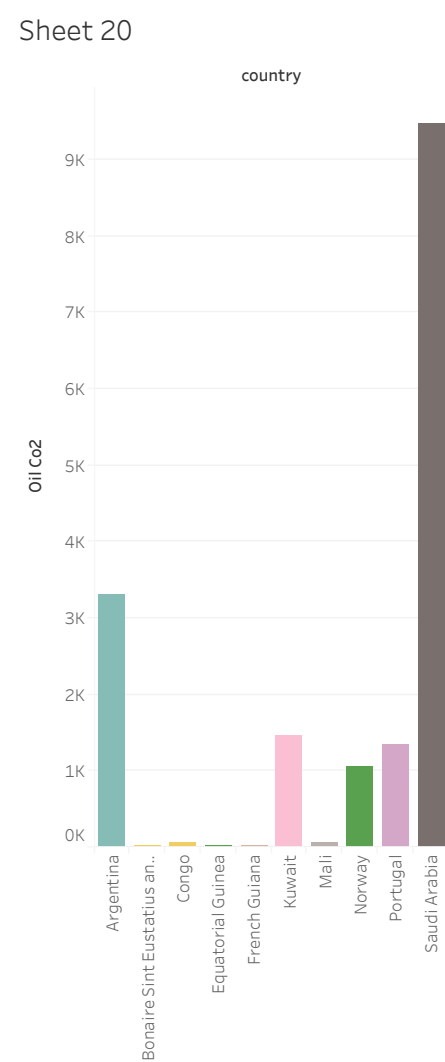


Story 2

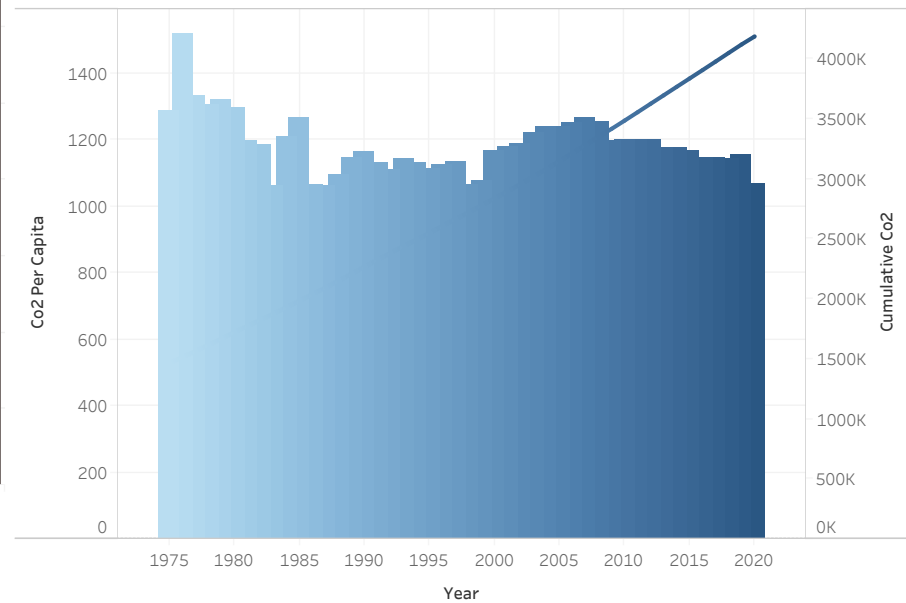
line chart in a global co2 emission analysis	column chart	dashboard1	surface chart	dashboard2	dashboard3	dashboard4
---	--------------	------------	---------------	------------	------------	------------

Sheet 20



- country
- Argentina
 - Bonaire Sint Eustatius and Saba
 - Congo
 - Equatorial Guinea
 - French Guiana
 - Kuwait
 - Mali
 - Norway
 - Portugal
 - Saudi Arabia

Sheet 24



Story 2

line chart in a global
co2 emission analysis

column chart

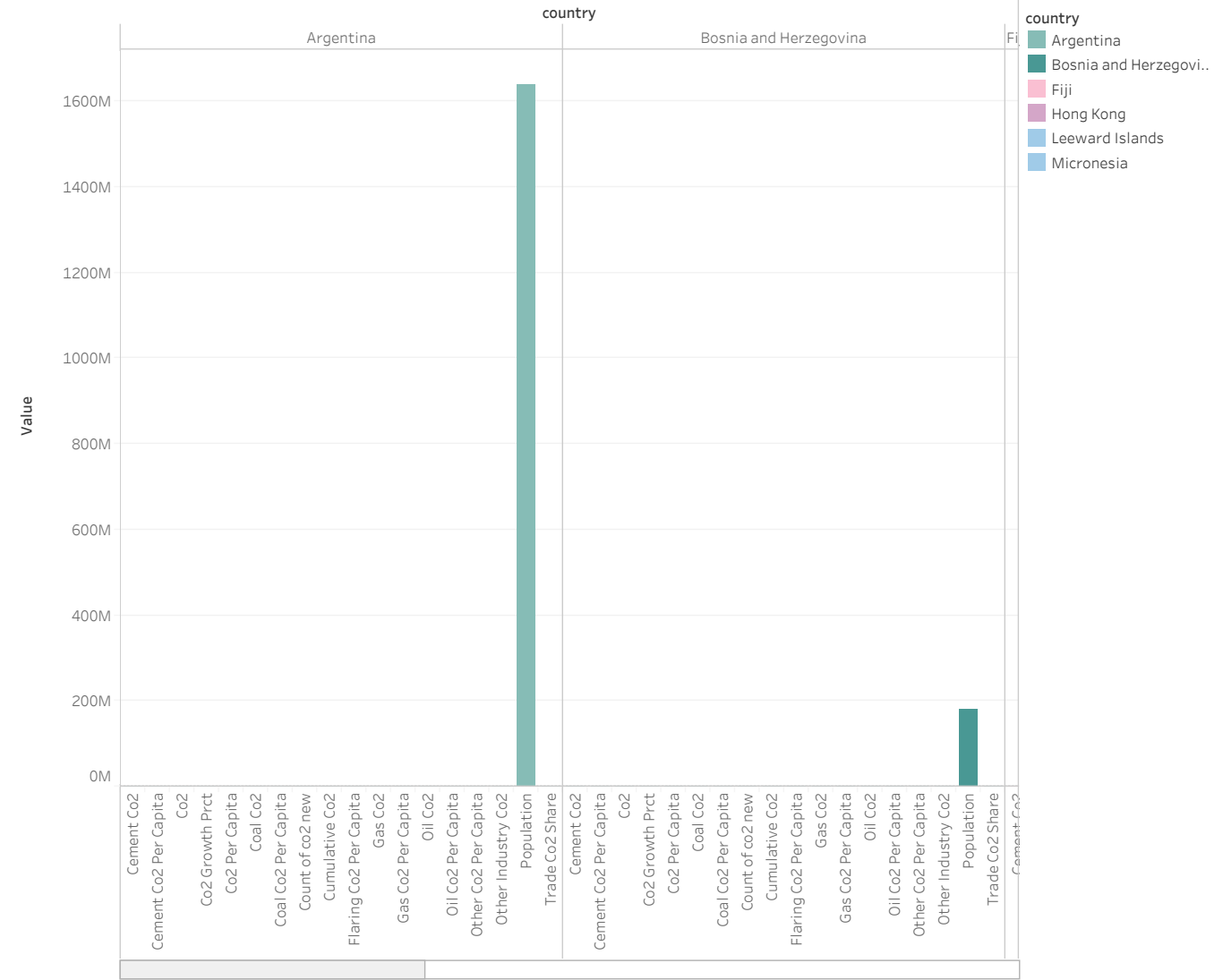
dashboard1

surface chart

dashboard2

dashboard3

dashboard4



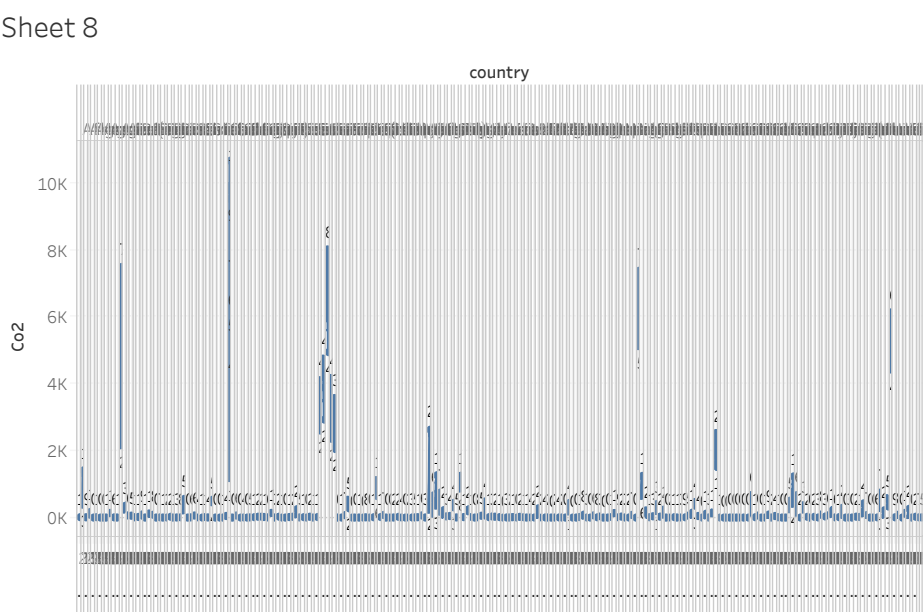
Story 2

line chart in a global co2 emission analysis	column chart	dashboard1	surface chart	dashboard2	dashboard3	dashboard4
---	--------------	------------	---------------	------------	------------	------------

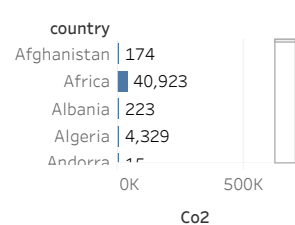
Sheet 5




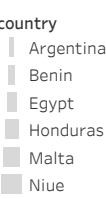
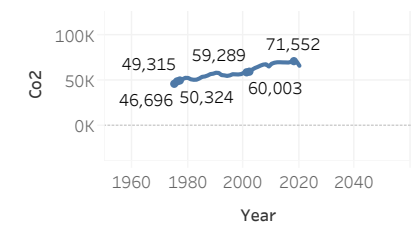
Sheet 22



Sheet 6



Sheet 7



Story 2

line chart in a global co2 emission analysis

column chart

dashboard1

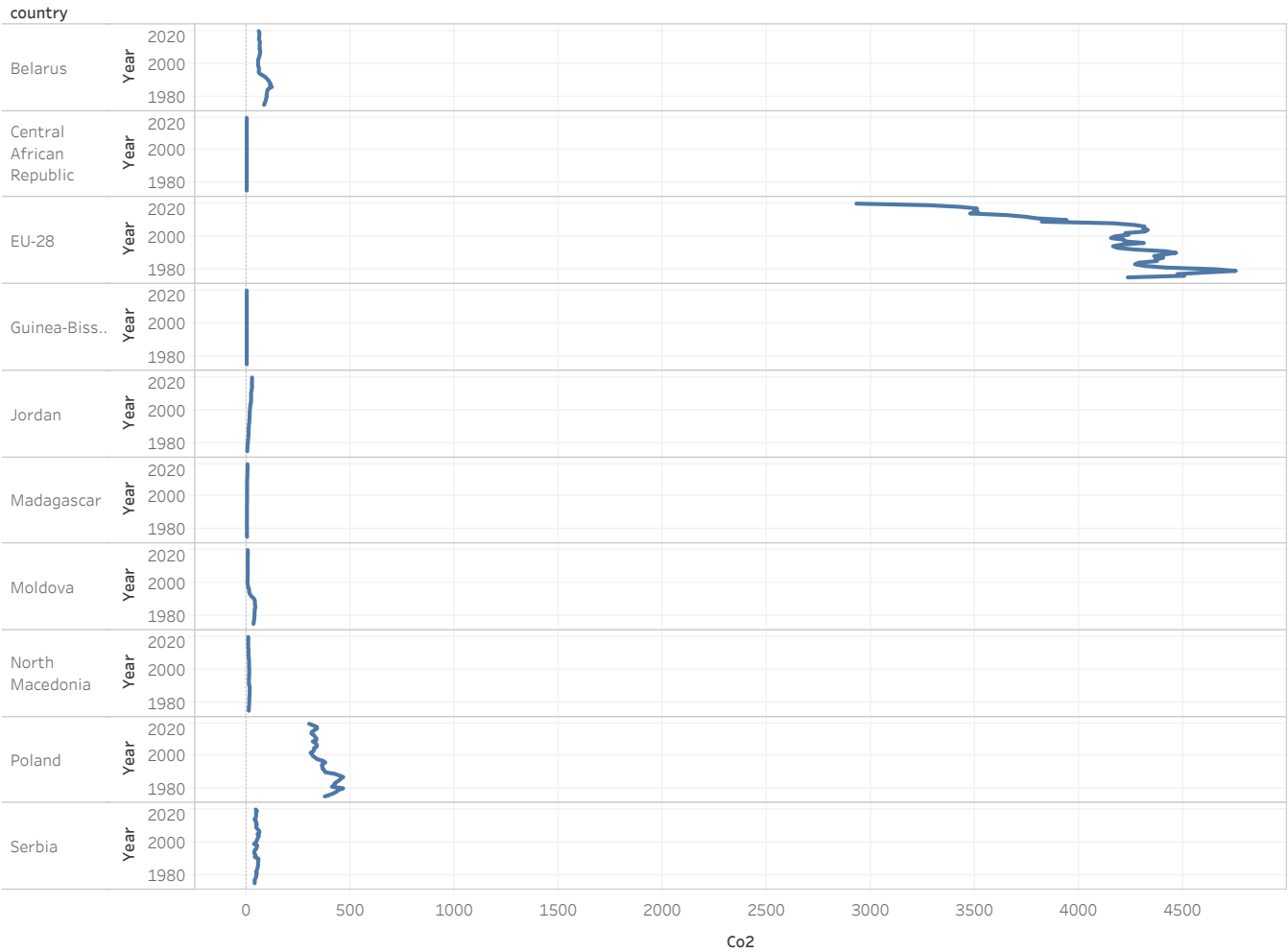
surface chart

dashboard2

dashboard3

dashboard4

Sheet 25



Story 2

column chart

dashboard1

surface chart

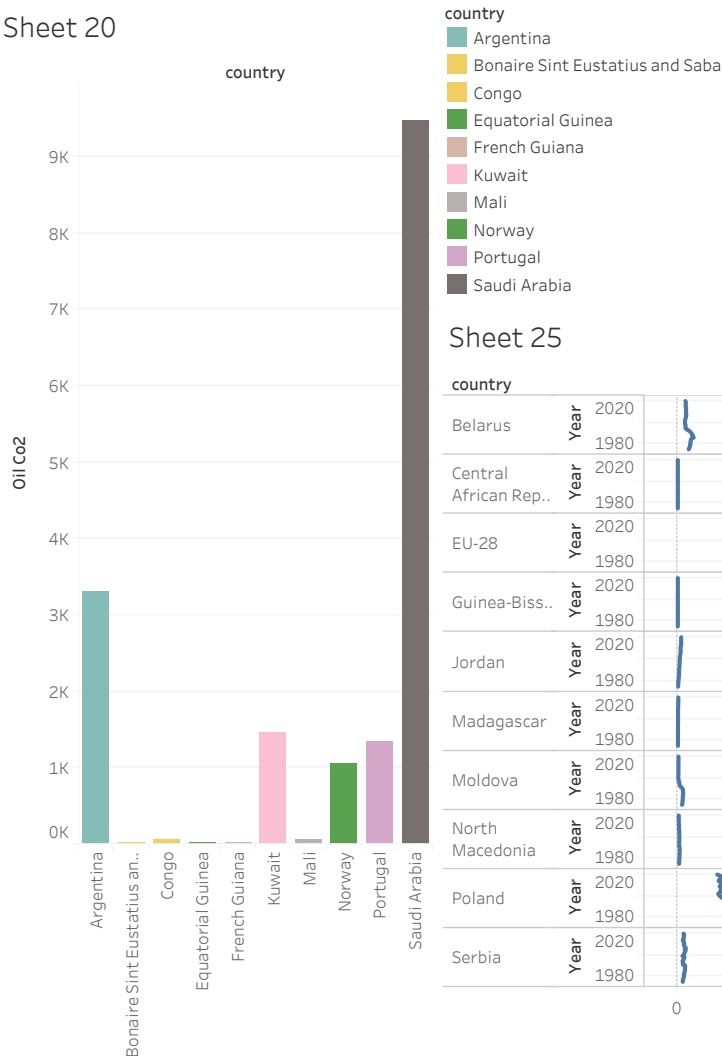
dashboard2

dashboard3

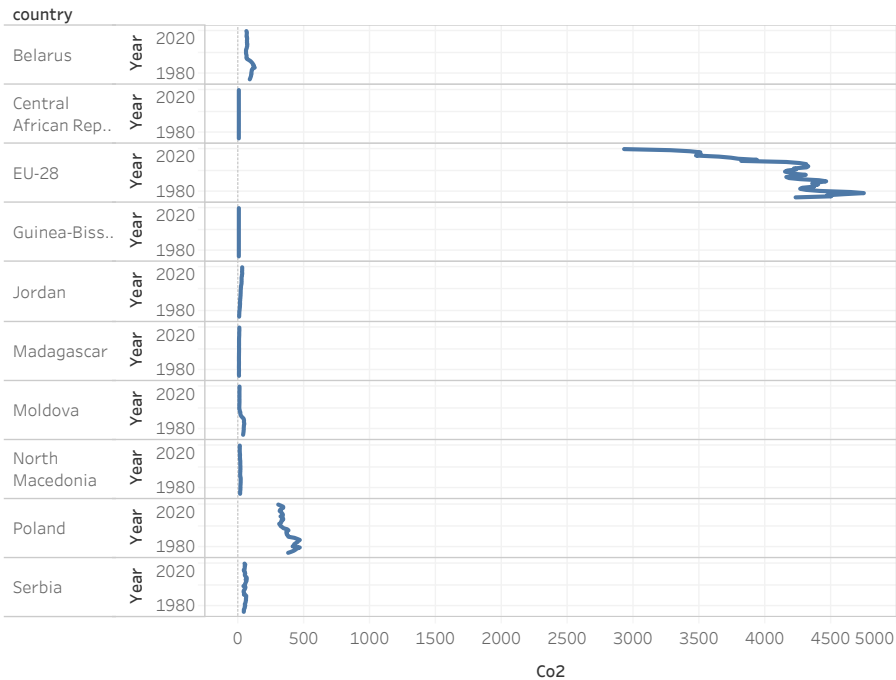
dashboard4

area chart

Sheet 20



Sheet 25



Story 2

dashboard1

surface chart

dashboard2

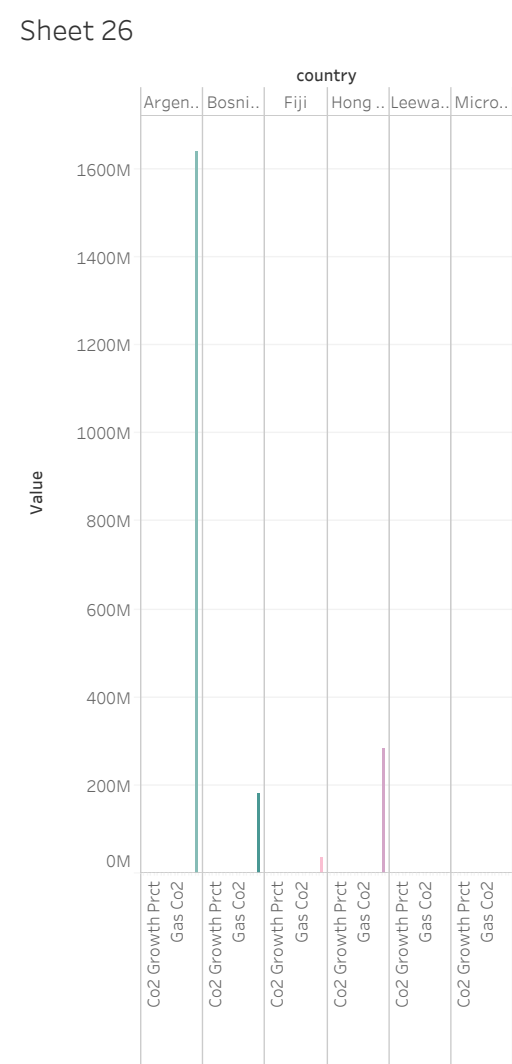
dashboard3

dashboard4

area chart

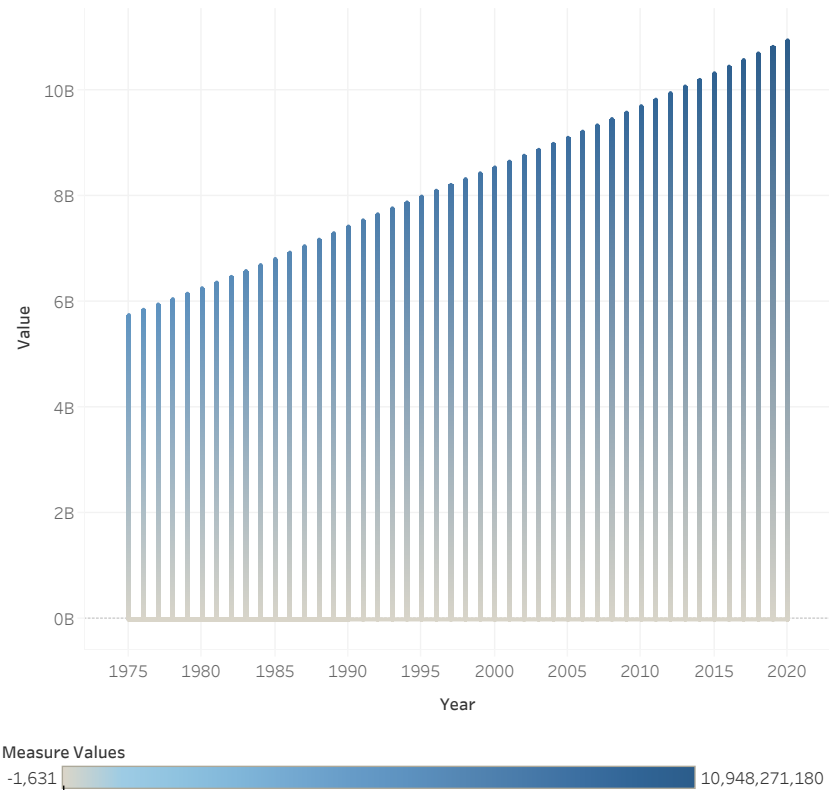
stock chart

Sheet 26



- country
- Argentina
 - Bosnia and Herzegovina
 - Fiji
 - Hong Kong
 - Leeward Islands
 - Micronesia

Sheet 23



Story 2

surface chart	dashboard2	dashboard3	dashboard4	area chart	stock chart	surface chart
---------------	------------	------------	------------	------------	-------------	---------------

Sheet 12

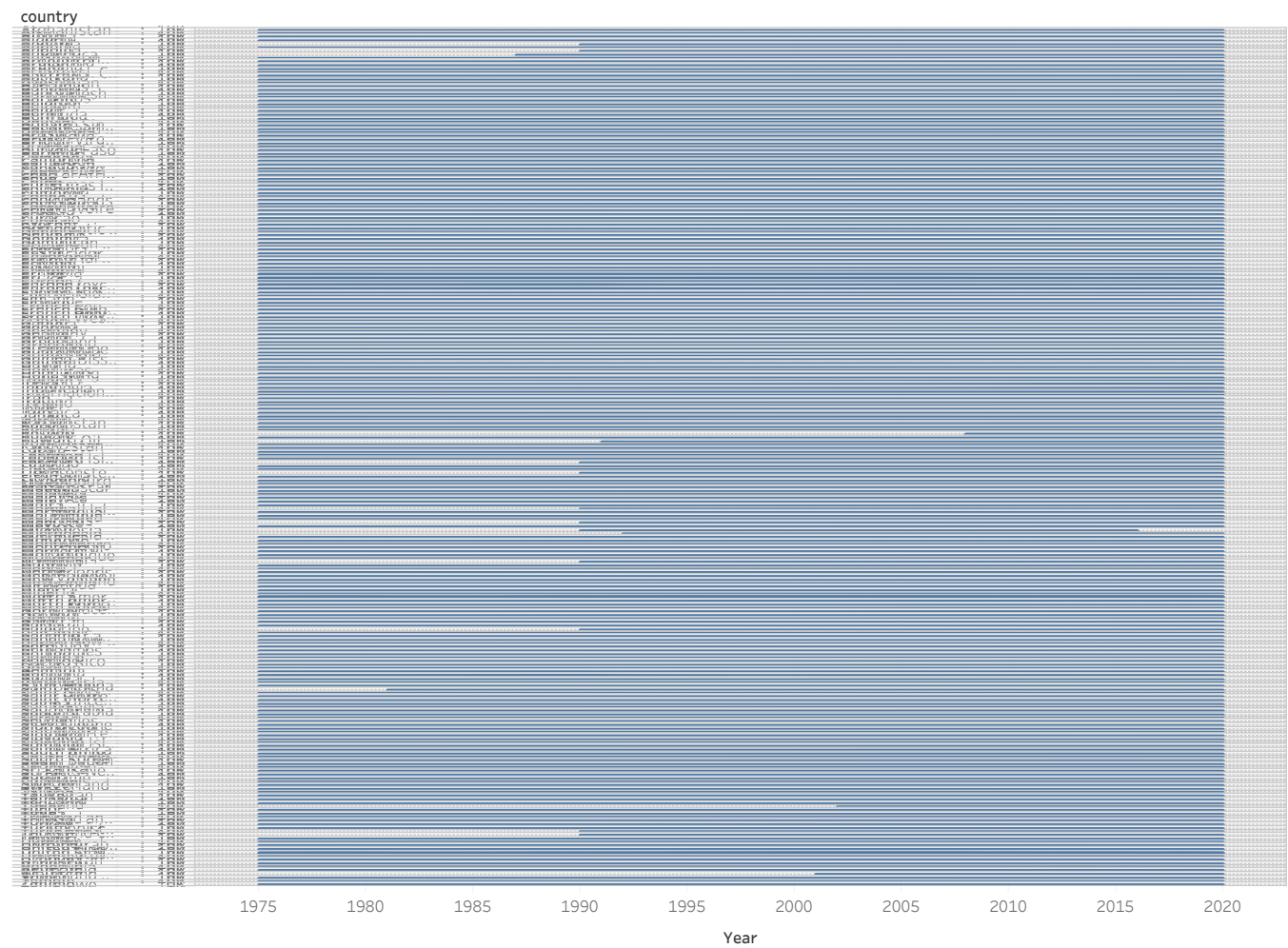


country					
Andorra	Maldives	Tuvalu	Yemen	Uruguay	Algeria
Anguilla	Malta	Vanuatu	Namibia	Jamaica	Europe (
Antarctica	Marshall Islands	Wallis and Futu..	Kenya	Kazakhstan	Turkmei
Antigua and Ba..	Martinique	Somalia	Ghana	Syria	Belarus
Aruba	Mauritania	Cape Verde	Zimbabwe	Cuba	North M
Belize	Mauritius	Burundi	Nicaragua	United Kingdom	Slovakia
Bermuda	Mayotte	Chad	Netherlands	South Africa	Europe (
Bonaire Sint Eu..	Micronesia	Niger	Macao	Ecuador	France
British Virgin Is..	Micronesia (cou..	Afghanistan	Paraguay	Hong Kong	Thailand
Brunei	Montenegro	Madagascar	Pakistan	Bahamas	Iceland
Central African ..	Montserrat	Botswana	Laos	Kyrgyzstan	Iran
Christmas Island	Nauru	Mali	Serbia	Costa Rica	North K
Comoros	Niue	Burkina Faso	Africa	Morocco	New Cal
Cook Islands	Palau	Rwanda	India	Iraq	Australi
Cote d'Ivoire	Palestine	Bangladesh	Mongolia	Finland	Croatia
Curacao	Panama Canal Z..	Uganda	Tajikistan	Dominican Rep..	Russia
Dominica	Papua New Gui..	Democratic Rep..	Chile	Czechia	Poland
Equatorial Guin..	Puerto Rico	Malawi	Suriname	Uzbekistan	Trinidac
Eswatini	Reunion	Myanmar	Guatemala	Panama	Europe
Faeroe Islands	Ryukyu Islands	Eritrea	Fiji	Ukraine	Norway
French Equatori..	Saint Helena	Ethiopia	Bosnia and Her..	Latvia	German
French Guiana	Saint Kitts and ..	Haiti	Philippines	North America (..	Romania
French Polynesia	Saint Lucia	Sudan	Honduras	Oceania	EU-28
French West Af..	Saint Pierre and..	Mozambique	Bolivia	Venezuela	Bulgaria
Gambia	Saint Vincent a..	Djibouti	El Salvador	Albania	Canada
Greenland	Samoa	Tanzania	Indonesia	Hungary	Denmar
Grenada	Sao Tome and P..	Liberia	Senegal	Asia (excl. Chin..	EU-27
Guadeloupe	Seychelles	Benin	Gabon	North America	Jordan
Guinea	Sierra Leone	Congo	Azerbaijan	Bhutan	Lithuani
Guinea-Bissau	Singapore	Nepal	Georgia	United States	Malaysi
International tr..	Sint Maarten (D..	Nigeria	Peru	New Zealand	Tunisia
Kiribati	Solomon Islands	Cameroon	Armenia	Vietnam	Slovenia
Kosovo	South Sudan	Guyana	Togo	Mexico	China
Kuwaiti Oil Fires	St. Kitts-Nevis-..	Cambodia	South America	Moldova	Austria
Leeward Islands	Timor	Zambia	Brazil	Bahrain	Italy
Lesotho	Tonga	Angola	Colombia	Egypt	Turkey
Liechtenstein	Turks and Caico..	Sri Lanka	Argentina	Sweden	Oman

Story 2

surface chart	dashboard2	dashboard3	dashboard4	area chart	stock chart	surface chart
---------------	------------	------------	------------	------------	-------------	---------------

Sheet 13



Story 2

surface chart

dashboard2

dashboard3

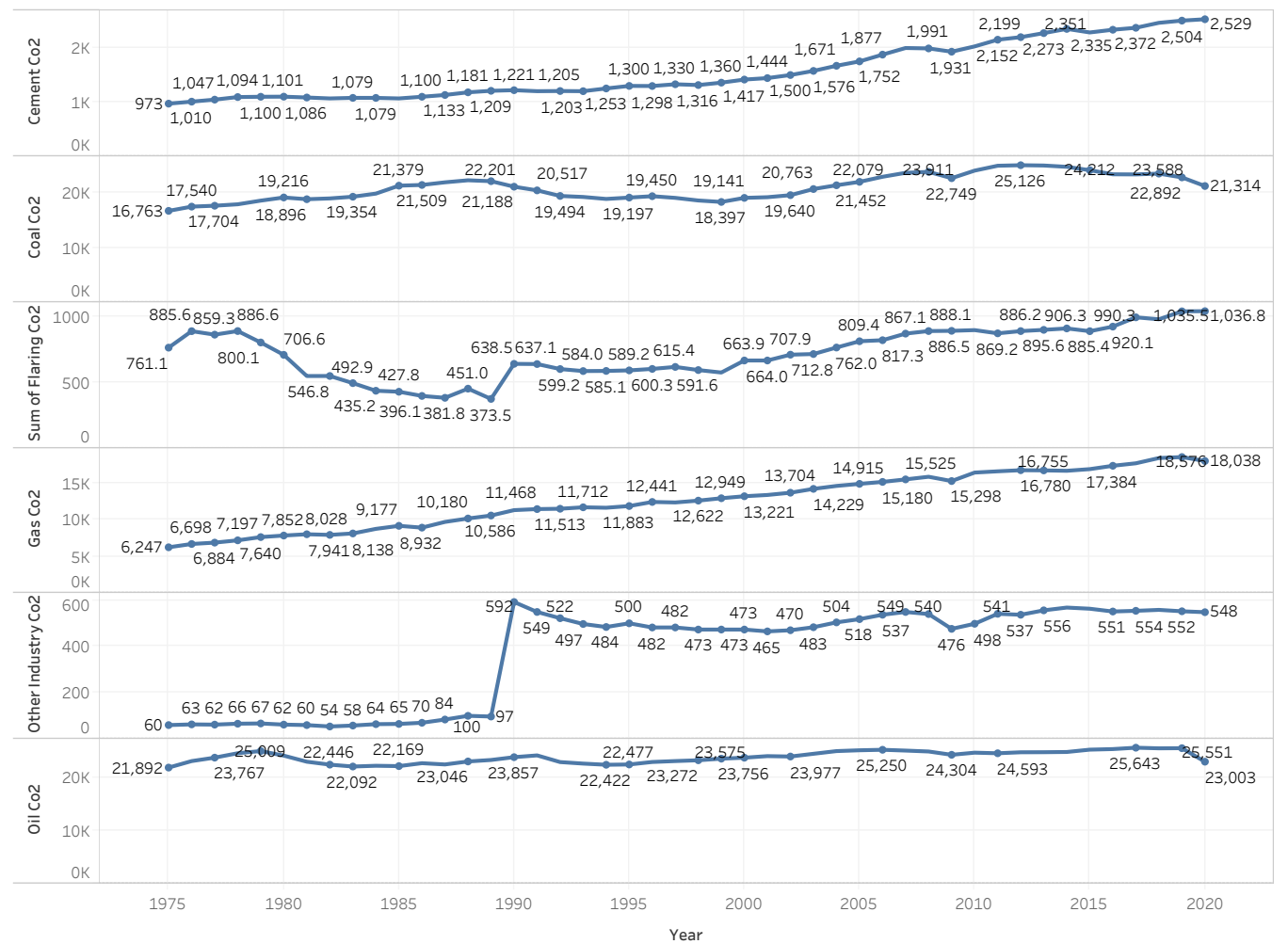
dashboard4

area chart

stock chart

surface chart

Sheet 14



Story 2

surface chart	dashboard2	dashboard3	dashboard4	area chart	stock chart	surface chart
---------------	------------	------------	------------	------------	-------------	---------------

Sheet 16

