

ORDERS REPORT

Region

of Orders

5,009

of Customers

793

of States

49

of Segments

3

☒ Segment

Row ID

<input checked="" type="checkbox"/>	Consumer	25.6M
<input checked="" type="checkbox"/>	Corporate	15.5M
<input checked="" type="checkbox"/>	Home Office	8.9M

☒ Category

Row ID

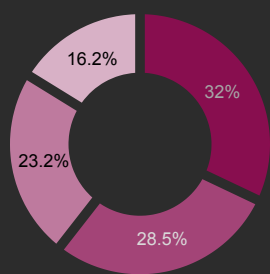
<input checked="" type="checkbox"/>	Office Supplies	30M
<input checked="" type="checkbox"/>	Furniture	10.7M
<input checked="" type="checkbox"/>	Technology	9.2M

☒ Ship Mode

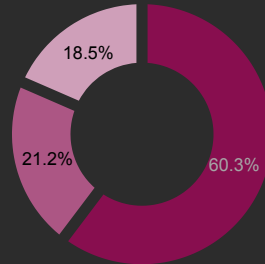
Row ID

<input checked="" type="checkbox"/>	Standard Class	30.1M
<input checked="" type="checkbox"/>	Second Class	9.6M
<input checked="" type="checkbox"/>	First Class	7.5M
<input checked="" type="checkbox"/>	Same Day	2.8M

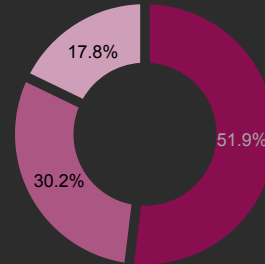
of orders by Region



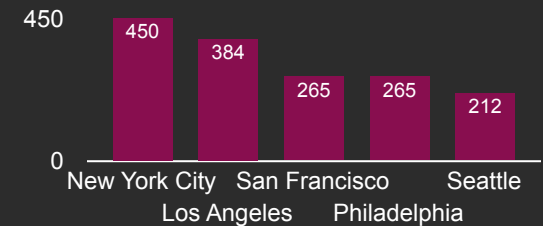
of orders by Category



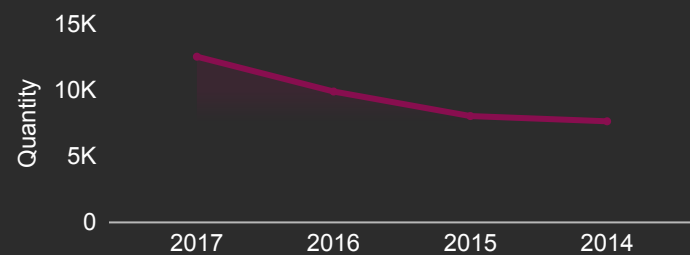
of orders by Segments



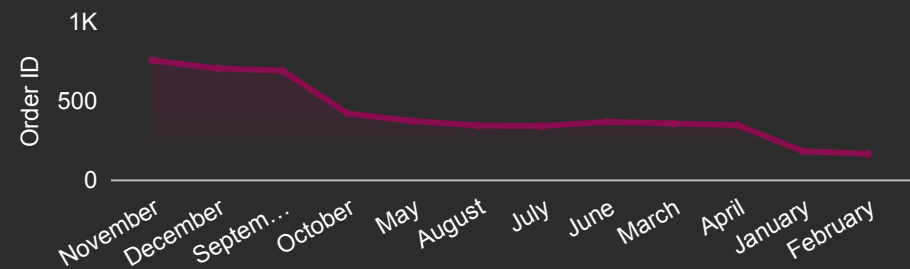
of orders by City



Orders - Trend (Year)



Orders - Trend (Month)



Order Date	Order...	Quantity
1... Sep 20, 2017	CA-201...	52
2... Sep 13, 2016	CA-201...	46
3... Dec 8, 2017	CA-201...	46
4... Oct 31, 2014	CA-201...	45
5... Dec 11, 2016	CA-201...	43
6... Mar 17, 2017	CA-201...	43

1 - 100 / 5009



State	Region	Quantity
1.. California	West	7,667
2.. New York	East	4,224
3.. Texas	Central	3,724
4.. Pennsylvania	East	2,153
5.. Washington	West	1,883
6.. Illinois	Central	1,845

1 - 49 / 49



Customer ID	Quantity
1. JD-15895	150
2. WB-21850	146
3. JL-15835	143
4. PP-18955	138
5. SC-20725	133
6. EP-13915	124

1 - 100 / 793

