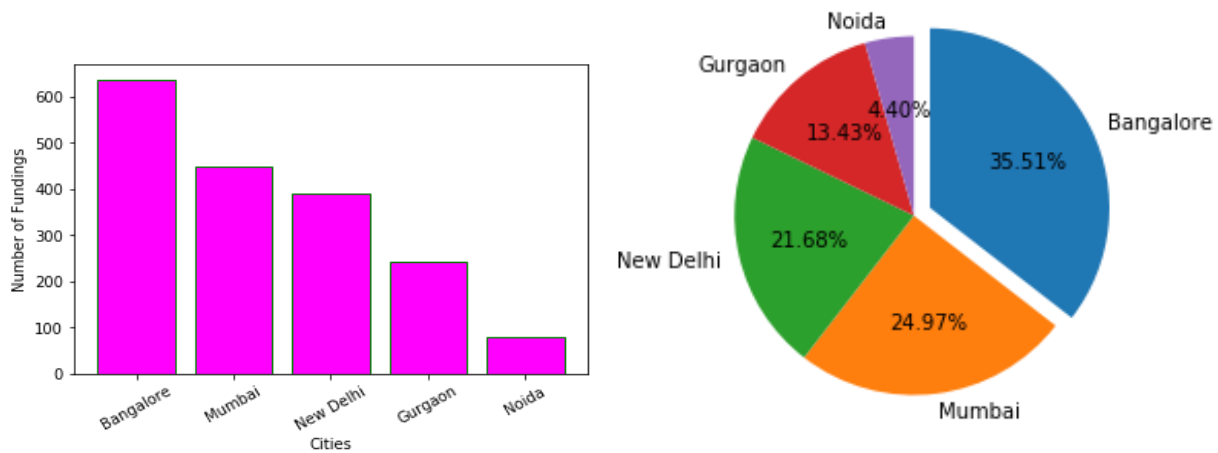


Solution 1:

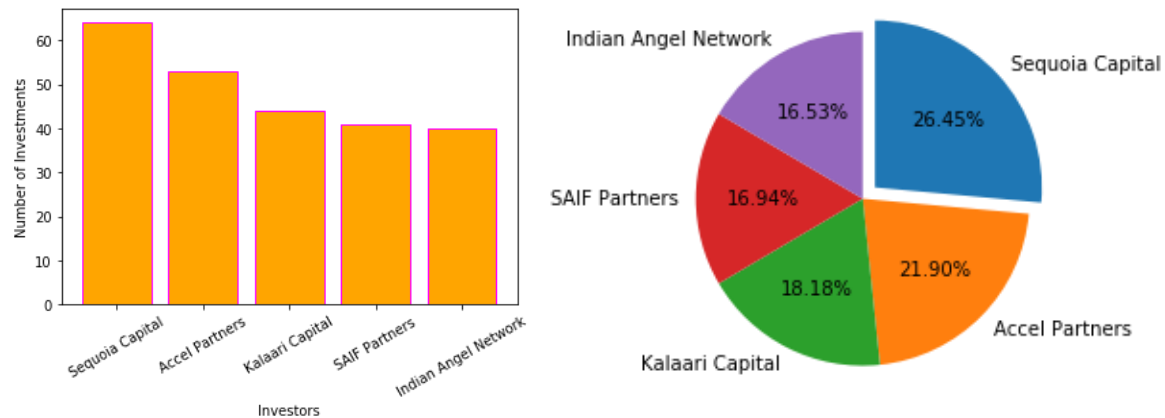


Interpretation : As we can clearly see with both the figures that among all 5 possible locations , my friend can try for his startup in Bangalore Location, as Bangalore gets maximum number of investment and trend says that 35.51% among these 5 location got investment in Bangalore. According to Bar Graph around 637 investors shows there interest in investing Bangalore, so he/she can definitely look for Bangalore Location.

Answer :

Bangalore 637
Mumbai 448
New Delhi 389
Gurgaon 241
Noida 79

Solution 2:

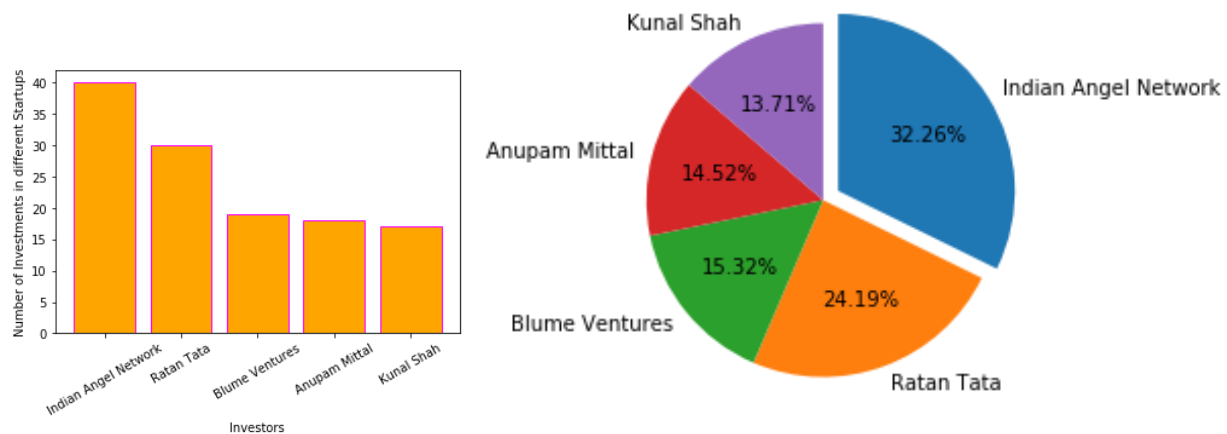


Interpretation: As we can clearly see with both the figures that among 5 top investors, *Sequoia Capital* Have invested in startups maximum number of times (either it be same startup or different startups). Bar Graph shows that Sequoia Capital had invested maximum number of times among all investors i.e. 64. In Pie chart also we can see that 26.45% of investment is done by Sequoia Capital.

Answer:

Sequoia Capital 64
Accel Partners 53
Kalaari Capital 44
SAIF Partners 41
Indian Angel Network 40

Solution 3:

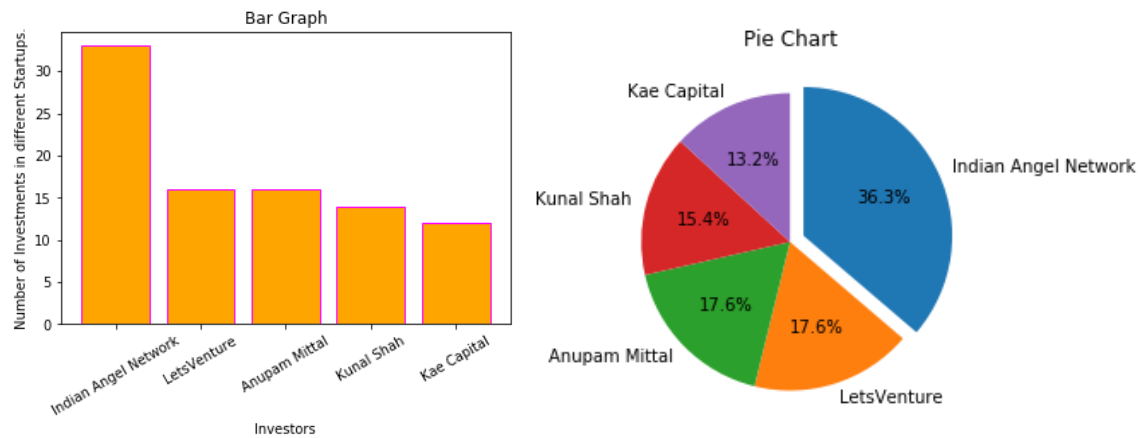


Interpretation: As we can clearly see with both the figures that among 5 top investors who have shown interests in different startups, *Indian Angel Network* has invested maximum number of times. Bar Graph shows that Indian Angel Network had invested maximum number of times among all investors i.e. 40. In Pie chart also we can see that 32.26% of investment is done by Indian Angel Network.

Answer:

Indian Angel Network 40
Ratan Tata 30
Blume Ventures 19
Anupam Mittal 18
Kunal Shah 17

Solution 4:

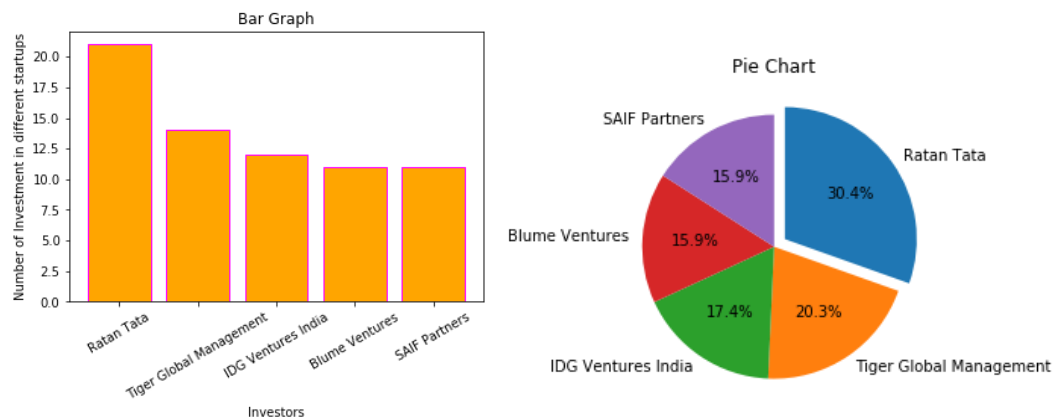


Interpretation: From Bar graph and pie chart it is clear that *Indian Angel Network* is the one investor which is best suited for investment in startup as this investor have shown their interest in “Seed Funding/Crowd Funding” which is best for a startup . Also this investor shows 36.3% interest among top 5 such investors. We can now clearly say that Indian Angel Network is the one investor which must be focused for getting investment.

Answer:

Indian Angel Network 33
LetsVenture 16
Anupam Mittal 16
Kunal Shah 14
Kae Capital 12

Solution 5:



Interpretation: From Bar graph and pie chart it is clear that *Ratan Tata* is the one investor who shows interest for investment in growing stage of multiple startups. Also for growing stage of startup investment type should be "Private Equity" in which Ratan Tata have invested maximum number of times among top 5 investors (i.e. 36.3% interest). We can now clearly say that Ratan Tata is the one investor which must be focused for getting investment.

Answer:

Ratan Tata 21
Tiger Global Management 14
IDG Ventures India 12
Blume Ventures 11
SAIF Partners 11