

**LET'S
PLAY
CHESS**



Get started



Log in



enter your username



enter your password



Remember me

[Forgot Password?](#)

log in

don't have an account ? register



Pawn to Pro

Take your game from humble beginnings to greatness

Take your game
from humble
beginnings
to greatness.



Learn





Basic Tips for Chess Beginners


 **Pawn:** Moves forward but captures diagonally.

Rook: Moves vertically or horizontally.

 **Bishop:** Moves diagonally.

 **Knight:** Moves in an "L" shape.

Queen: Moves in all directions.

 **King:** Moves one square in any direction.



Focus on controlling the central squares (e4, e5, d4, d5) as this gives your pieces more mobility and influence.



3. Develop Your Pieces

Move your minor pieces (knights and bishops) early in the game to active positions.

Avoid moving the same piece multiple times in the opening unless necessary.

4. Protect Your King



Castle early (either kingside or queenside) to safeguard your king and connect your rooks.

5. Avoid Early Queen Moves

Don't bring your queen out too early. It becomes a target and can waste moves retreating.



6. Keep Your Pieces Coordinated

Avoid moving pieces randomly. Keep them working together to support and protect each other.

7. Think Before You Move

Don't rush. Consider

What is my opponent threatening?

What happens if I make this move?

8. Look for Tactical Opportunities

Pins: Prevent a piece from moving because it would expose a more valuable piece.

Skewers: Force a more valuable piece to move, exposing another piece behind it.

Discovered Attacks: A piece moves, uncovering an attack from another.



9. Avoid Unnecessary Pawn Moves

Pawns can't move backward, so think carefully before advancing them.

For White: The Italian Game (1. e4 e5 2. Nf3 Nc6 3. Bc4).

For Black: The Sicilian Defense or the King's Indian Defens

10. Use Your Rooks

Activate your rooks by placing them on open files (columns without pawns)

11. Learn from Losses

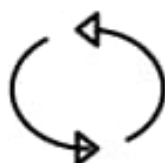
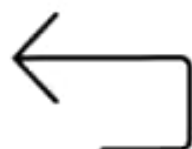
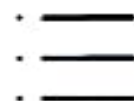
Analyze your games to identify mistakes and learn from them.

12. Play Regularly

Consistent practice improves understanding and skill. Use online platforms, play with friends, or solve chess puzzles.



lets play





Name



Contact No



Instagram




Email

[Edit your profile](#)

Start The Game

Sign Up To


Pawn to Pro

Take your game from humble beginnings to greatness



Email ID



Password

Sign Up

or sign up with

Google



LOGGED OUT

Thank You For Using Pawn To Pro

Sign in again

Hope To See You Again !!