

Products & Prices

2019

A HOME FULL OF ENERGY

J.M.S

JAY MAHAKALI SALES






J.M.S







(JAY MAHAKALI SALES)

			item code	Product Description	Unit MRP	Standard packing
			101	METAL ANGLE HOLDER	10.65	20
101	102	103	102	METAL BATTEN HOLDER	10.65	20
			103	NANO METAL ANGLE HOLDER	10.65	20
104	105	106	104	NANO METAL BATTEN HOLDER	10.65	20
			105	ORANGE PLAY ANGLE HOLDER	14.60	20
			106	ORANGE PLAY BATTEN HOLDER	14.60	20

			item code	Product Description	Unit MRP	Standard packing
			107	BLACK PENDENT NEW	7.50	30
107	108	109	108	WHITE PENDENT HOLDER	8.50	30
			109	METAL SKIRT PENDENT HOLDER	9.50	30
110	111	112	110	METALCOLOUR SKIRT PENDENT HOLDER	9.50	30
			111	BARFI HOLDER	9.50	30
			112	BABY HOLDER	9.50	30








			item code	Product Description	Unit MRP	Standard packing
			113	RED PLAY BATTEN HOLDER	16.30	20
113	114	115	114	RED POLLO ANGLE HOLDER	32.0	20
			115	DOLLER ANGLE HOLDER	31.0	10
116	117	118	116	DOLLER BATTEN HOLDER	31.0	10
			117	POLLO ANGLE HOLDER	27.0	10
			118	POLLO BATTEN HOLDER	27.0	10


			item code	Product Description	Unit MRP	Standard packing
			119	OPEN REGULATOR 7 STEP	31.0	10
119	120	121	120	REGULATOR SWITCH 7 STEP	25.0	24
			121	MODULAR REGULATOR 4 STEP SWITCH TYPE	49.53	24
122	201		122	MODULAR REGULATOR 5 STEP SHOCKET TYPE	53.0	12
			201	PENTA TYPE REGULATOR 4 STEP SWITCH TYPE	69.0	20
202	203		202	MODULAR PENTA TYPE REGULATOR 4 STEP SWITCH TYPE	80.0	20
			203	MODULAR ROMA TYPE REGULATOR 4 STEP SWITCH TYPE	80.0	20











			item code	Product Description	Unit MRP	Standard packing
			123	PILOT CELLING ROSE	7.50	20
123	124	125	124	JAMBO CELLING ROSE	9.50	20
			125	4 X 4 PLATE	15.0	20
			126	5 X 5 PLATE	16.0	30
			127	5 X 5 PLATE HEAVY	20.65	10
			128	MODULER FAN PLAT	13.60	15
			126	127	128	

		item code	Product Description	Unit MRP	Standard packing
204	205	204	PVC ROUND SHEET(4 X 4)	3.36	50
		205	PVC FAN SHEET (7 X 7)	11.0	20
		129	MULTI WHITE PENDENT	8.15	30
129	130	130	MULTI BLACK PENDENT	7.15	30
		131	ADAPTER	7.15	30
	131				

			item code	Product Description	Unit MRP	Standard packing
 132	 133	 134	132	2 PIN TOP LOW	5.15	30
			133	2 PIN TOP HEAVY WHITE	7.15	30
			134	2 PIN TOP HEAVY COLOUR	7.15	30
 135	 136	 136	135	5 PIN MULTI PLUG	17.35	30
			136	MALE – FEMALE COLOUR & WHITE	12.50	30
			137	INSULATION FR TEPE	7.50	30
 137	 301	 302	301	MODULAR BATTEN HOLDER	14.50	10
			302	MODULAR ANGLE HOLDER	17.0	10


			item code	Product Description	Unit MRP	Standard packing
 206	 207	 208	206	6 AMP THREE PIN TOP	28.0	20
			207	6 AMP THREE PIN TOP TRANSPERENT	29.0	20
			208	16 AMP THREE PIN TOP	50.0	20
 303	 307	 308	303	6 AMP THREE PIN TOP	15.0	20
			304	16 AMP THREE PIN TOP	29.0	20
			305	6 AMP JUMBO THREE PIN TOP	19.0	20
 309			306	16 AMP JUMBO THREE PIN TOP	34.0	10

			Item Code	Product Description	Unit MRP	Standard packing
 311	 312	 313	311	MODULAR SURFACE GANG BOX S.L 1M	20.47	20
			312	MODULAR SURFACE GANG BOX S.L 2M	25.00	20
			313	MODULAR SURFACE GANG BOX S.L 3M	29.29	20
			314	MODULAR SURFACE GANG BOX S.L 4M	32.35	10
			315	MODULAR SURFACE GANG BOX S.L 6M	41.88	10
			316	MODULAR SURFACE GANG BOX S.L 8M	50.00	10
			317	MODULAR SURFACE GANG BOX S.L 10M	55.17	5
			318	MODULAR SURFACE GANG BOX S.L 12M	59.53	5
			319	MODULAR SURFACE GANG BOX S.L 16M	69.70	5
			320	MODULAR SURFACE GANG BOX S.L 18M	77.06	5

 1 Way	 1 + 1	Item Code	Product Description	Unit MRP	Standard packing	
 2 + 1	 2 + 2					
 8 way	 6 way	141	PVC OPEN SWITCH BOARD 1 WAY	12.95	20	
		142	PVC OPEN SWITCH BOARD 1+1 (2 WAY)	14.12	20	
 10 way (5 + 5)	 12 way (6 + 6)	143	PVC OPEN SWITCH BOARD 2+1 (3 WAY)	16.50	20	
		144	PVC OPEN SWITCH BOARD 2+2 (4 WAY)	21.20	20	
 S.S.C.	 S.P.	145	PVC OPEN SWITCH BOARD 3+3 (6 WAY)	30.60	20	
		146	PVC OPEN SWITCH BOARD 4+4 (8 WAY)	35.30	20	
		147	PVC OPEN SWITCH BOARD 5+5 (10WAY)	49.45	10	
		148	PVC OPEN SWITCH BOARD 6+6 (12WAY)	49.45	10	
		149	PVC OPEN SWITCH BOARD SSC	23.55	20	
		150	PVC OPEN SWITCH BOARD SP	23.55	20	

SIZE	MODULE	(E-WOOD MODULER PLATES) RATES		
		WHITE/IVORY/BLACK	SILVER BORDER	COLOUR PLATE
4.5 X 4.5	1 MODULE	24	27	29
45. X 4.5	2 MODULE	24	27	29
4.5 X 4.5	3 MODULE	28	32	33
6.5 X 4.5	4 MODULE	38	42	45
8.5 X 4.5	6 MODULE	45	50	54
10.5 X 4.5	8 MODULE	50	55	60
6.5 X 6.5	8 MODULE (SQ)	58	63	69
12.5 X 4.5	10 MODULE	60	67	72
8.5 X 6.5	12 MODULE	62	68	74
15.5 X 6.5	12 MODULE	78	87	94
10.5 X 6.5	12 MODULE	75	83	90
10.5 X 8.5	14 MODULE	84	92	100
12.5 X 6.5	18 MODULE	84	92	100
12.8 X 8.5	18 MODULE	122	133	145
10.5 X 8.5	18 MODULE (HQ)	84	92	100
10.5 X 8.5	18 MODULE (SQ)	94	103	113
15.5 X 8.5	24 MODULE	140	154	168



	ITEM CODE	PRODUCT DESCRIPTION	RATE	STANDARD PACKING
	209	CAPACITOR 2.5 MFD	15.70	48
	210	CAPACITOR 3.15 MFD	17.06	48
	211	CAPACITOR 4.0 MFD	21.30	48
	212	CAPACITOR 10 MFD	43.55	28
	213	CAPACITOR 25 MFD	93.65	24
	214	CAPACITOR 36 MFD	116.50	15

PLASTIC CABLE CLIPS & WALL PLUG GITTI	ITEM CODE	PRODUCT DESCRIPTION	RATE	PCS PACK
		4MM	12.05	100
		5MM	14.05	100
		6MM	16.52	100
		7MM	19.22	100
		8MM	21.78	100
		9MM	29.70	100
		10MM	31.28	100
		12MM	41.65	100
		14MM	59.70	100
		16MM	63.04	100
		18MM	67.04	100
		20MM SINGLE / DUBLE	67.68/75.00	100/50
		25MM SINGAL / DUBLE	102.16/100.0	100/50
		32MM DUBLE	156.50	50
		35MM DUBLE	195.60	50
		40MM DUBLE	218.70	50
		35MM GITTI	12	50
		40MM GITTI	13.60	50

MODULAR SURFACE METAL BOX	ITEM CODE	PRODUCT DESCRIPTION	UNIT RATE	STANDARD PACKING
	151	2 MODULE	27.15	20
	152	3 MODULE	35.12	20
	153	4 MODULE	41.51	20
	154	6 MODULE	58.42	10
	155	8 MODULE HR & SQ	67.05	10
	156	12 MODULE	84.45	5
	157	16 MODULE	100.60	5
	158	18 MODULE	116.55	5