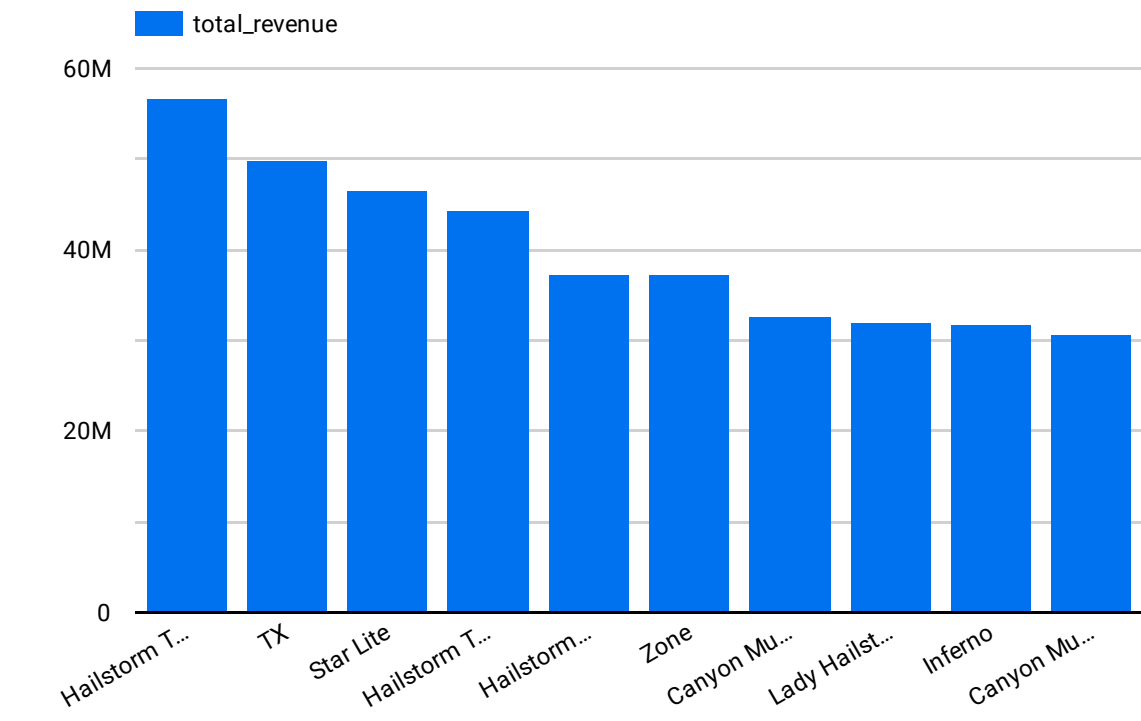
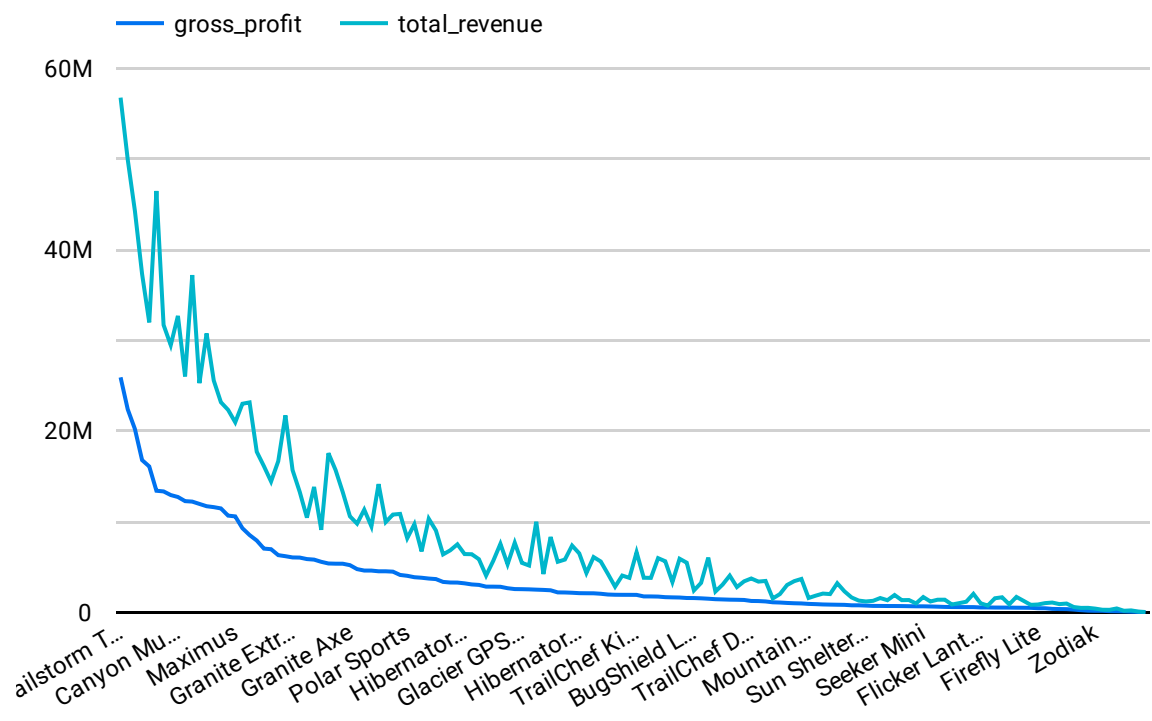


GoOutside Financial Overview - Products

Total revenue by Product



Gross Profit & Total Revenue by Product

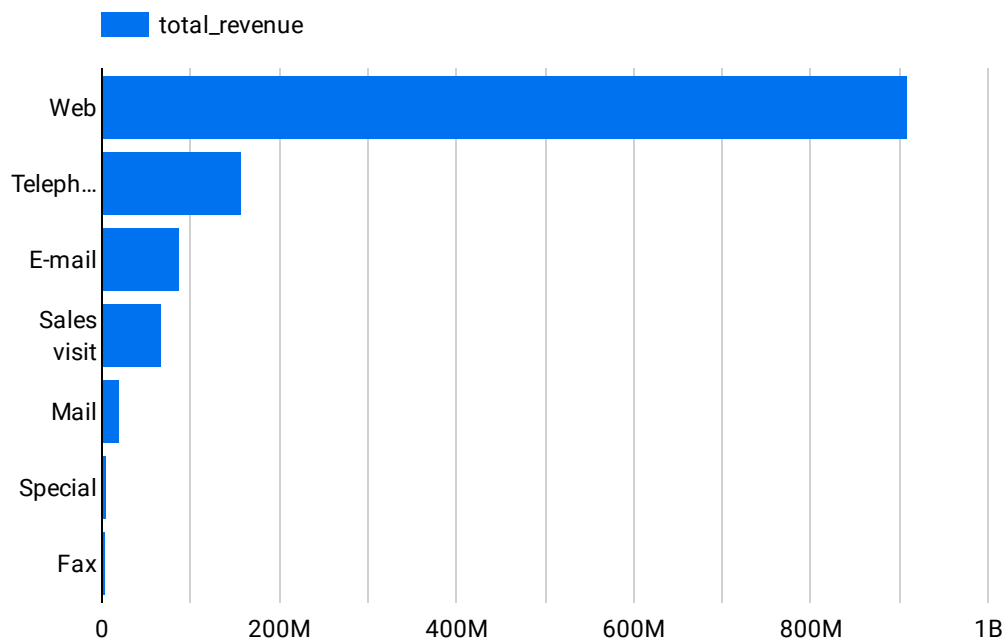


Products Financials

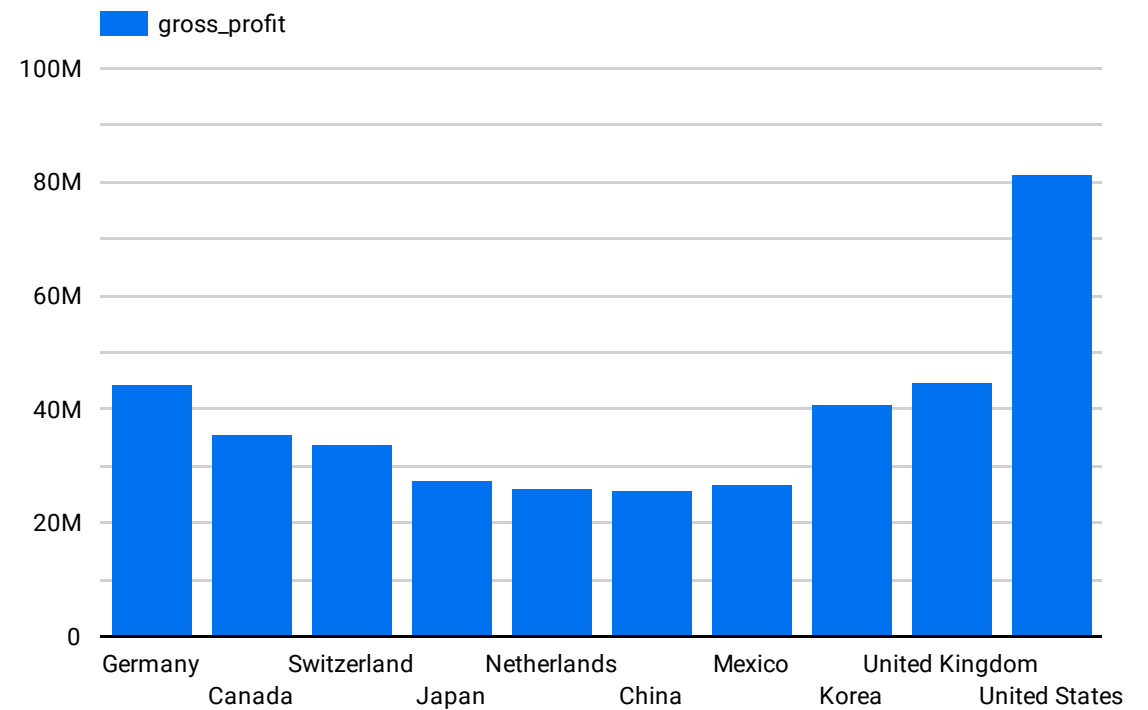
Product ▾		total_revenue	gross_profit	margin pe...
1.	Zone	37,188,848.95	12,213,243.71	33.25
2.	Zodiak	414,881.4	174,532.96	42.01
3.	Venue	13,828,488	5,817,936.26	42.19
4.	Trendi	9,722,761.6	3,876,074.87	39.46
5.	TrailChef Water Bag	1,844,739.21	908,994.43	49.27
6.	TrailChef Utensils	1,395,764.16	629,069.44	45.07
7.	TrailChef Single Flame	3,214,138.26	843,146.28	26.23

GoOutside Financial Overview

Total revenue by Order method type

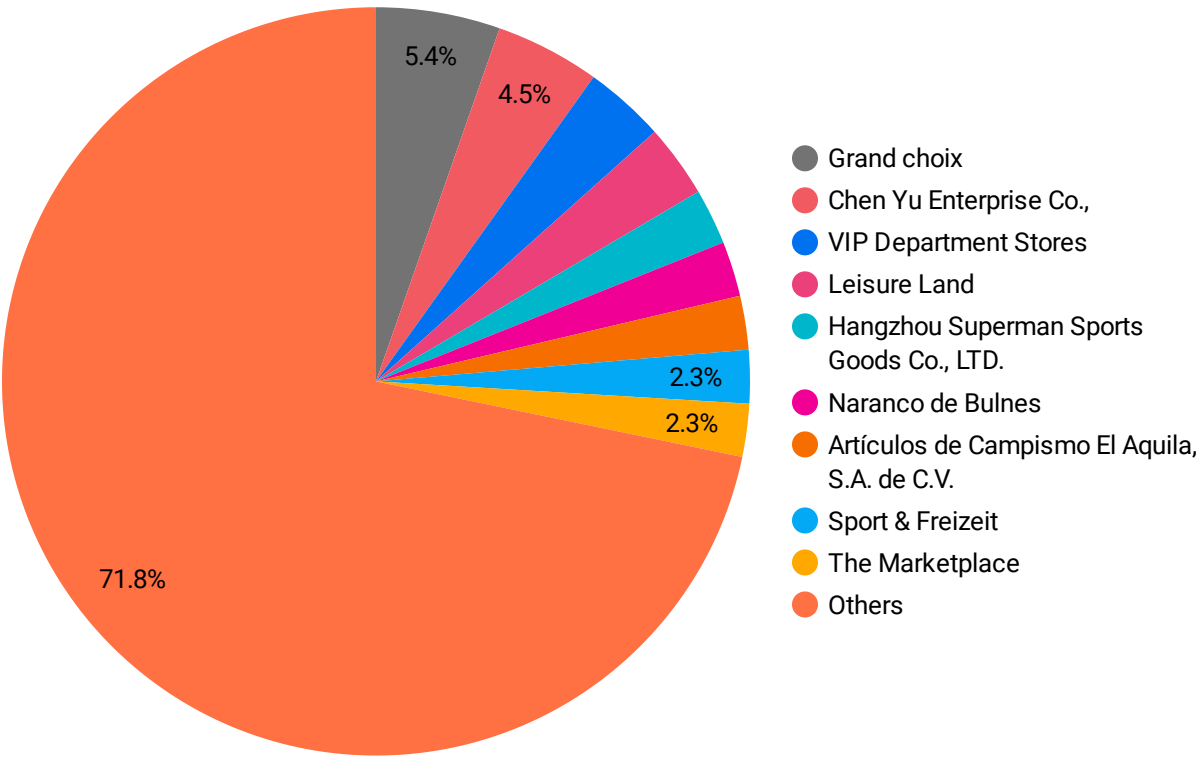


Gross Profit by Country



GoOutside Financial Overview - Retailers

Retailer name by total revenue



Retailers Financials

	Retailer_name	gross_profit ▾	total_revenue
1.	Grand choix	29,048,472.87	67,108,292.26
2.	Chen Yu Enterprise Co.,	23,500,938.91	56,598,501.97
3.	VIP Department Stores	18,963,663.64	43,729,064.98
4.	Leisure Land	15,529,299.37	39,531,589.26
5.	Hangzhou Superman Sports G...	14,196,332.5	30,171,596
6.	Golf Shop Jiro	13,018,781.72	27,843,202.59
7.	The Marketplace	12,839,324.55	28,631,290.5
8.	Sport & Freizeit	12,033,984.58	28,843,084.89
9.	Artículos de Campismo El Aqu...	11,915,871.46	29,070,728.4
10.	Naranco de Bulnes	11,671,826.76	29,721,725.28
11.	Hai Wan Shin Sport Equipment...	11,573,374.34	24,791,614.88
12.	Extreme Outdoors	11,332,949.86	27,569,802.47
13.	Holstein Golf	11,090,796.12	23,624,818.43
14.	Esportes Grumari	10,218,729.17	22,949,873.44
15.	Extrem!	9,987,133.98	24,368,043.93
16.	Hansung Golf	9,772,242.3	20,766,583.65
17.	Arjan Aitta	9,497,819.18	23,293,999.9
18.	La bonne Forme	9,395,306.84	22,401,233.31
19.	Ocio y Aventura	9,302,566.84	20,521,957.07
20.	Holland Zonzoekeers	8,380,140.81	17,687,839.6
21.	Hurst Ironmongers	8,184,264.94	17,879,692.67
22.	Jensen Mountaineering	8,036,926.67	19,695,038.18