



# NEXT GEN EMPLOYABILITY PROGRAM

Creating a future-ready workforce

## Student Details

Student Name : V Prem Kumar  
Student ID :720921244060

## College Name

Jct College of Engineering &  
Technology-Coimbatore

# CAPSTONE PROJECT SHOWCASE

## Project Title

**Notes Sharing Web Application using Django Framework**

Abstract | Problem Statement | Project Overview | Proposed Solution |  
Technology Used | Modelling & Results | Conclusion



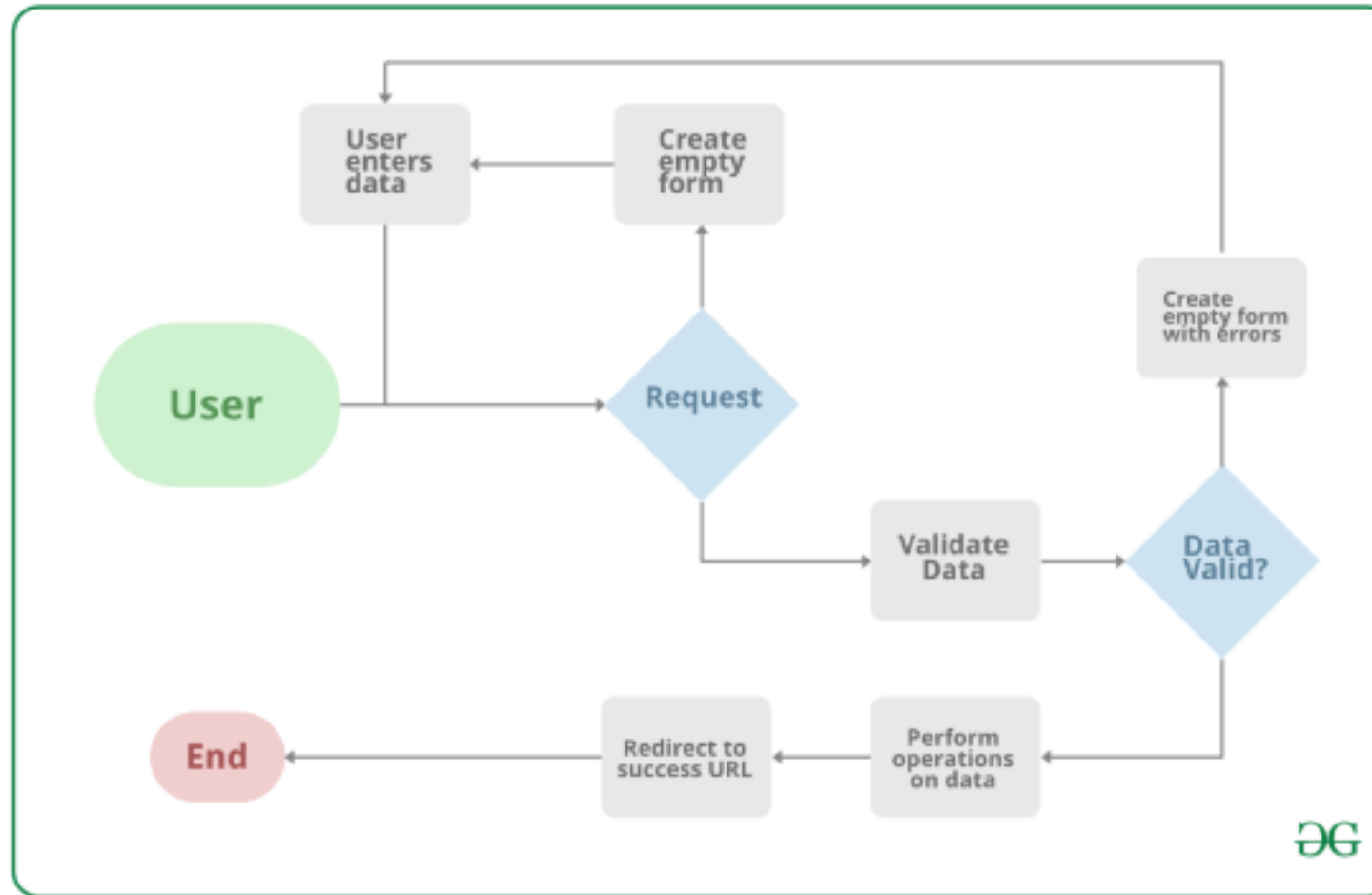
## Abstract

In the digital era, the need for efficient and accessible educational resources is more pronounced than ever. This paper presents the development of a collaborative notes sharing web application designed to meet this demand by facilitating the sharing of academic materials among students. Utilizing the Django framework, a high-level Python web framework that encourages rapid development and pragmatic design, this application offers a robust platform for users to upload, download, and share notes in various formats. The system architecture is built on Django's Model-View-Template (MVT) architecture, ensuring a clear separation of concerns, scalability, and ease of maintenance. Key features include user authentication, file management, a search functionality for ease of access to specific materials, and a categorization system for organizing notes by subject, topic, or course. Preliminary testing indicates a user-friendly interface and a positive reception from the target audience, suggesting the application's potential to significantly enhance the learning experience by promoting collaborative study and resource sharing. Future work will focus on incorporating advanced features such as collaborative editing, integration with cloud storage services, and the implementation of machine learning algorithms to recommend personalized content to users based on their interests and study habits.

## Problem Statement

The primary challenge addressed by this project is the lack of an intuitive, efficient, and collaborative platform specifically designed for the sharing and management of academic notes and resources among students and educators. Despite the availability of various online platforms, there remains a significant gap in services that cater specifically to academic collaboration, with many students resorting to fragmented and less secure means of sharing study materials. This project aims to leverage the Django framework to develop a user-friendly, secure, and scalable web application that not only facilitates the easy sharing and organization of notes but also enhances the overall learning experience through collaborative features and a community-driven approach.

## Project Overview



## Proposed Solution

The proposed solution is to develop a comprehensive, secure, and user-friendly Notes Sharing Web Application tailored for students, educators, and academic institutions. This application will leverage the Django framework for its robustness, security features, and scalability. Below are the key components of the proposed solution:

### 1. System Architecture

- **Backend Development:** Utilize Django for server-side logic, database management, user authentication, and session management, ensuring a secure and efficient backend structure.
- **Frontend Integration:** Employ HTML, CSS, and JavaScript, alongside Django's template system, to create an intuitive and responsive user interface that enhances user experience.
- **Database Design:** Design a relational database schema that efficiently stores user data, notes, categories, and interactions to facilitate quick retrieval and secure storage of information.

### 2. Core Features

- **User Authentication and Authorization:** Implement Django's built-in authentication system to manage user accounts, secure login/logout processes, and ensure user data privacy.
- **Notes Management:** Enable users to upload, download, and manage notes in various formats (PDF, DOCX, PPT, etc.), with features for creating, editing, and deleting notes.
- **Collaboration Tools:** Incorporate features for users to comment on notes, rate them, and engage in discussions, fostering a collaborative learning environment.

### 3. **Security and Privacy**

- Implement Django' s security best practices to protect against common vulnerabilities such as SQL injection, Cross-Site Scripting (XSS), and Cross-Site Request Forgery (CSRF).
- Ensure data privacy by adhering to regulations such as GDPR for the handling of personal information.

### 4. **Scalability and Performance**

- Design the application with scalability in mind, allowing for easy adaptation to increased user numbers and data volume without performance degradation.
- Utilize Django' s caching framework to enhance application performance and reduce server load.

### 5. **User Experience (UX) Design**

- Follow a user-centered design approach to create an accessible and engaging platform, ensuring that the UI/UX caters to the needs and preferences of the target audience.
- Implement responsive design principles to ensure the application is accessible across various devices and screen sizes.

### 6. **Testing and Quality Assurance**

- Conduct thorough testing, including unit tests, integration tests, and user acceptance testing (UAT), to ensure the application is reliable, secure, and user-friendly.
- Utilize Django' s testing framework to automate test cases and ensure code integrity.

## Technology Used

Front-end

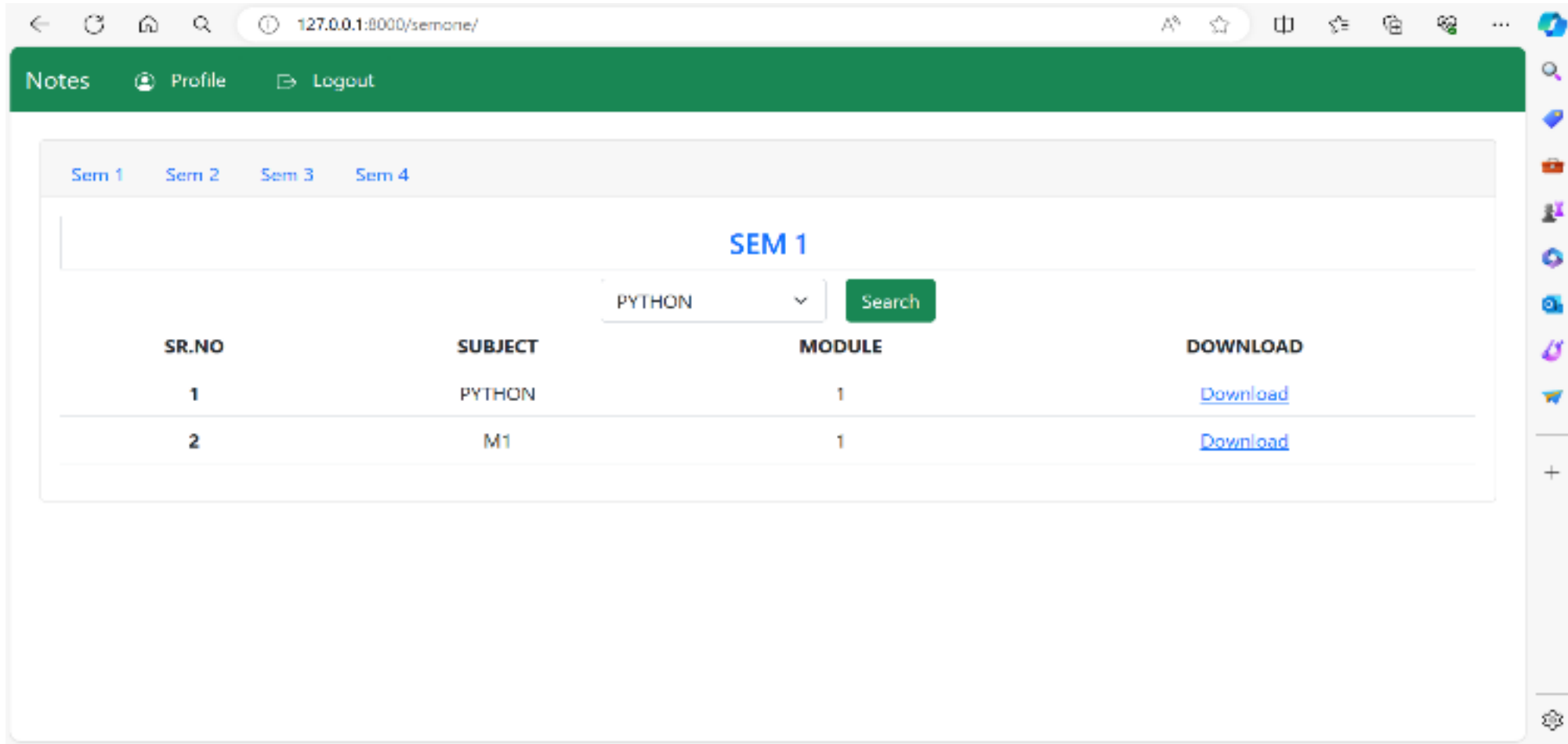


Back-end





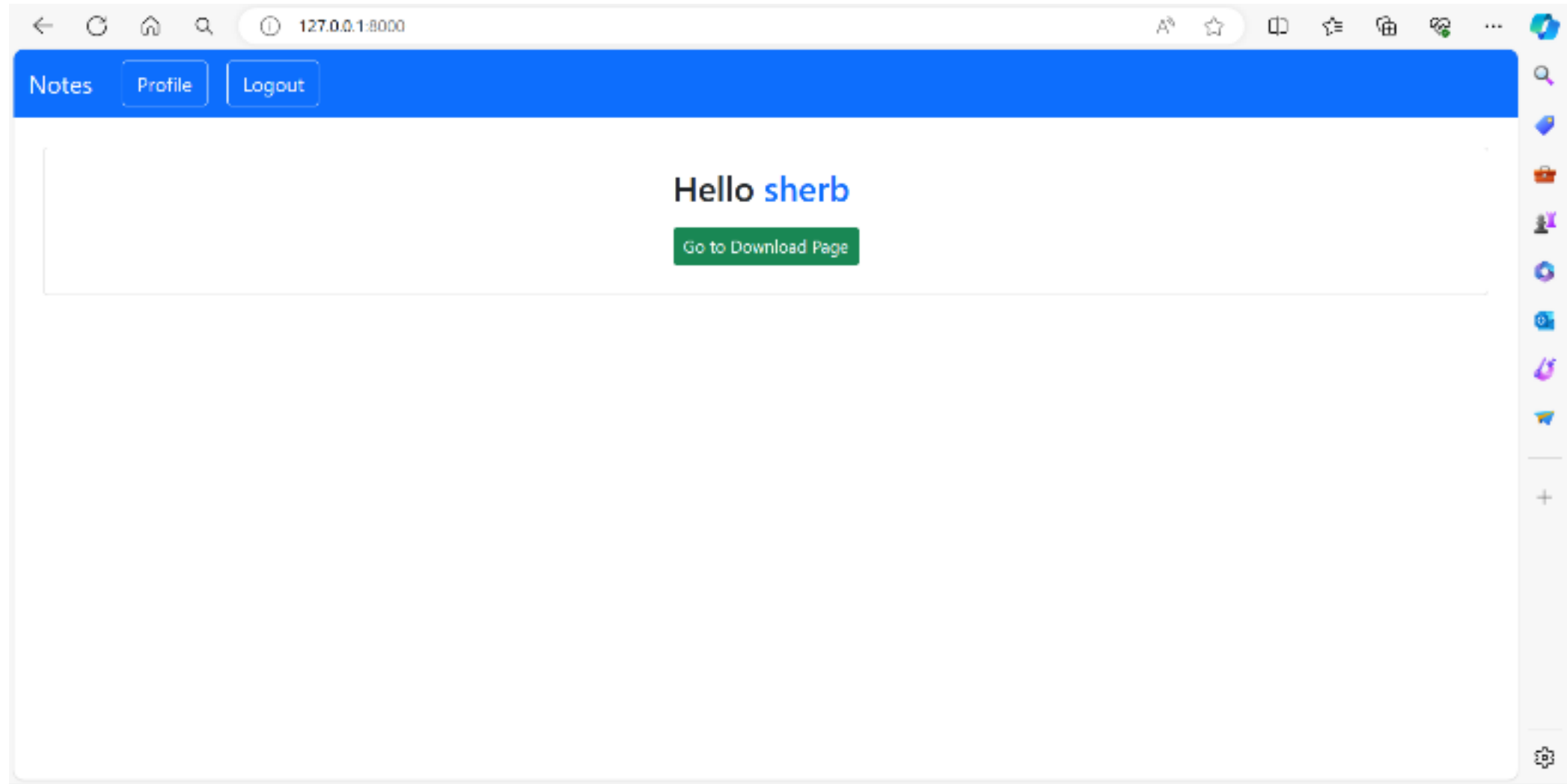
## Modelling & Results



The screenshot shows a web browser window with the address bar displaying '127.0.0.1:8000/semone/'. The application has a green header bar with 'Notes', 'Profile', and 'Logout' links. Below the header, there are tabs for 'Sem 1', 'Sem 2', 'Sem 3', and 'Sem 4'. The 'SEM 1' tab is active, showing a search bar with 'PYTHON' selected in a dropdown menu and a 'Search' button. Below the search bar is a table with four columns: 'SR.NO', 'SUBJECT', 'MODULE', and 'DOWNLOAD'. The table contains two rows of data. The first row has '1' for SR.NO, 'PYTHON' for SUBJECT, '1' for MODULE, and a 'Download' link. The second row has '2' for SR.NO, 'M1' for SUBJECT, '1' for MODULE, and a 'Download' link. A vertical sidebar on the right contains various icons for navigation and settings.

SR.NO	SUBJECT	MODULE	DOWNLOAD
1	PYTHON	1	<a href="#">Download</a>
2	M1	1	<a href="#">Download</a>

## Homepage



## User-Profile

Notes Profile Logout

Username

sherb

First Name

Last Name

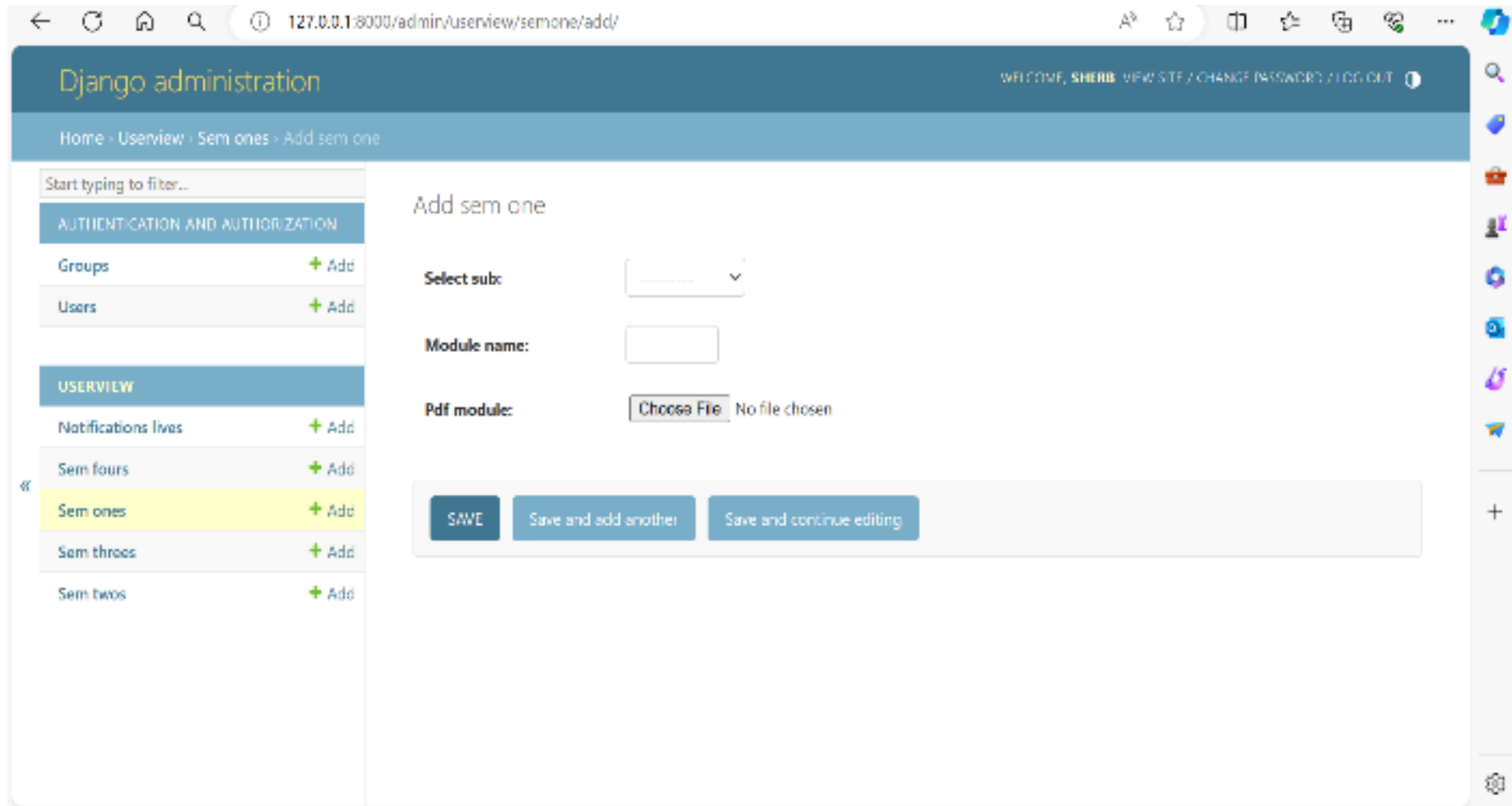
Email Name

sherbinsyles31@gmail.com

Update

Delete Account

## Admin-Page



The screenshot shows the Django administration interface in a web browser. The address bar displays the URL `127.0.0.1:8000/admin/userview/semone/add/`. The page title is "Django administration". The user is logged in as "SHERB" and the welcome message is "WELCOME, SHERB". The breadcrumb trail is "Home > Userview > Sem ones > Add sem one".

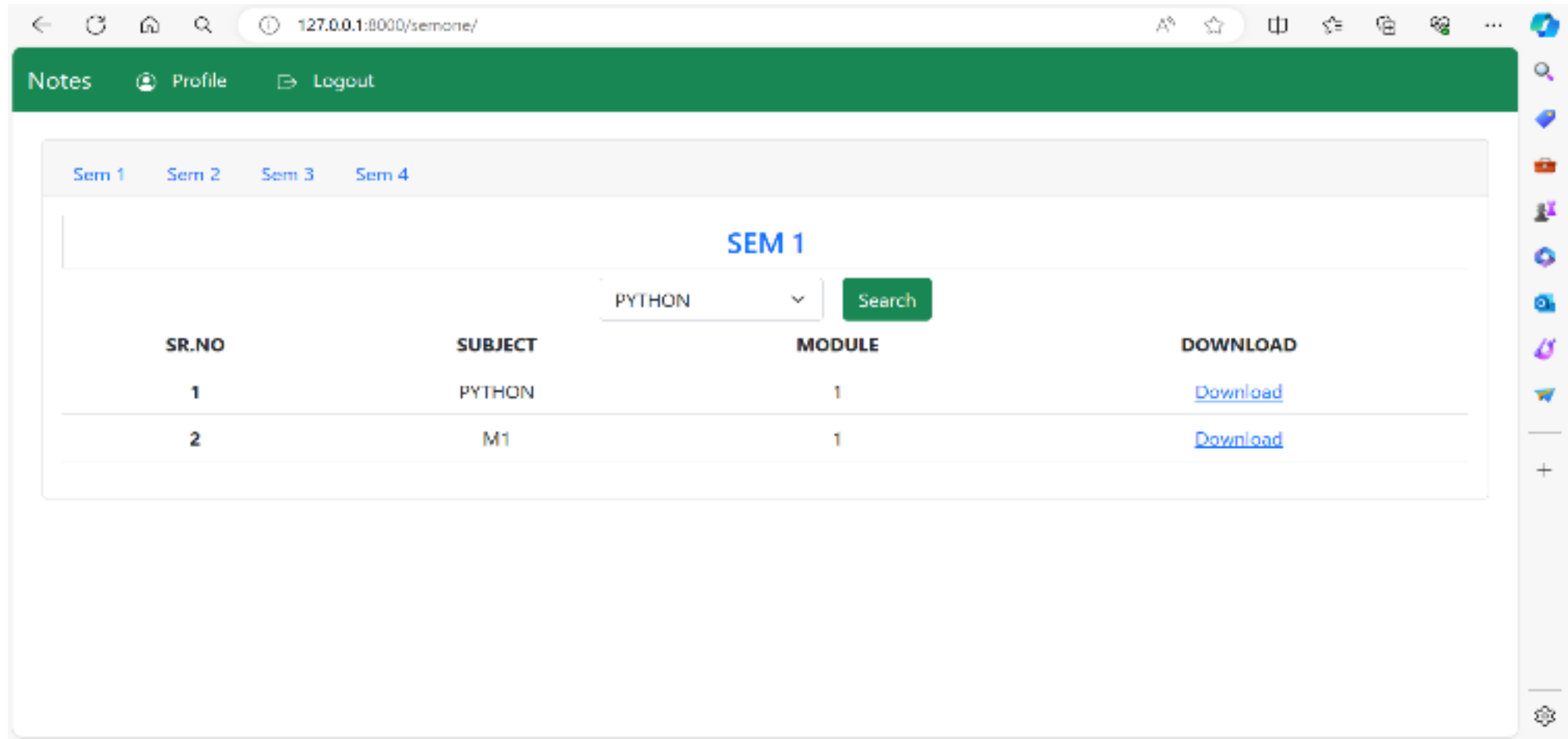
The left sidebar contains a search bar and two main sections: "AUTHENTICATION AND AUTHORIZATION" and "USERVIEW". Under "AUTHENTICATION AND AUTHORIZATION", there are links for "Groups" and "Users", each with a "+ Add" button. Under "USERVIEW", there are links for "Notifications lives", "Sem fours", "Sem ones" (highlighted in yellow), "Sem threes", and "Sem twos", each with a "+ Add" button.

The main content area is titled "Add sem one" and contains the following form fields:

- Select sub:** A dropdown menu.
- Module name:** A text input field.
- Pdf module:** A file upload field with a "Choose File" button and the text "No file chosen".

At the bottom of the form, there are three buttons: "SAVE", "Save and add another", and "Save and continue editing".

## Departments-Page



The screenshot shows a web application interface for a 'Departments-Page'. The browser address bar displays '127.0.0.1:8000/semone/'. The application has a green header bar with navigation links: 'Notes', 'Profile', and 'Logout'. Below the header, there are tabs for 'Sem 1', 'Sem 2', 'Sem 3', and 'Sem 4'. The 'SEM 1' tab is selected, and a search bar is visible with a dropdown menu showing 'PYTHON' and a 'Search' button. Below the search bar is a table with the following data:

SR.NO	SUBJECT	MODULE	DOWNLOAD
1	PYTHON	1	<a href="#">Download</a>
2	M1	1	<a href="#">Download</a>

The interface also includes a sidebar on the right with various icons for navigation and a settings gear icon at the bottom.

## Future Enhancements:

### 1. Artificial Intelligence and Machine Learning Integration

- **Content Recommendation System:** Implement machine learning algorithms to analyze user behavior, preferences, and interactions with the content to provide personalized note recommendations.
- **Automatic Categorization:** Utilize natural language processing (NLP) techniques to automatically categorize notes based on their content, making the upload process more efficient and improving the discoverability of resources.

### 2. Enhanced Collaboration Features

- **Real-Time Collaboration:** Introduce real-time editing and commenting features, allowing multiple users to work on the same document simultaneously, similar to Google Docs.
- **Study Groups:** Enable users to create and join study groups within the application, fostering a more organized and collaborative learning environment.

### 3. Integration with External Platforms

- **Cloud Storage Services:** Offer integration with cloud storage platforms (e.g., Google Drive, Dropbox) to allow users to easily upload and backup their notes.
- **Educational Tools and Platforms:** Integrate with other educational platforms and tools, providing a seamless experience for users to access a wide range of resources and tools from within the application.

## Conclusion

In conclusion, note sharing applications serve as versatile tools that facilitate collaboration, knowledge exchange, and organization across various domains. Whether utilized for educational purposes, professional endeavors, or personal organization, these platforms offer a centralized hub for users to create, share, and collaborate on notes. By promoting efficient communication, enhancing productivity, and fostering learning and growth, note sharing applications play a crucial role in empowering individuals, teams, and communities to connect, collaborate, and succeed in today's digital age. As technology continues to evolve, the significance and impact of note sharing applications are expected to grow, providing invaluable support for collaboration and knowledge sharing in diverse contexts.

**Thank You!**