

ROAD ACCIDENT ANALYSIS

Total CY Casualties

195.7K

-11.9%

Total CY Accidents

144.4K

-11.7%

CY Fatal Casulties

2.9K

-33.3%

CY Serious Casualties

27.0K

-16.2%

CY Slight Casualties

165.8K

-10.6%

Casualties by Vehicle Types

Agriculture

399

Bike

15610

Bus

6573

Car

155804

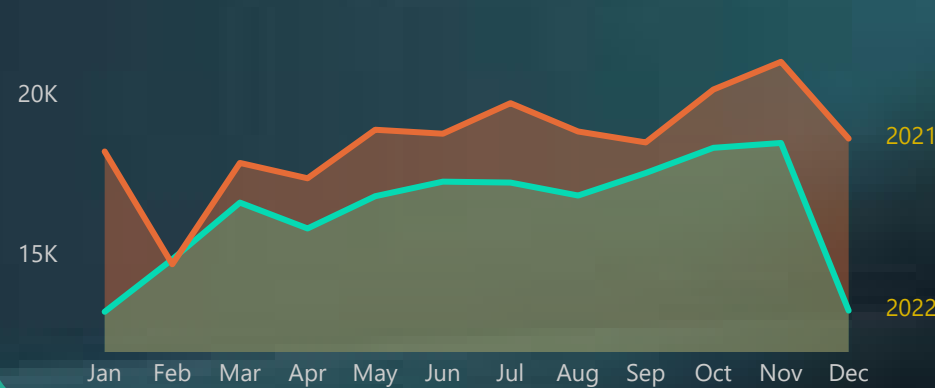
other

1446

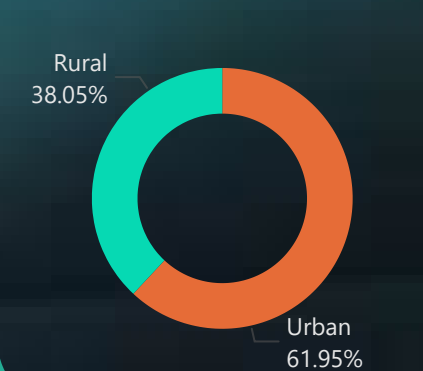
Van

15905

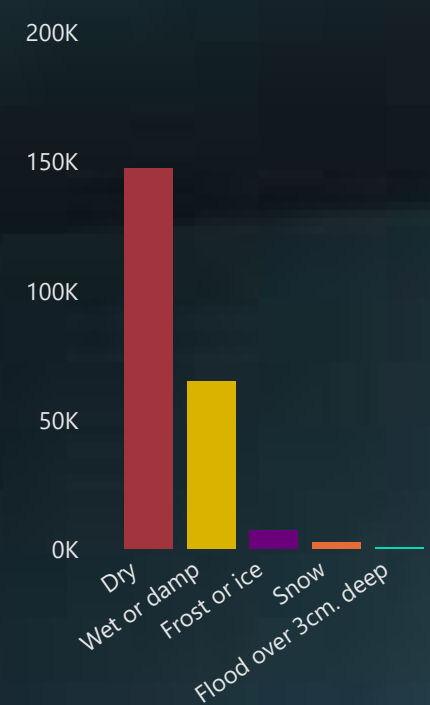
CY Casualties vs PY Casualties Monthly Trend



Casualties by Urban/Rural



PY Casualties by Road_Surface_Conditions



CY Casulties by Road Type



Casualties by Light Condition

