

ATLIQO REVENUE ANALYSIS

Atliqo Revenue Summary

city_name	Revenue Before 5G	Revenue After 5G	Revenue Difference %
Delhi	196.38	190.82	◆ -2.91
Chennai	150.13	146.24	◆ -2.66
Ahmedabad	94.49	92.58	◆ -2.06
Hyderabad	118.63	117.10	▲ -1.31
Chandigarh	30.68	30.51	▲ -0.56
Kolkata	192.55	191.84	▲ -0.37
Coimbatore	45.67	45.72	▲ 0.11
Mumbai	244.40	245.15	● 0.31
Pune	129.64	130.12	● 0.37
Bangalore	168.67	169.94	● 0.75
Jaipur	70.09	70.78	● 0.97
Raipur	15.68	15.86	● 1.13
Patna	48.74	49.46	● 1.46
Gurgaon	27.12	27.53	● 1.49
Lucknow	64.83	66.01	● 1.79
Total	1,597.70	1,589.66	-0.51

Plan Name

All

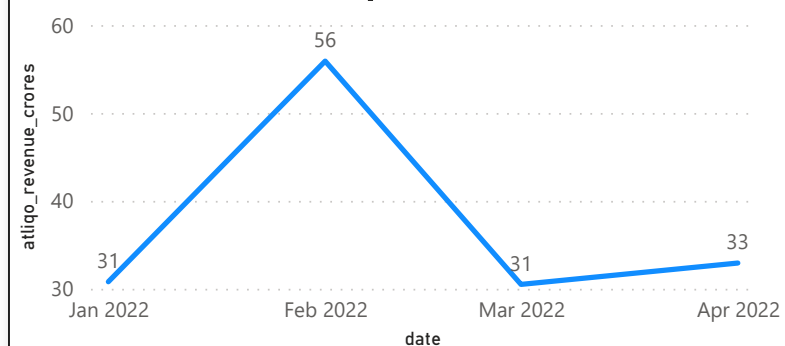
Pre/Post 5G

Before 5G

Cities

Chennai

Total Revenue (in Crores) by Date



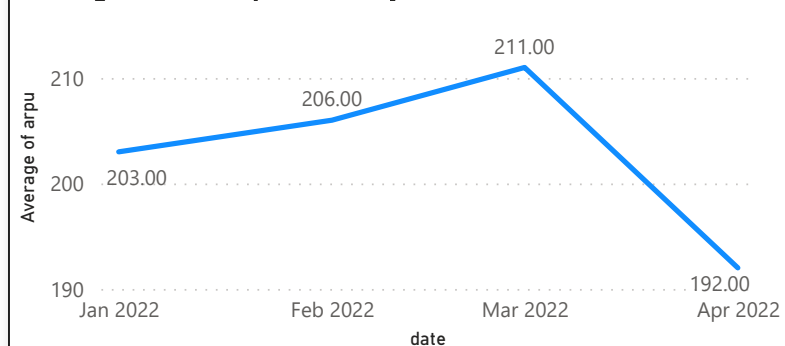
Total Revenue

150.13

Average ARPU

203.00

Average Revenue per User by date



Total Active Users (in Lakhs)

73.91

Total Unsubscribed Users (in Lakhs)

5.17

Date

01-01-2022

01-09-2022

Pre/Post 5G

- ☐ Select all
- ☐ After 5G
- ☐ Before 5G

Cities

All

Plan

- ☐ Select all
- ☐ p1
- ☐ p10
- ☐ p11
- ☐ p12
- ☐ p13
- ☐ p2
- ☐ p3
- ☐ p4
- ☐ p5
- ☐ p6
- ☐ p7
- ☐ p8
- ☐ p9

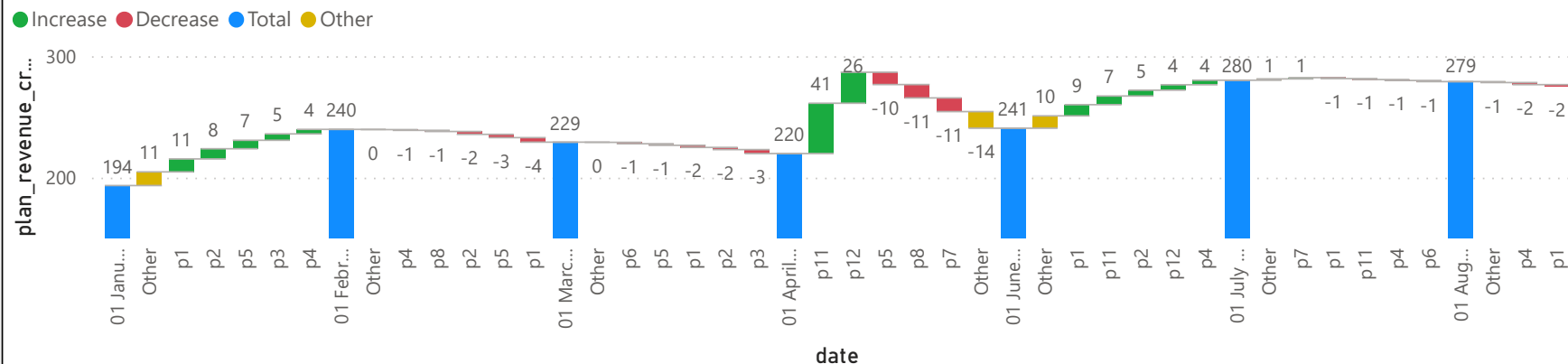
Clear Filter

REVENUE PLAN SUMMARY

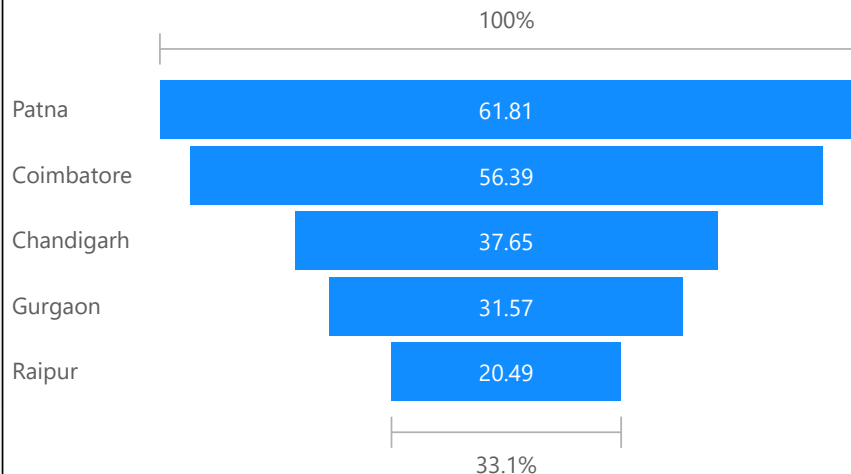
Top 5

Bottom 5

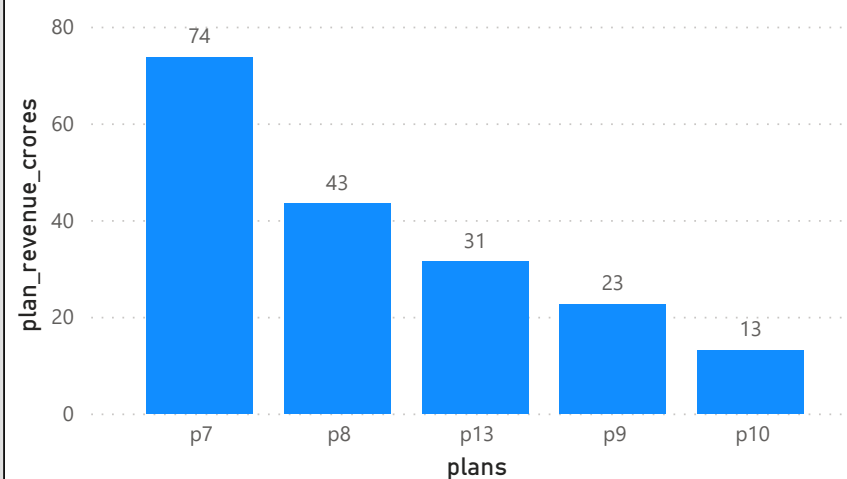
Revenue Plan(in Crores) by Date and Plans



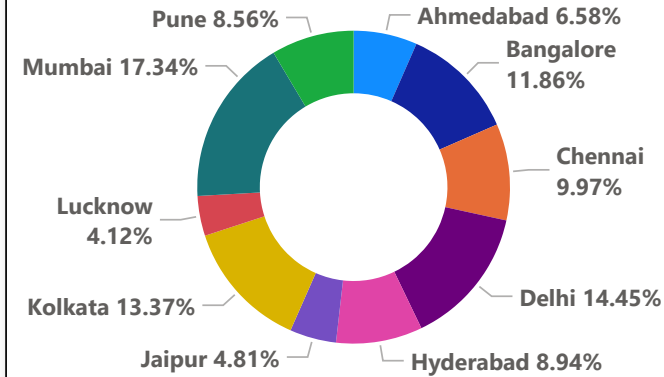
Bottom 5 Cities by Revenue Plan (in Crores)



Bottom 5 Plans by Revenue Plan (in Crores)



Top 10 cities Market Value

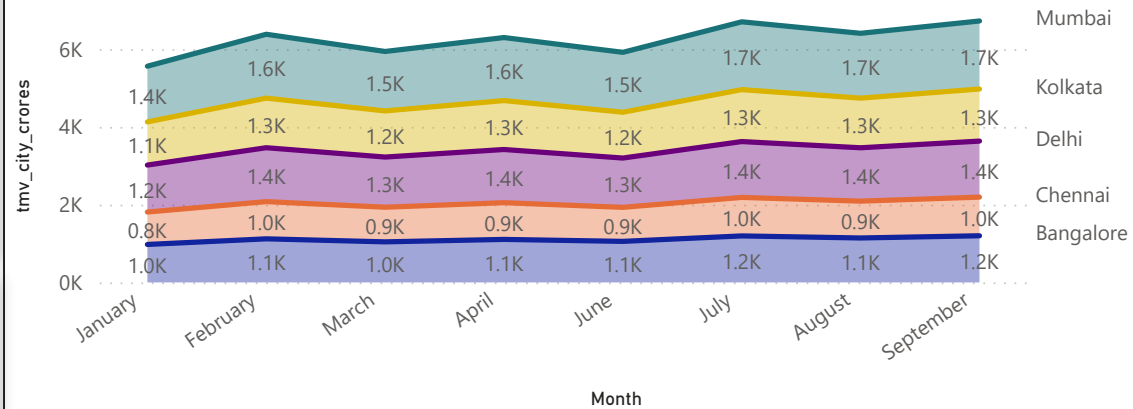


Market Value Summary

city_name	Market Value Before5G	Market Value After5G	Difference %
Mumbai	6,224.80	6,701.35	7.11
Delhi	5,252.95	5,518.00	4.80
Kolkata	4,831.25	5,132.15	5.86
Bangalore	4,248.90	4,596.15	7.56
Chennai	3,626.45	3,807.35	4.75
Hyderabad	3,232.90	3,430.00	5.75
Pune	3,072.25	3,310.00	7.18
Ahmedabad	2,393.50	2,512.45	4.73
Jaipur	1,718.85	1,865.05	7.84
Lucknow	1,469.85	1,603.50	8.33
Patna	1,212.80	1,316.30	7.86
Coimbatore	1,092.35	1,166.20	6.33
Chandigarh	795.20	848.90	6.33
Gurgaon	606.40	660.25	8.16
Raipur	381.50	411.65	7.32
Total	40,159.95	42,879.30	6.34

MARKET SHARE SUMMARY

Total Market Value (in Crores) by Month and City



Pre/Post 5G

All

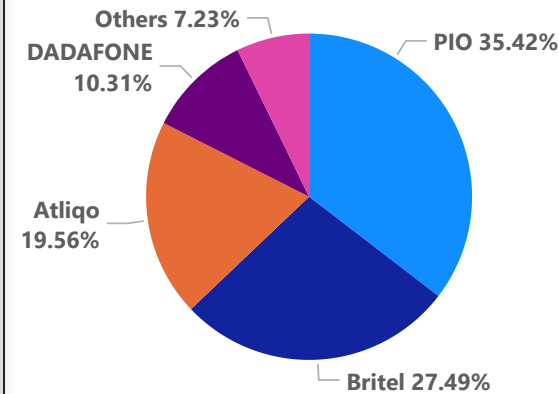
Company Name

All

Cities

All

Market Share by Company



Market Share by Date and Company

