



# Sales DashboardS



34.49M

Total Revenue



209K

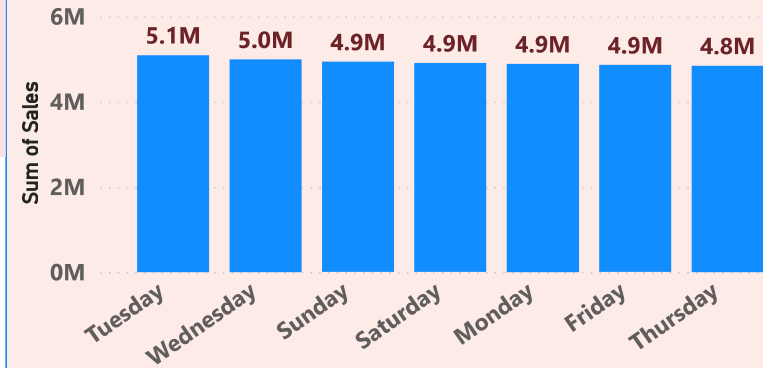
Total Sales Quantity



58.83%

Profit Margin

## Weekly Sales Distribution by weekdays



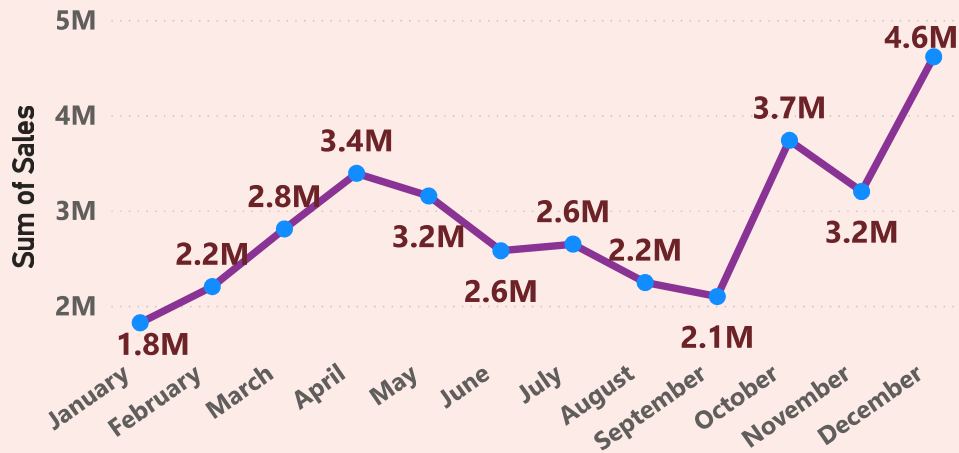
Month

- ☐ Janua...
- ☐ Febru...
- ☐ March
- ☐ April
- ☐ May
- ☐ June
- ☐ July
- ☐ August
- ☐ Septe...
- ☐ Octo...
- ☐ Nove...
- ☐ Dece...

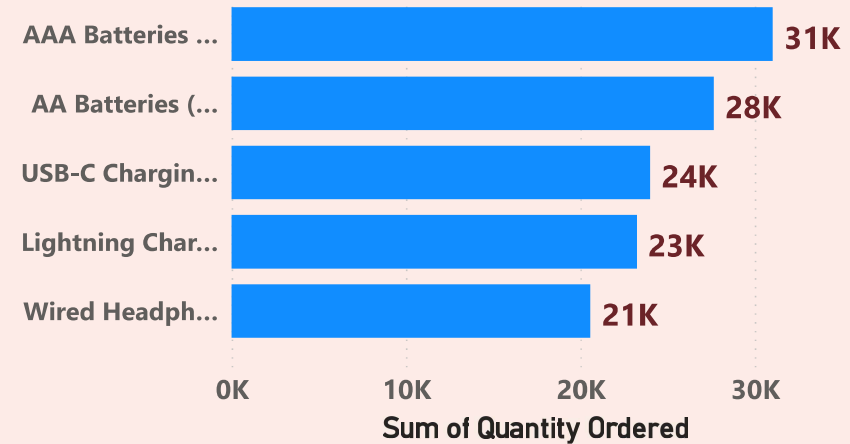
WeekDay

- ☐ Wedn...
- ☐ Tuesday
- ☐ Thurs...
- ☐ Sunday
- ☐ Saturd...
- ☐ Monday
- ☐ Friday

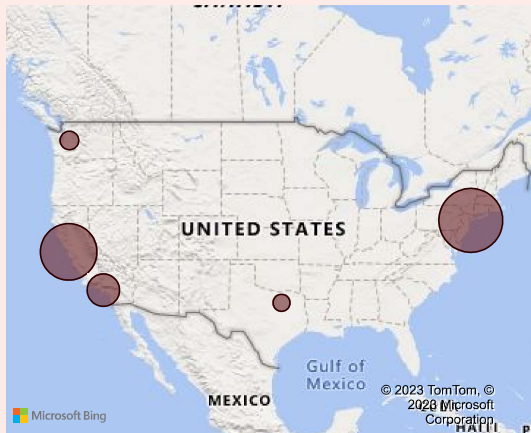
## Sales by Month



## Top 5 Best Selling Products



## Top 5 Cities by Sales



## Top 5 Products by Sales count

USB-C Charging Cable

Wired Headphones

Macbook Pro L...

ThinkPad Lap...

Vareebadd Phone