

# Credit Card Transaction Report

Revenue

55M

Total  
Interest

7.84M

Total TXN

45M

Txn Volume

656K

Q4

Q3

Q2

Q1

Week Start Date

All

Silver

Blue

Gold

Platinum

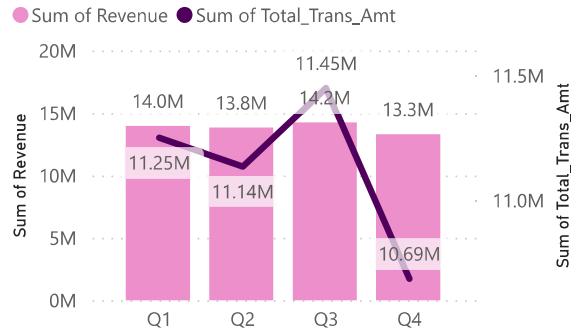
Medium

low

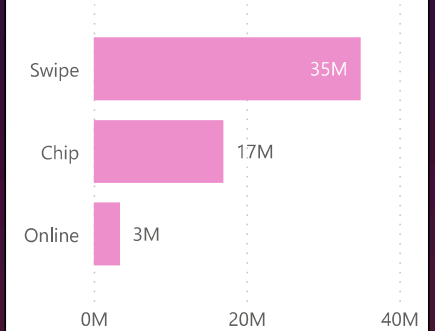
High

Card_Categor y	Sum of Revenue	Sum of Total_Trans_Amt	Sum of Interest_Earned
Platinum	1135608	953314	1,61,629.05
Gold	2454072	2024078	3,73,784.16
Silver	5586332	4586746	8,12,081.28
Blue	46139398	36957875	64,95,887.74
<b>Total</b>	<b>55315410</b>	<b>44522013</b>	<b>78,43,382.23</b>

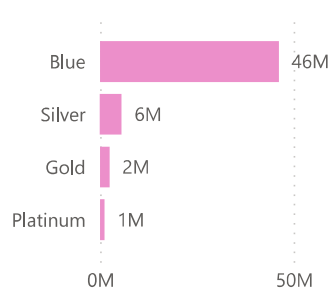
QTR Revenue and Total Trans Count



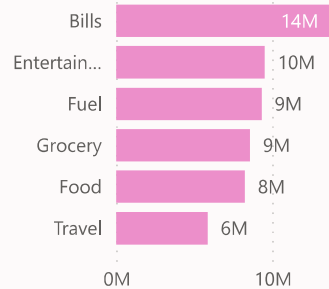
Sum of Revenue by Use Chip



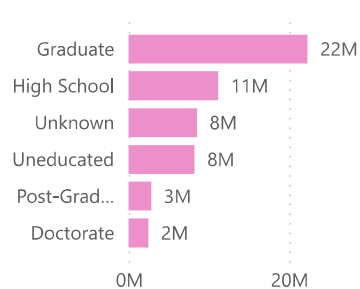
Sum of Revenue by Card\_Category



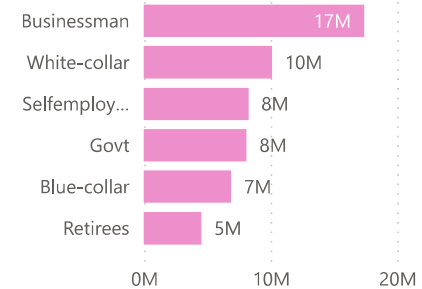
Sum of Revenue by Exp Type



Sum of Revenue by Education\_Level



Sum of Revenue by Customer\_Job



F

M