

CREDIT CARD TRANSACTION REPORT

Revenue
57M

Total Interest
8M

Transaction Amt
46M

Transaction Count
667K

Week Date

All

Q4

Q3

Q2

Q1

Gold

Silver

Blue

Platinum

Low

Mid

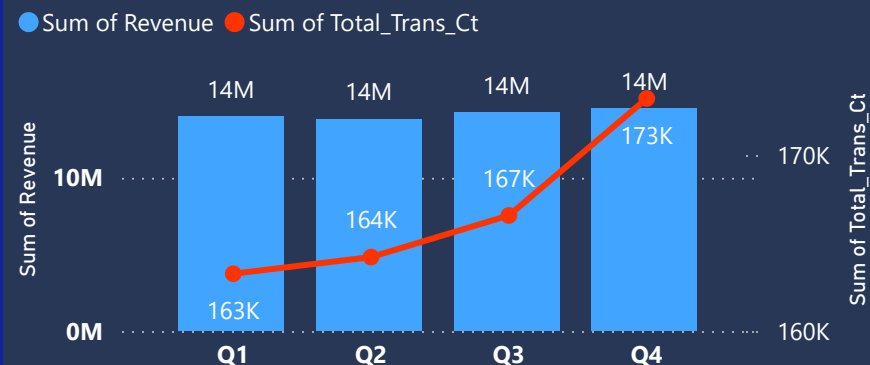
High

F

M

Card Category	Revenue	Total Transaction Amt	Interest Earned
Blue	47188612	37840749	66147
Silver	5659109	4647596	8219
Gold	2533682	2091362	3847
Platinum	1135608	953314	1616
Total	56517011	45533021	79824

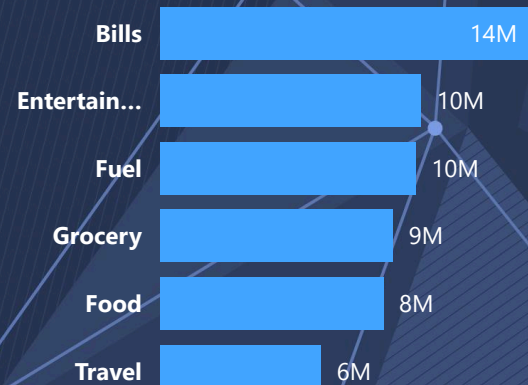
QTR Revenue and Total Trans Count



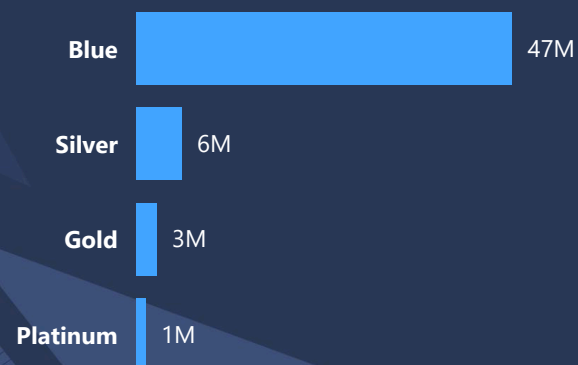
Revenue by Job Title



Revenue by Expenditure Type



Revenue by Card Category



Revenue by Education



Revenue by Job Title



CREDIT CARD CUSTOMERS REPORT

Revenue

57M

Total Interest

8M

Total Income

588M

Avg CSS

3.19

Week Date

All

Q4

Q3

Q2

Q1

Gold

Silver

Blue

Platinum

Swipe

Online

Chip

M

F

Customer_Job	Revenue	Sum of Income	Interest Earned
--------------	---------	---------------	-----------------

Businessman	17697472	190350431	2584604
-------------	----------	-----------	---------

White-collar	10283124	105618475	1464691
--------------	----------	-----------	---------

Selfemployeed	8542826	77659931	1141510
---------------	---------	----------	---------

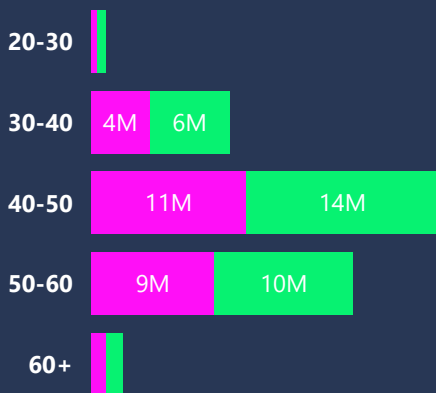
Govt	8335534	90834727	1182231
------	---------	----------	---------

Blue-collar	7040606	73516911	967751
-------------	---------	----------	--------

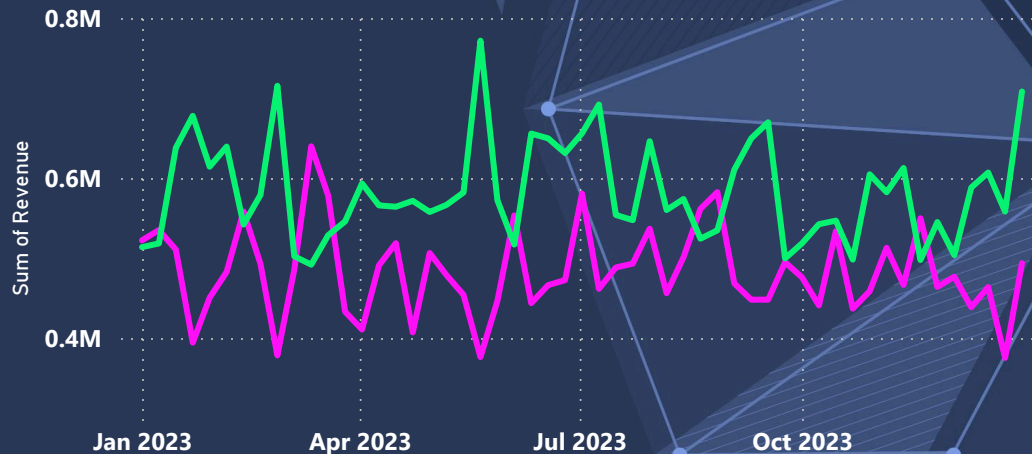
Retirees	4617448	49619308	641692
----------	---------	----------	--------

Total	56517011	587599783	7982480
-------	----------	-----------	---------


Revenue by AgeGroup



Revenue by Week



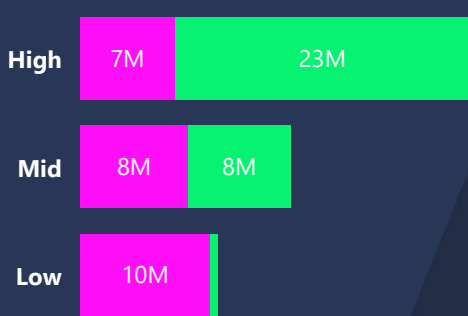
Top 5 Revenue by state



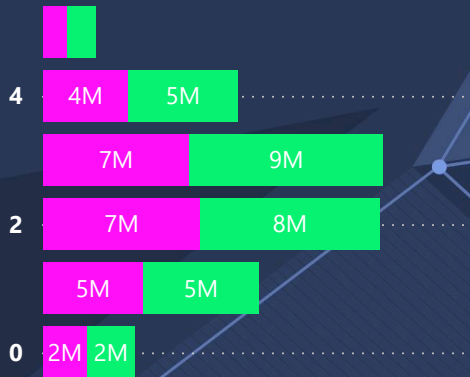
Revenue by Dependent



Revenue by Income



Revenue by Dependent



Revenue by Education

