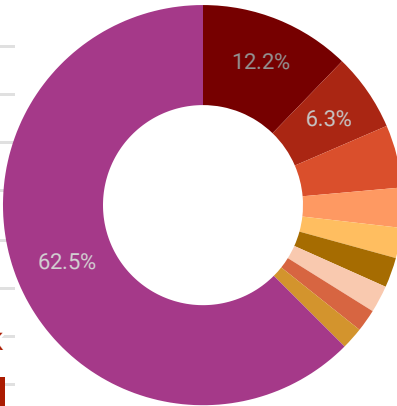
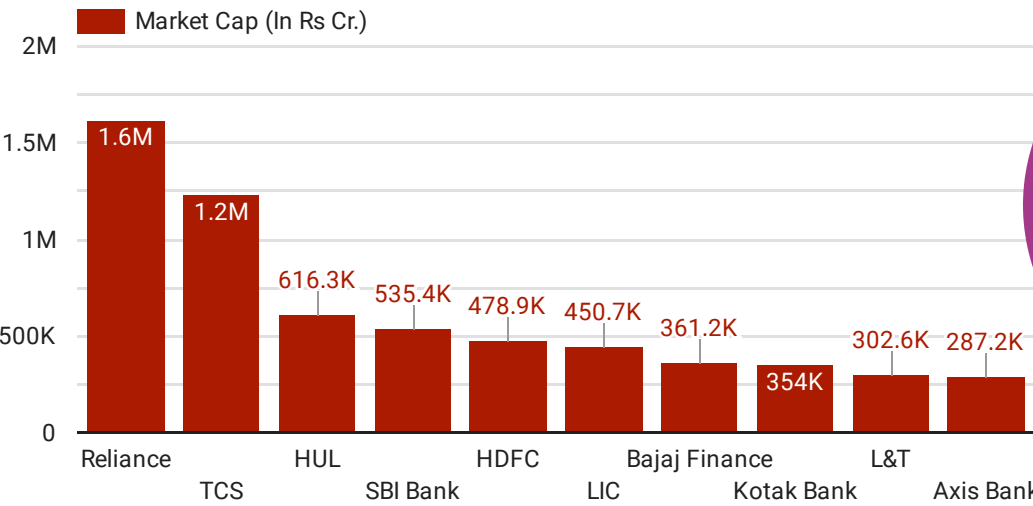


# Stock Market Tracking Analysis

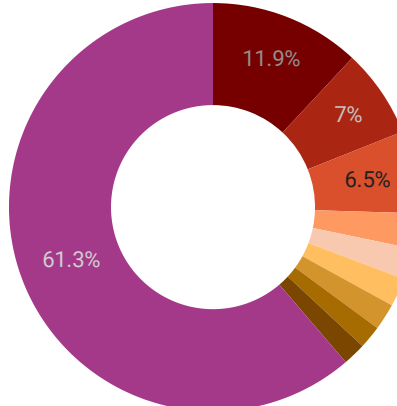
52 Week High  
444,228.17

Yesterday Closing Price  
340,108.95

Market Cap (In Rs Cr.)  
11,077,977.45

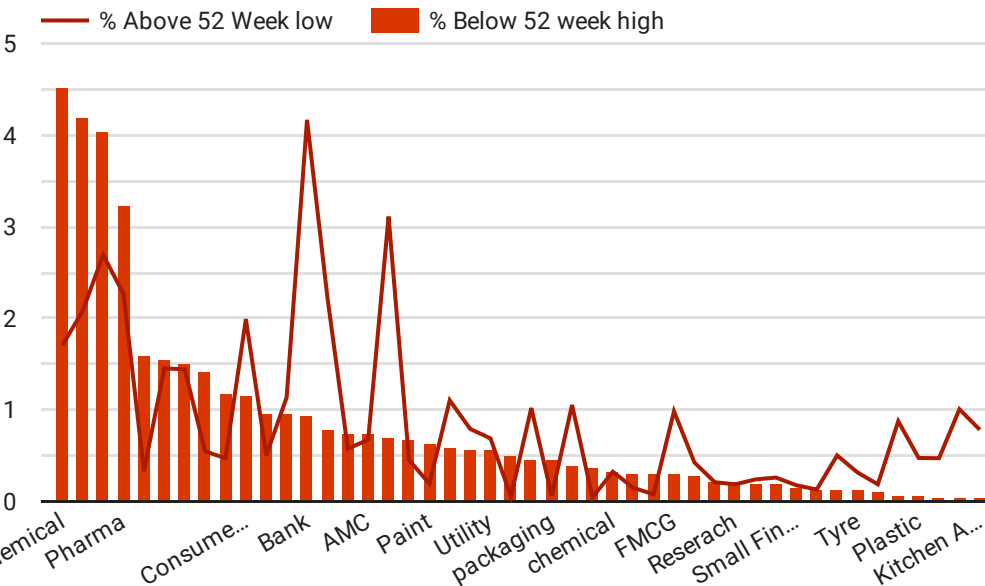
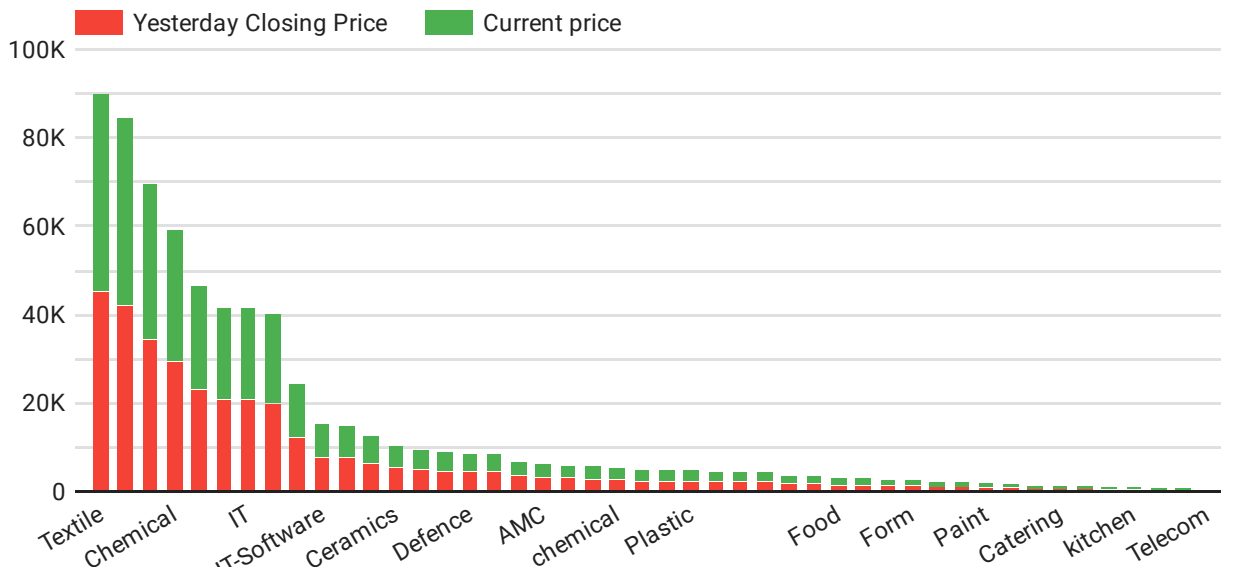


- Page Industries
- Shree Cement
- Abbott India
- Bharat Rasayan
- Atul Ltd
- Tata Elxsi
- Maruti Suzuki
- Bajaj Finance
- Ultratech Cement
- others



- Page Industries
- Shree Cement
- Abbott India
- Bharat Rasayan
- Maruti Suzuki
- Atul Ltd
- Ultratech Cement
- Tata Elxsi
- Hawkins Cooker
- others

Stock	52 Week High	52 Week Low	% Above 52 ...	% Below 52 ...
Page Indus...	54.3K	37.8K	0.06	0.26
Shree Ceme...	27.9K	17.9K	0.34	0.14
Abbott India	22.5K	15.5K	0.43	0.01
Bharat Ras...	14.4K	9.3K	0.02	0.34
Atul Ltd	10.9K	7.6K	0.01	0.29
Tata Elxsi	10.8K	5.7K	0.09	0.42
Maruti Suz...	9.8K	6.5K	0.29	0.13



NSE/BSE	Current price ▾	PE Ratio	% Change
1. PAGEIND			
2. SHREECEM			
3. ABBOTINDIA			
4. BOM:590021			
5. MARUTI			
6. BOM:500027			
7. ULTRACEMCO			
8. TATAELXSI			
9. BOM:500106			

## **Insights of the Stock Market Data :-**

1. Stock of Reliance and TCS have High stock compare to other.
2. The highest 52 week high is 95,954.35.
3. The average current price is 2,776.78.
4. The median PE ratio is 36.52.
5. The lowest 52 week low is 12.11.