


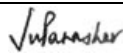




Joint Entrance Examination (Main) – 2024 Session 2 (April 2024)

Admit Card – Provisional

|  |  |                                   |  |   |
|--|--|-----------------------------------|--|---|
| Roll Number:   | RJ081210304  | Application Number:               | 240310094691   | <br><b>PIYUS KUMAR</b> |
| Candidate's Name:  | Piyus Kumar  | Father's Name:                    | Pradip Kumar   |   |
| Gender:  | Male   | Date of Birth:                    | 26-11-2006   |   |
| Category:  | Gen-EWS  | State of Eligibility:             | DELHI  |   |
| Person with Disability (PwD):  | No   | Scribe required:                  | NA   |   |
| <p>*Subject to the condition stipulated in the Guidelines dated 29.08.2018 for conducting written examinations for Persons with Benchmark Disabilities (as amended from time to time), a scribe shall be given, if so desired by a person with benchmark disabilities in the category of blindness, locomotor disability (both arms affected BA) and cerebral palsy. In the case of other categories of persons with benchmark disability, the provision of a scribe can be allowed on production of a certificate from the Chief Medical Officer/Civil Surgeon/Medical Superintendent of a Government Health Care Institution, to the effect that the person concerned has physical limitation to write, and scribe is essential to write the examination on his/her behalf. The PwBD Candidate can bring his/her own scribe or may avail the same from the examining body.</p> <p>#All the candidates with benchmark disability not availing the facility of scribe will be allowed compensatory/extra time of 20 minutes per hour of the examination.</p> |  |                                   |  |   |
| <br><b>RJ081210304</b>  |  | Candidate's Signature             |  |   |
| <b>Test Details</b>  |  |                                   |  |   |
| Applied For  | Paper 1: B.E./B.Tech   |                                   |  |   |
| Medium of Question Paper   | Date of Examination  | Shift                             | Timing of Test (IST)   |   |
| English  | 09-04-2024   | Shift 2                           | 3:00 P.M. to 6:00 P.M.   |   |
| <b>Test Centre Details</b>   |  |                                   |  |   |
| Reporting Time at Centre   | Shift 2: 01:20 P.M. - 02:30 P.M.(IST)  | Entry Gate Closing Time at Centre | Shift 2: 02:30 P.M.(IST)   |   |
| State of Test Centre   | Rajasthan  | City of Test Centre               | Kota   |   |
| Test Centre Code & Name  | 33035_196 & Digital Desk   |                                   |  |   |
| Address of Test Centre   | H-1-10,11, Computer IT Zone Road No.-4, Behind City Mall and Near Adhunik Gas Agency, Indraprastha Industrial Area, Kota, Rajasthan, India, 324005 |                                   |  |   |
| <br><b>Senior Director (Exams), NTA</b>   |  |                                   |  |   |

SELF DECLARATION (UNDERTAKING)

I, \_\_\_\_\_, resident of \_\_\_\_\_, do hereby, declare the following:

- I have read the Instructions, Guidelines, Information Bulletin, and Notices related to this examination available on the website <https://jeemain.nta.ac.in/> and [www.nta.ac.in](http://www.nta.ac.in)
- I have read the detailed "IMPORTANT INSTRUCTIONS for CANDIDATES" as given on Page 2, and I undertake to abide by the same.
- I have also read Important Advisory as given on Page 3.
- The candidates were advised to register through Digi Locker/ABC ID. Those candidates who did not register through the Digi Locker / ABC ID (or chose authentication through non-Aadhaar options), need to report early on the day of the examination (atleast 1 hour earlier) to get their Biometrics recorded at the Exam Centre.**


|  |  |   |
|--|--|---|
| Candidate's Photo<br>(Same as uploaded on Application Form to be affixed before reaching the Centre) | Candidate's left-hand thumb Impression<br>(To be affixed before reaching the Centre) | Candidate's Signature<br>(To be signed on the Day of Examination in presence of the Invigilator only) |
|--|--|---|

The above undertaking has to be filled up in advance before reaching the Centre, except for the candidate's signature which has to be affixed in the presence of the Invigilator.

Application Number : 240310094691

IP Address: 152.58.100.175

Date and Time: 31-03-2024 05:12:02




## Joint Entrance Examination (Main) – 2024 Session 2

### IMPORTANT INSTRUCTIONS FOR CANDIDATES

1. The candidate must reach the Centre at the time as indicated against Reporting/Entry time at the Centre, in the Admit Card
2. No Candidate should adopt any unfair means or indulge in any unfair examination practices. If any candidate is found indulging in any unfair means/unfair examination practices at any stage of examination, his/her candidature will be cancelled, and legal action will be taken including debarring in all future examinations conducted by NTA.
3. No candidate shall be permitted to enter after the Gate Closing Time.
4. No candidate shall be permitted to leave the Examination Room/ Hall before the end of the examination.
5. Upon completion of the examination, please wait for instructions from the Invigilator and do not get up from your seat until advised. The candidates will be permitted to move out, one at a time only.
6. All candidates are required to download and read carefully the Instructions given with the Admit Card and strictly adhere to them.
7. This Admit Card consists of four Pages - Page 1 contains the Centre details and Self Declaration (Undertaking), Page 2 has "Important instruction for candidates", and Page 3 has "Important Advisory", Page 4 is a Declaration from Non-Aadhar Candidates.
8. The Admit Card is provisional, subject to satisfying the eligibility conditions as given in the Information Bulletin.
9. Candidates are advised to verify the location of the test venue a day in advance so that they do not face any problems on the day of the test.
10. If religion/customs require you to wear specific attire, please visit the Centre early for thorough checking and mandatory frisking.
11. No Candidate would be allowed to enter the Examination Centre, without Admit Card and undertaking, Valid ID Proof, and proper frisking.
12. All the Examination Centres are under surveillance of CCTV and equipped with Jammers.
13. **Candidates will be permitted to carry only the following items with them into the examination venue:**
  - a. Personal transparent water bottle,
  - b. A simple transparent Ball Point Pen
  - c. Admit Card downloaded from NTA website (a clear printout on A4 size paper) duly filled in.
  - d. Additional 01 passport-size photograph for pasting on the Attendance Sheet
  - e. Original valid ID proof
14. Before reaching the Centre, candidates must enter the required details in the Self Declaration (Undertaking) in legible handwriting, paste the Photograph, and put a thumb impression at the appropriate place on the Admit Card. They should ensure that their Left-Hand Thumb Impression is clear and not smudged.
15. **Candidate must carry "Any one of the original and valid Photo Identification Proof issued by the Government" (must be original, valid, and non-expired) – School Identity Card/ PAN card/ Driving License/ Voter ID/ Passport/ Aadhaar Card (With photograph)/E-Aadhaar with photograph/ Ration Card with photograph/ Class 12 Board Admit Card with photograph/ Bank Passbook with Photograph. All other IDs/Photocopies of IDs even if attested/scanned photos of IDs in the mobile phone will NOT be considered valid ID Proof.**
16. PwD candidate who have physical limitation in writing may be allowed Compensatory/ Extra time of 20 minutes per hour of the examination, whether such candidate uses the facility of Scribe or not.
17. PwD candidates must bring a PwD certificate issued by the Competent Authority if claiming relaxation under the PwD category. The Scribe provided by the NTA must also carry his/ her own Self Declaration (Undertaking) regarding educational qualification, passport-size photograph, and valid government identity.
18. Please note that the examination will be held according to Indian Standard Time (IST) for all candidates, including those taking it at centers outside India.

19. For Drawing Test—Part III of B.Arch., the candidate must bring their own Geometry Box Set, Pencils, Erasers, and Colour Pencils or Crayons. The Candidates are  
not allowed to use watercolours on Drawing Sheet.
20. Candidates are NOT allowed to carry any other personal belongings, including electronic devices, or mobile phones to the Examination Centre.  
Examination  
Officials will not be responsible for the safekeeping of personal belongings and there will be no facility.
21. Shoes/footwear with thick soles and garments with large buttons are NOT permitted.
22. If a candidate goes for bio-break /toilet, he/she should undergo the mandatory frisking and biometric again.
23. Apart from the biometric attendance and frisking at entry, candidates will be frisked and biometric attendance will be taken again on entry from bio-break/toilets  
break.
24. Blank paper sheets for rough work will be provided in the examination Hall/Room. Candidates must write their name and Roll Number at the top of each of the  
sheet(s) and must drop the sheet/s in the designated drop box without fail, before leaving the Examination Hall/Room. Failures to do so may result in a non-evaluation of your answers.
25. Duly filled in Admit Crd must be dropped in the designated Drop Box while leaving the Examination Hall/Room. Failures to do so may result in a non-evaluation of  
your answers.
26. The candidate should ensure that the Question Paper available on the computer screen is as per his/her opted subject/medium indicated in the Admit Card. In case  
the subject/medium of the Question Paper is other than his/her opted subject/medium, the same may be brought to the notice of the Invigilator concerned.
27. If at any stage, it is found that the candidate has submitted multiple applications, his/her candidature will be cancelled, and legal action will be taken including  
debaring in all future examinations conducted by NTA.
28. Candidates are advised to check updates on NTA's website, i.e., [www.nta.ac.in](http://www.nta.ac.in) / <https://jeemain.nta.ac.in/> regularly. They should also check their mailbox on the  
registered-mail address and SMS in their registered Mobile No. for the latest updates and information regarding the exam.
29. For any clarification/assistance, you can write to NTA at [jeemain@nta.ac.in](mailto:jeemain@nta.ac.in) or call at Helpline number **011 – 40759000, 69227700**.
- Application Number : 240310094691      IP Address: 152.58.100.175      Date and Time: 31-03-2024 05:12:02



## Joint Entrance Examination (Main) – 2024 Session 2

### IMPORTANT ADVISORY

Dear Candidates,

**"We wish you all the best for your examination"**

The main purpose of this **Advisory** is to make you aware that the National Testing Agency aims to conduct fair and transparent examinations so that deserving candidates only get the right admissions or jobs. Therefore, it is advisable to refrain from using any Unfair means practices to gain any unfair advantage over other candidates.

#### 1. Kindly note that in many cases;

- Candidature has been cancelled and candidates have been debarred for 3 years from appearing in the exams.
- Criminal proceedings have been initiated in many cases where the candidates have tried to cheat/impersonate/adopt malpractices.
- Strict action has also been taken including CBI Inquiry against the wrong-doers.

#### 2. Over the past few years, NTA has deployed many modern technologies to detect different types of malpractices. NTA has a mechanism to;

- Analyze the responses of the treated group with respect to cheating behaviour associated with the exam by observational data, interesting statistical approaches, etc.
- We use a non-intrusive technology to identify collaboration, we analyze the question attempting logs to identify suspicious similarities between submitted responses. NTA also reviews candidate exam logs to identify abnormal answering behaviours and CCTV recordings of such candidates are analyzed to confirm malpractice with evidence.
- Analyze the behaviour of students who passed their answers to other candidates as opposed to candidates who received these answers.
- Use of technologies to reveal cheating behaviour, even after the exams, to reveal the cheating occurrence
- Catch the likely cheaters through Artificial Intelligence-based tools.
- We focus on cheating in the form of seeking outside help during the exam and catch hold on this by implying various technologies/tools. The examination centres are continuously being monitored through artificial-enabled systems.

3. It is crucial that you carefully read the following points to avoid facing any action;

- (i) Use of electronic devices (including communication tools and accessories) or stationery materials (including bits of paper) not relevant for the said examination is strictly prohibited.
- (ii) Candidates should upload their recent and clearly visible images during the application process. Candidates who have uploaded poor-quality photographs or not his/her own photograph will be stopped at the gate.
- (iii) NTA scrutinizes every candidate trying to appear more than once by submitting multiple application forms.
- (iv) Candidates are strictly advised to occupy only the seats allocated to them.
- (v) Candidates are advised not to move during the exam including talking/peeping or assisting others in the exam).
- (vi) If a candidate goes for bio-break /toilet, he/she should undergo the mandatory frisking and biometric again.
- (vii) Apart from the biometric attendance and frisking at entry, candidates will be frisked and biometric attendance will be taken again on entry from bio-break/toilets break.
- (viii) Documents in relation to examination viz. admit card, rank letter, self-declaration, etc. are subject to verification for any manipulation and fabrication.
- (ix) Candidates should not create obstacles in the smooth and fair conduct of the examination.
- (x) Scribe accompanying the Person with Disability (PwD) should not solve the questions. The scribe must mark the response chosen by the candidate only. It shall also be ensured that the qualification of the scribe/ Passage Dictator should not be more than the minimum qualification criteria of the examination. However, the qualification of the scribe /Passage Dictator should be matriculated or above.

**"NTA wishes the best for your future, please don't indulge in any malpractice".**



RJ081210304

Application Number : 240310094691

IP Address: 152.58.100.175

Date and Time: 31-03-2024 05:12:02



**Department of Higher Education**  
Ministry of Education  
Government of India



**राष्ट्रीय परीक्षा एजेंसी**  
**National Testing Agency**  
Excellence in Assessment

**Declaration from Non-AADHAAR Candidate**

To  
The Senior Director  
National Testing Agency  
Okhla, Delhi - 110020

Subject – Declaration regarding **JEE (Main) – 2024 Session 2 (April 2024)** Examination- reg.

Dear Ma'am,

I hereby declare that I am ..... S/O  
(Father)

..... and (Mother) .....

declare

that my candidature for this examination is genuine and all the details filled in online application form are valid as per my knowledge.

The image uploaded on my application form does not match my face due to the following reasons (please tick the appropriate option below):

- ☐ Blank Image uploaded with the Application form.
- ☐ Poor quality of image uploaded with the Application form.
- ☐ Incorrect image uploaded with the Application form.
- ☐ Others

Application Id ..... and Roll No .....

Yours Sincerely  
Candidate's name .....  
Govt Id Proof Type: - ..... Govt. ID No - .....  
Date - .....Shift No. - .....

Signature of Candidate

Remarks by NTA officials (if candidate found suspicious), tick one of the below options:

- ☐ Candidate does not have AADHAAR card.
- ☐ Candidate AADHAAR card is not verified
- .....
- ☐ Signature of NTA Observer / Deputy Observer: .....
- ☐ Mobile Number of NTA Observer / Deputy Observer: .....
- ☐ Copy of Govt. Id proof type taken from candidate: .....