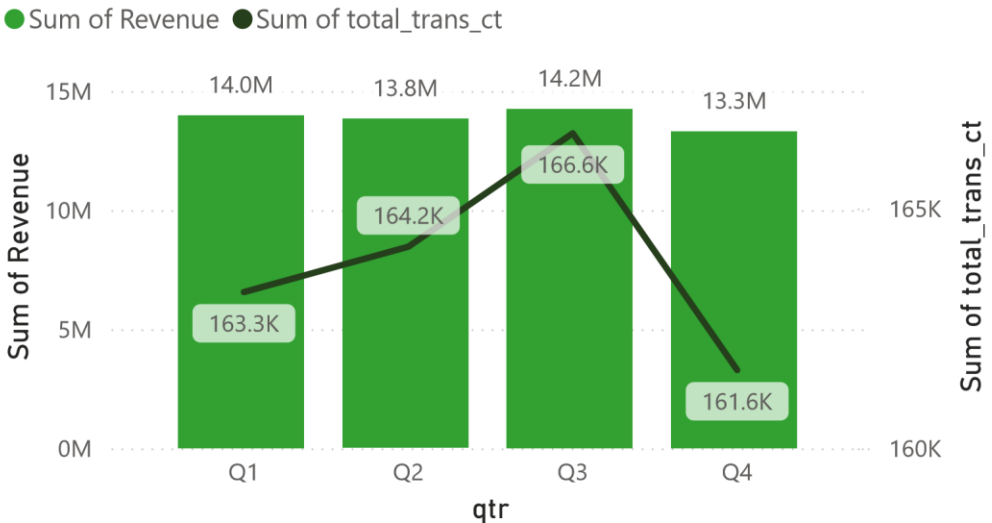


CREDIT CARD TRANSACTION REPORT

Quarterly Revenue and Transactions



Q4Q3Q2Q1

F

M

week\_start\_date

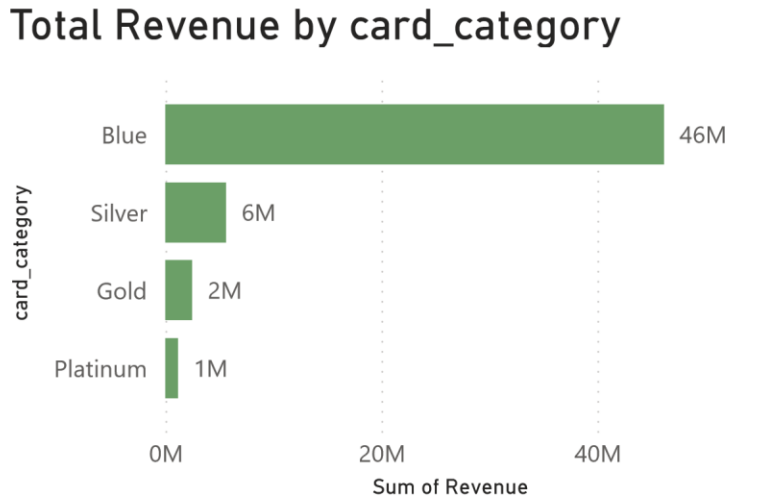
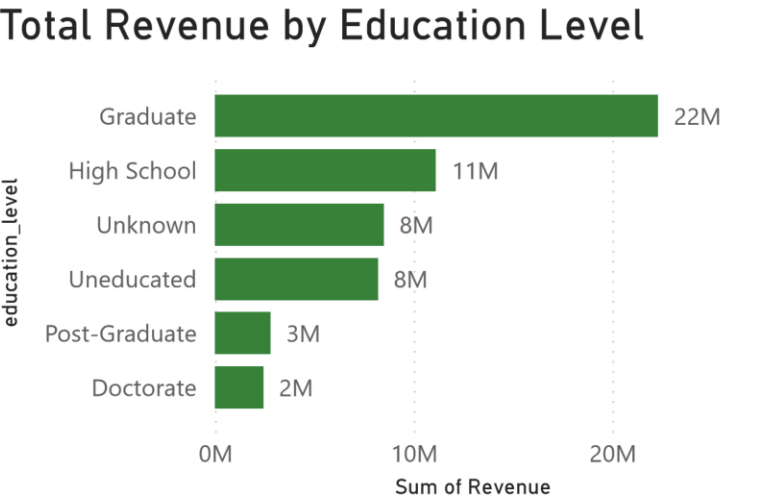
All

SilverBlueGoldPlati...

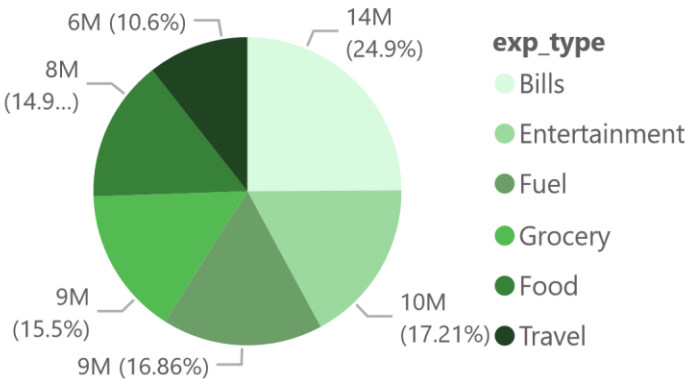
Mediu...

Low Inc...

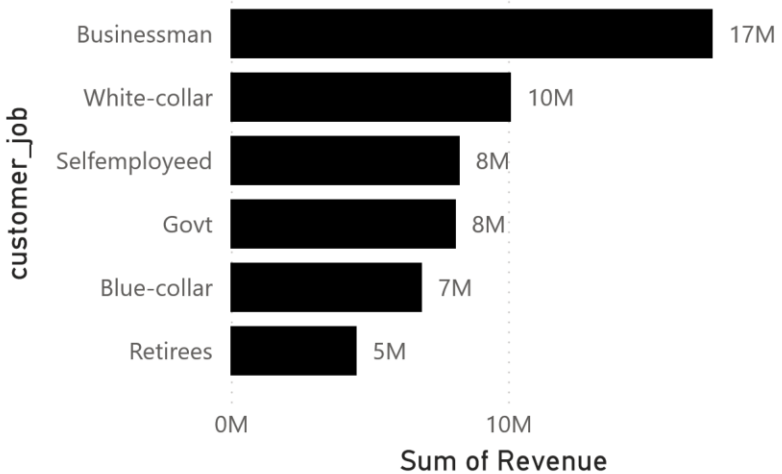
High In...



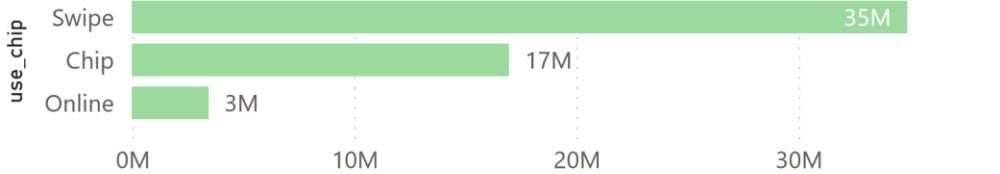
Total Revenue by expense\_type



Total Revenue by customer\_job



Total Revenue by use\_chip



card_category	Sum of Revenue	Sum of total_trans_amt	Sum of interest_earned
Blue	46139398	36957875	6495887.7
Silver	5586332	4586746	812081.3
Gold	2454072	2024078	373784.2
Platinum	1135608	953314	161629.1
Total	55315410	44522013	7843382.2

TOTAL REVENUE

55M

TOTAL INTEREST

7.8M

TOTAL AMOUNT

45M

COUNT OF TRANSACTIONS

656K

CREDIT CARD CUSTOMER REPORT

week\_start\_date

All

Q4

Q3

Q2

Q1

Silver

Blue

Gold

Platinum

F

M

Medium Income

Low Income

High Income

TOTAL REVENUE

55M

TOTAL INTEREST

7.8M

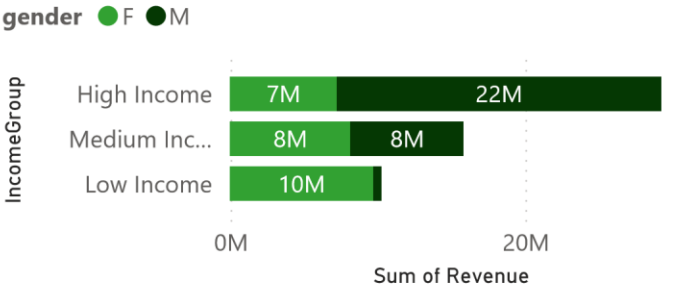
TOTAL CONSUMER INCOME

576M

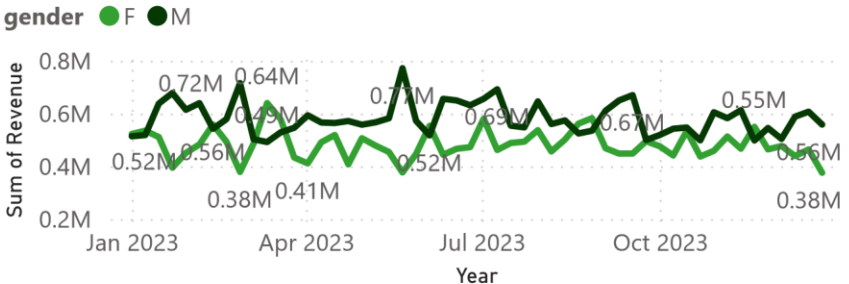
AVG CONSUMER SATISFACTION

3.19

Sum of Revenue by IncomeGroup and gender

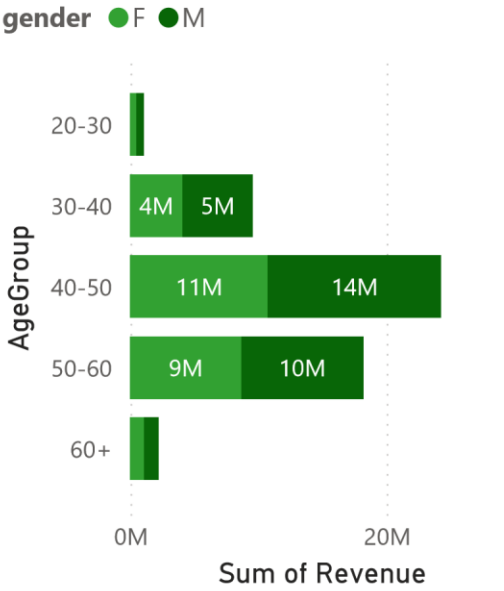


Sum of Revenue by Year, Quarter, Month, Day and gender

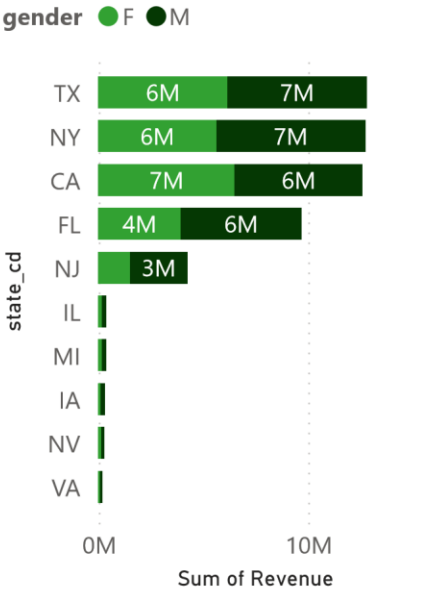


customer_job	Sum of Revenue	Sum of total_trans_amt	Sum of income
Businessman	17387832	14285412	186959919
White-collar	10114656	8221742	103930055
Govt	8111701	6507875	88773989
Selfemployed	8261758	6395026	75313288
Blue-collar	6904279	5488838	72262158
Retirees	4535184	3623120	48675030
Total	55315410	44522013	575914439

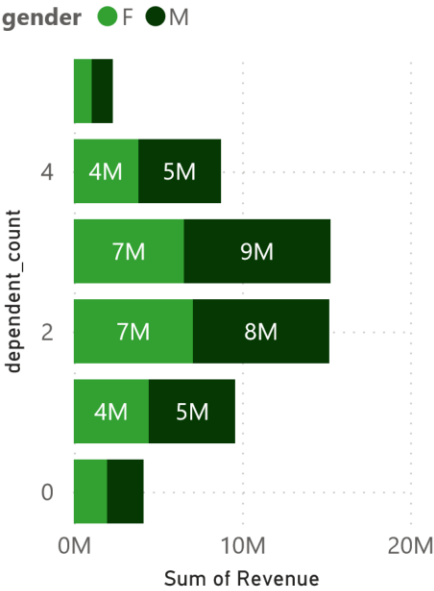
Sum of Revenue by AgeGroup and gender



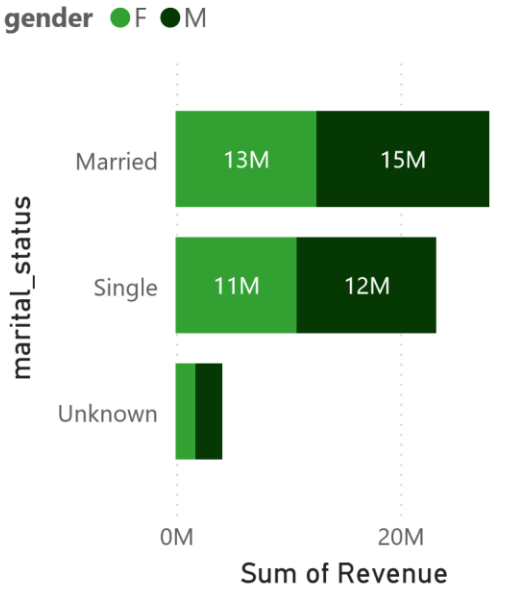
Sum of Revenue by state\_cd and gender



Sum of Revenue by dependent\_count and gender



Sum of Revenue by marital\_status and gender



Sum of Revenue by education\_level and gender

