



HEALTHCARE DATASET ANALYTICAL REPORT

BILLING AMOUNT (TOTAL)

1.42bn

TOTAL PATIENT

56K

AVERAGE COST PER
PATIENT

35.23K

YEAR

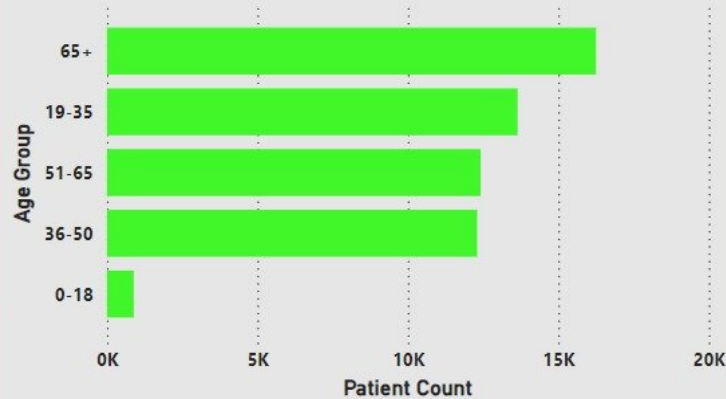
All



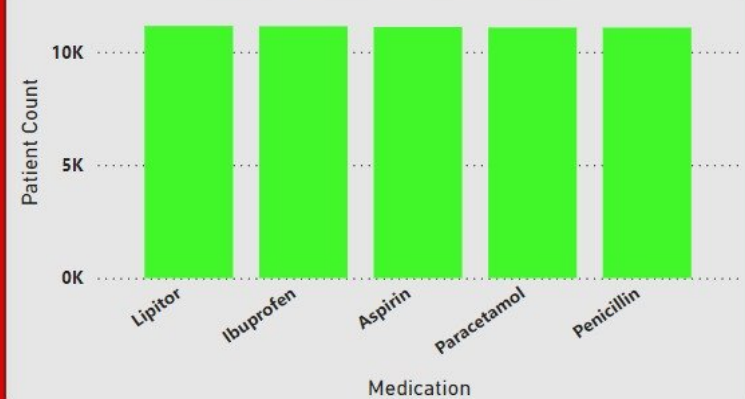
ADMISSION TYPE

- ☐ Elective
- ☐ Emergency
- ☐ Urgent

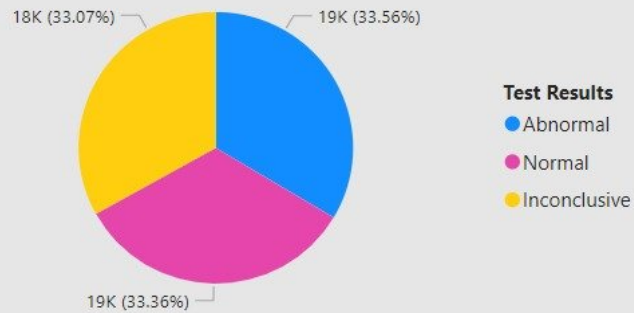
PATIENT COUNT BY AGE GROUP



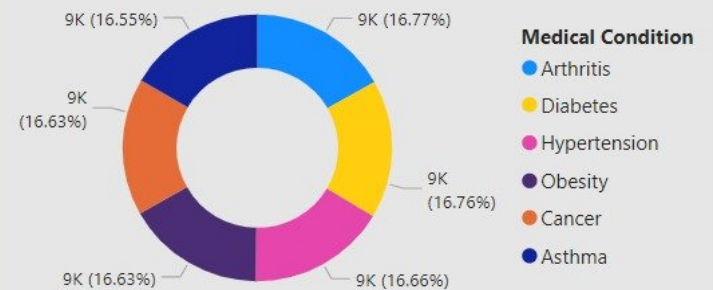
PATIENT COUNT BY MEDICATIONS



PATIENT COUNT BY TEST RESULTS



PATIENT COUNT BY MEDICAL CONDITION





HEALTHCARE DATASET ANALYTICAL REPORT

TOTAL ADMISSIONS

55K

AVERAGE COST PER PATIENT

35.23K

YEAR

All

GENDER

☐ Female

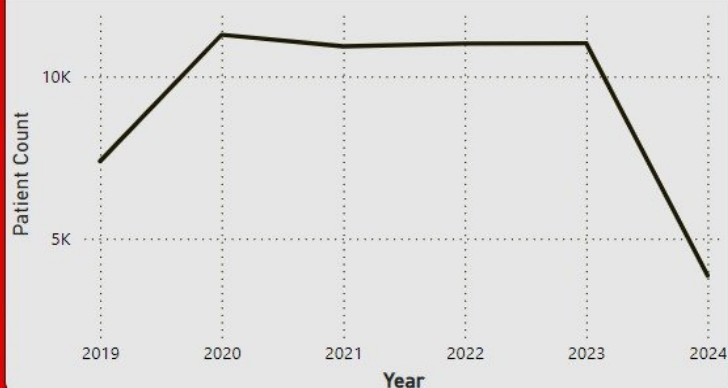
☐ Male

AGE

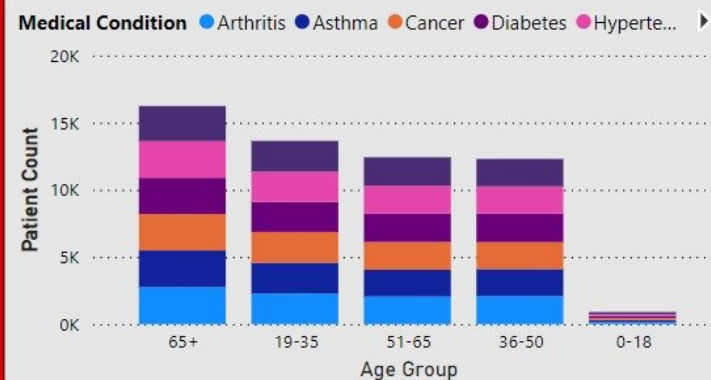
13

88

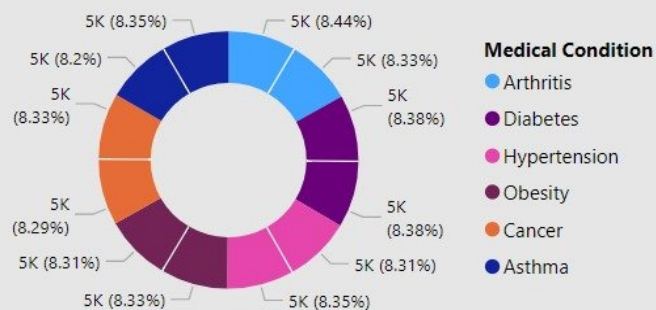
PATIENT COUNT OVER THE YEARS



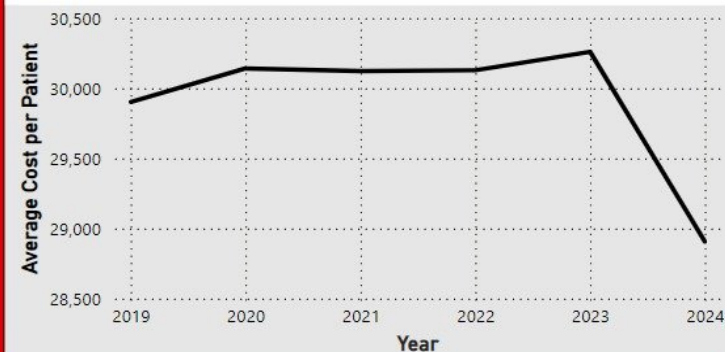
PATIENT COUNT BY AGE GROUP AND MEDICAL CONDITION



PATIENT COUNT BY GENDER AND MEDICAL CONDITION



AVERAGE COST PER PATIENT OVER THE YEARS





HEALTHCARE DATASET ANALYTICAL REPORT

TOTAL INSURANCE PROVIDER

5

TOTAL PATIENT

56K

BILLING AMOUNT (TOTAL)

1.42bn

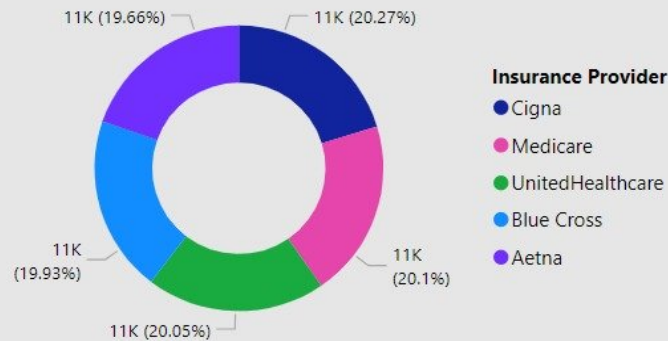
BLOOD TYPE COUNT

8

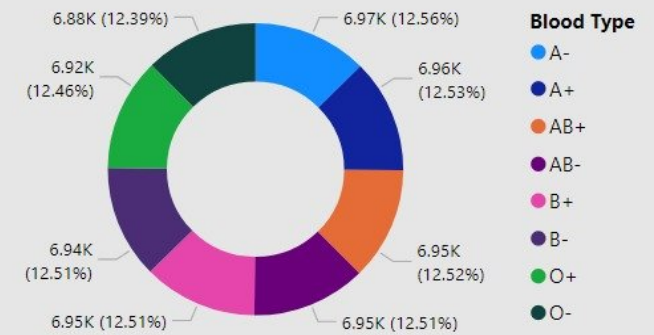
BLOOD TYPE

- ☐ Select all
- ☐ A-
- ☐ A+

PATIENT COUNT BY INSURANCE PROVIDER



COUNT OF PATIENT BY BLOOD TYPE



TOTAL BILLING AMOUNT BY EACH INSURANCE PROVIDER

Insurance Provider	Billing Amount
Aetna	27,88,63,102.95
Blue Cross	28,32,54,294.21
Cigna	28,71,39,345.27
Medicare	28,57,20,758.13
UnitedHealthcare	28,24,54,542.84
Total	1,41,74,32,043.39

TOTAL ADMISSIONS BY INSURANCE PROVIDER

