

Sample Superstore Dataset Analysis

- by Pritam

New York City

City - Highest Sales

Technology

Category - Highest Sales

2.30M

Total Sales

Category, Sub-Cat...

All

State

All

Region

All

Segment

All

Month

All

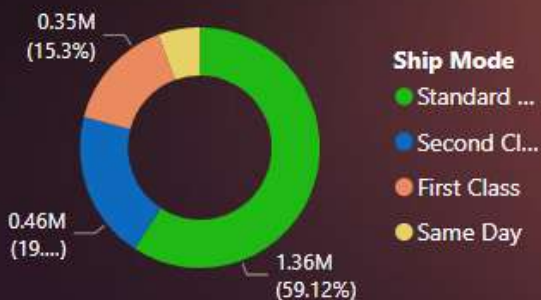
Year

All

Ship Mode

All

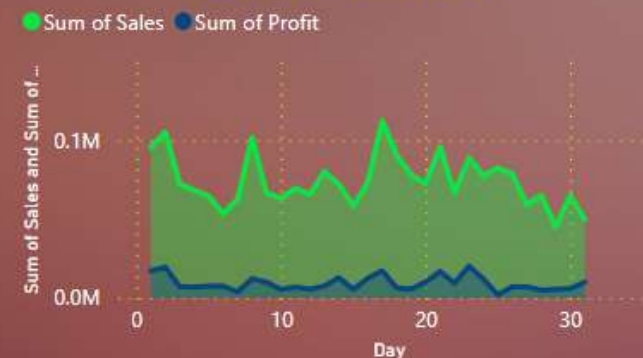
Sales by Ship Mode




Profit by State



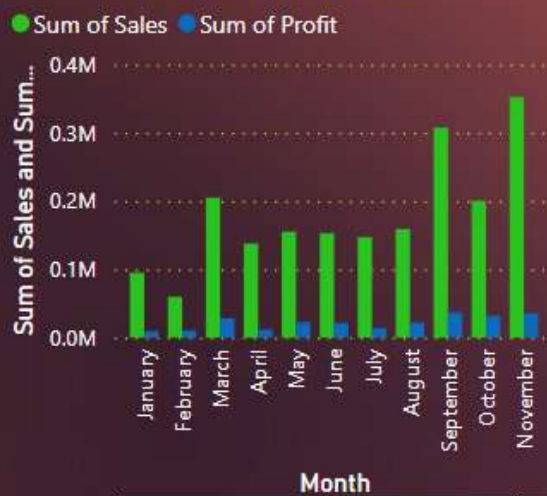
Sales and Profit by Day



Sales and Profit by Category and Sub-Category



Sales and Profit by Month



Sales

Profit

Discount

Sales by Region

