

Stock Dataset Analysis by Pritam

Market Cap Groups
(All)

Sub-Sector
(All)

Name
(All)

Market Cap Groups

- Large Cap
- Mid Cap
- Small Cap

Measure Names

- DII Holding Change (in...)
- MF Holding Change (in...)
- FII Holding Change (in...)

Average DII Holding Change

-0.01%

Average FII Holding Change

-0.03%

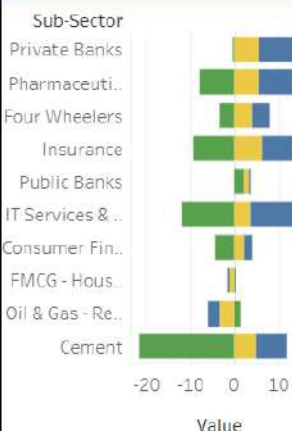
Average MF Holding Change

0.02%

Average Promoter Holding Change

-0.27%

Top 10 Large-Cap Sub-Sectors by
Changes in DII, FII, MF (in %)



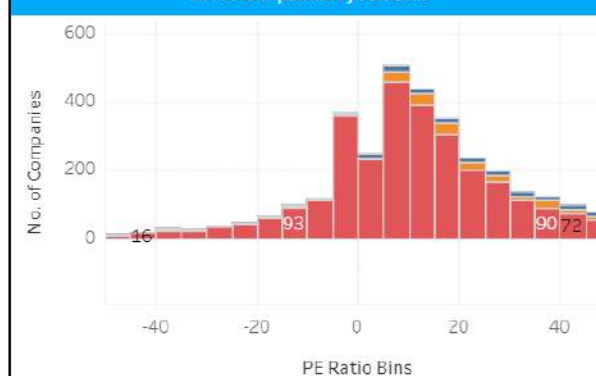
Top 10 Sub-Sectors by Market Cap and 5 yr Historical Growth Rate



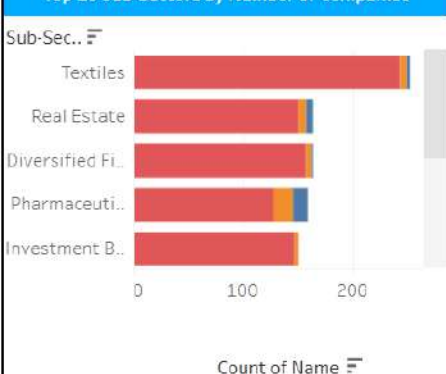
Top 10 Large-Cap Sub-Sectors by Change in Promoter Holding (in %)



No. of Companies by PE Ratio



Top 10 Sub-Sectors by Number of Companies



Top 10 Companies by Percentage Upside (Large-Cap)

Name	Percentage Upside
HDFC Bank Ltd	39.92
State Bank of India	36.91
Housing Development Finance Corporat..	34.61
Infosys Ltd	33.71
ICICI Bank Ltd	27.18
Bharti Airtel Ltd	22.38
Life Insurance Corporation Of India	20.86
Tata Consultancy Services Ltd	15.71
Hindustan Unilever Ltd	8.26
Reliance Industries Ltd	2.45

Top 10 Companies by No. of Analysts with "Buy" Recommendation (Large-Cap)

Name	No. of analysts with "Buy"
State Bank of India	44
ICICI Bank Ltd	44
Infosys Ltd	37
HDFC Bank Ltd	36
Hindustan Unilever Ltd	28
Bharti Airtel Ltd	28
Reliance Industries Ltd	23
Kotak Mahindra Bank Ltd	23

Top 20 Large-Cap Companies by Percentage of "Buy" Record

