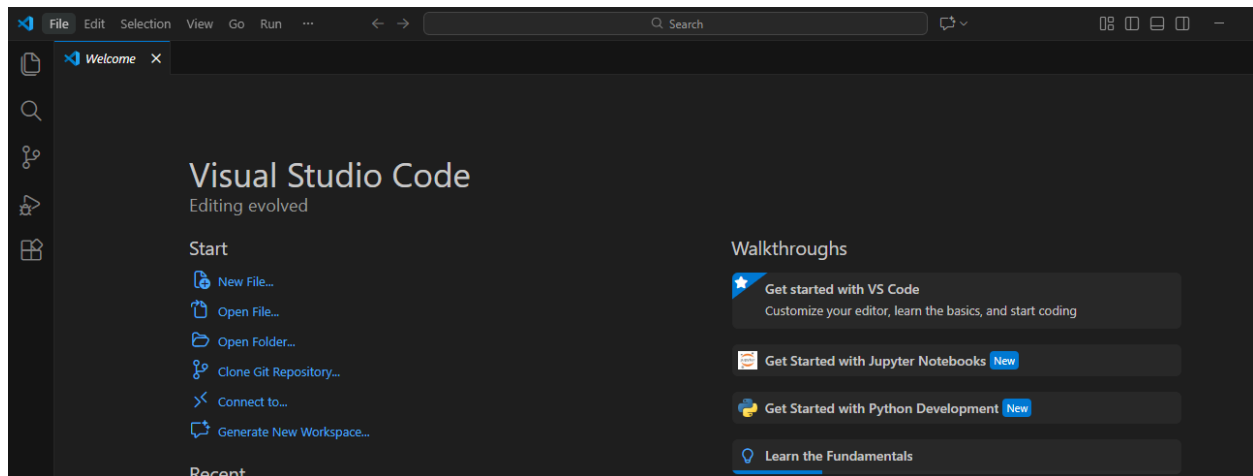


Name : Pritee Kamble

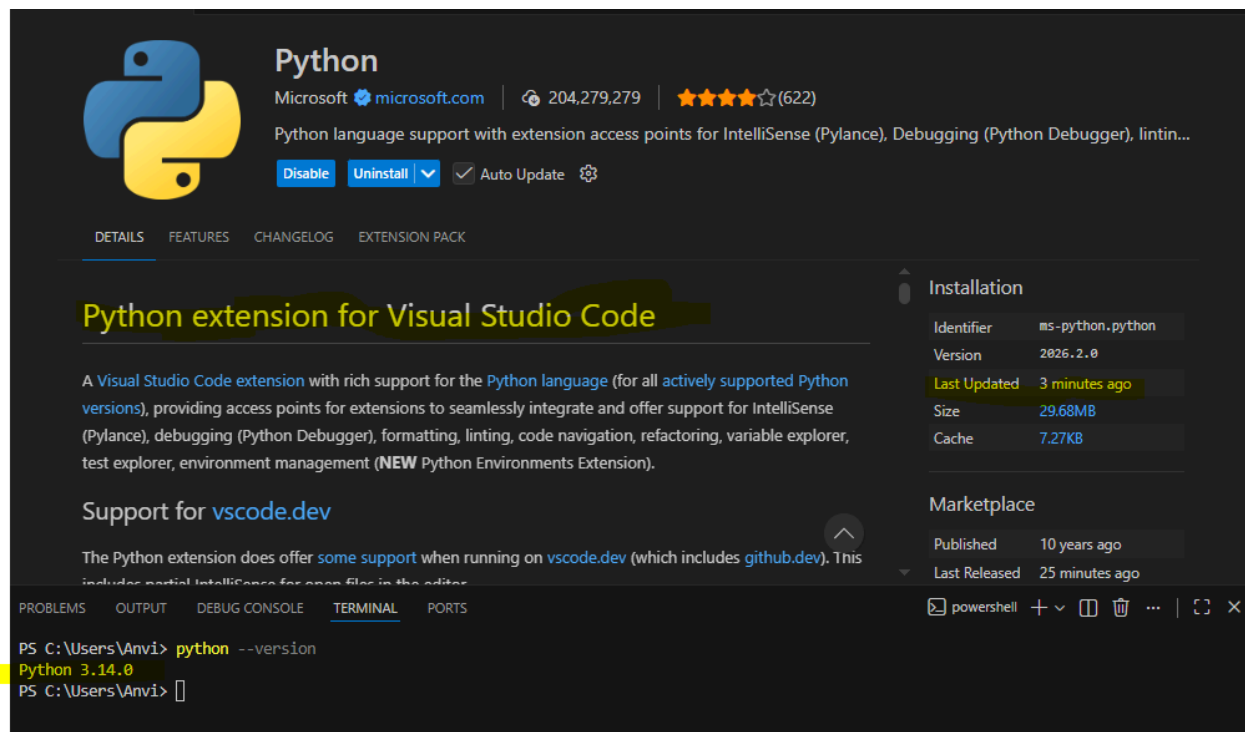
Date : 17/02/2026

Assignment : AI Developer Environment Setup Challenge









Step 1: Install VS Code



Step 2: Install Python Extension



Step 3: Create Project Folders

Search Results in Documents			AI_projects
	AI_Projects Date modified: 17-02-2026 20:18	C:\Users\Anvi\Documents	
	Datasets Date modified: 17-02-2026 20:20	C:\Users\Anvi\Documents\AI_Projects\Resources	
	Notes Date modified: 17-02-2026 20:20	C:\Users\Anvi\Documents\AI_Projects\Resources	
	Resources Date modified: 17-02-2026 20:20	C:\Users\Anvi\Documents\AI_Projects	
	Projects Date modified: 17-02-2026 20:19	C:\Users\Anvi\Documents\AI_Projects	
	Week3_DeepLearning Date modified: 17-02-2026 20:19	C:\Users\Anvi\Documents\AI_Projects	
	Week2_MachineLearning Date modified: 17-02-2026 20:18	C:\Users\Anvi\Documents\AI_Projects	
	Week1_Fundamentals Date modified: 17-02-2026 20:18	C:\Users\Anvi\Documents\AI_Projects	

Step 4: Open Project in VS Code

