

Years

2019

2020

Quarter

QTR 1

QTR 2

QTR 3

Rank

Store 1

Store 2

40.77M

Total revenue

106.18K

Average revenue

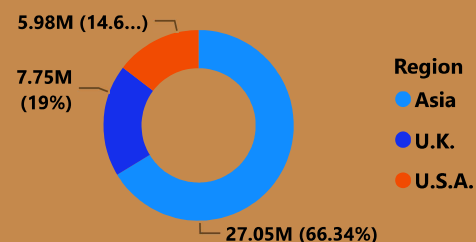
384

total country

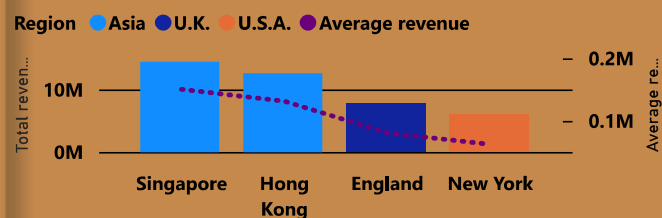
384

Total transection

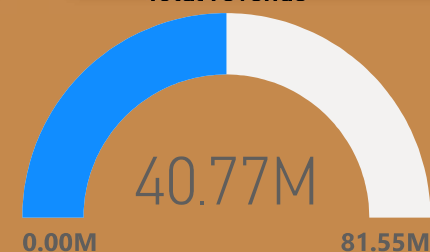
Total revenue by Region



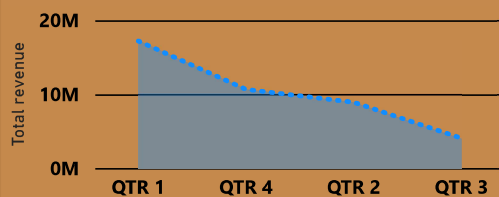
Total revenue and Average revenue by Country and Region



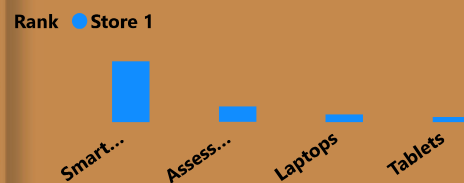
Total revenue



Total revenue by Quarter



Total revenue by Products and Rank



Sales Reps	Total transaction	Total revenue	Average revenue
Andrew T.	96	1,44,39,469.58	1,50,411.14
Bryan K.	96	59,76,563.25	62,255.87
Jansen B.	96	77,47,343.68	80,701.50
Louis N.	96	1,26,09,717.81	1,31,351.23
Total	384	4,07,73,094.31	1,06,179.93

Total revenue and Average revenue by Month

