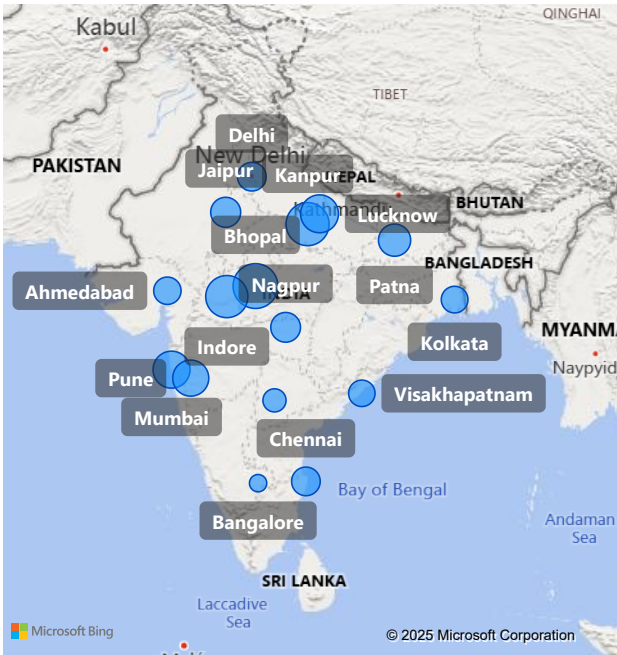


# OVERVIEW

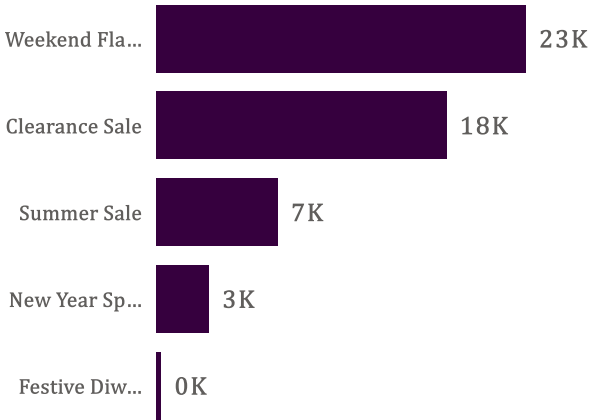
Sales by City



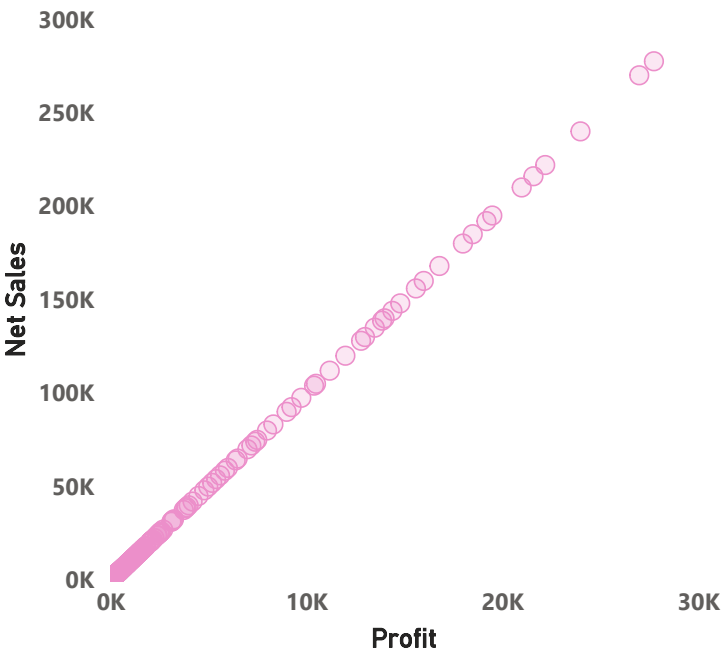
3510

Number of Orders

Average Discount by Promotion Categories

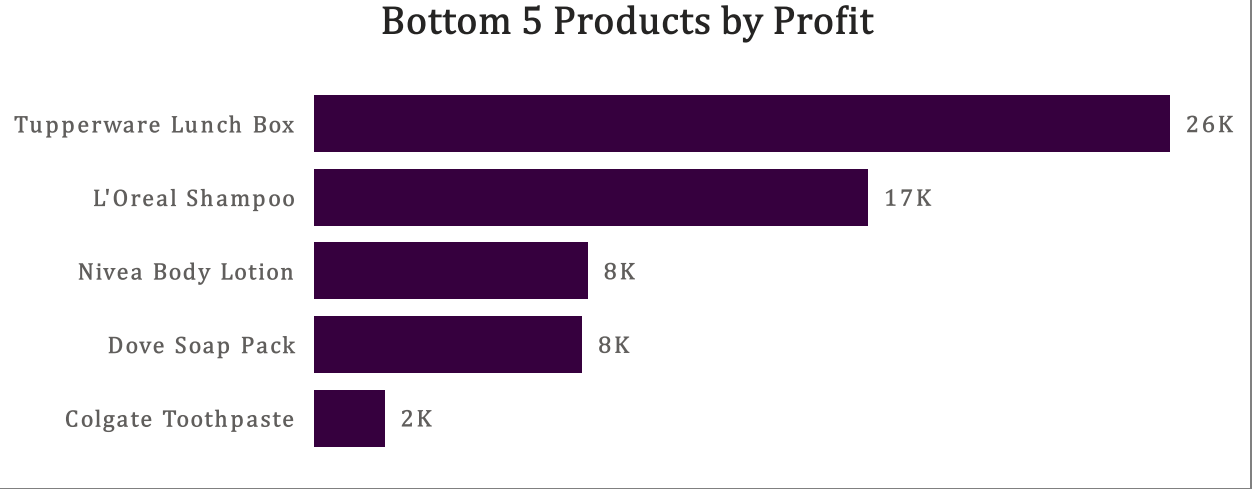
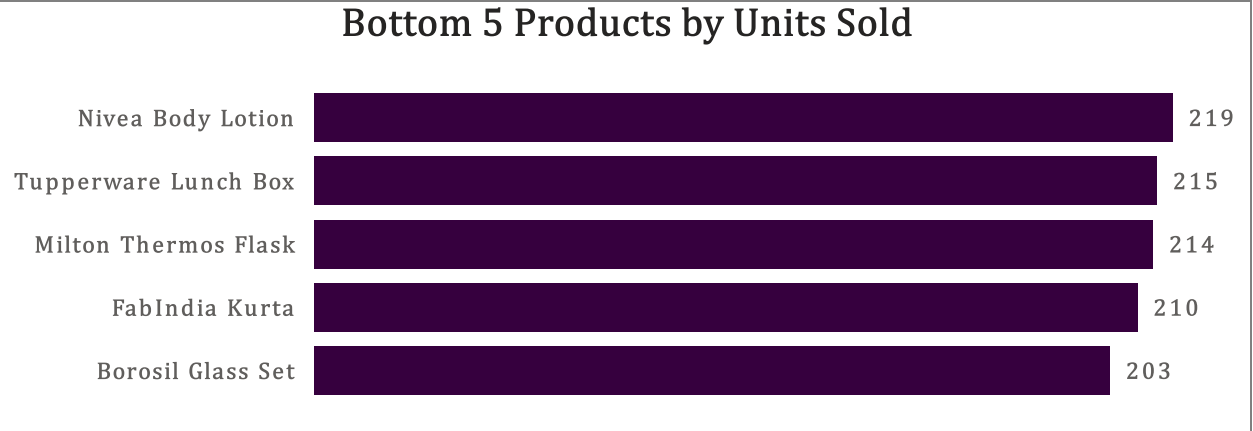
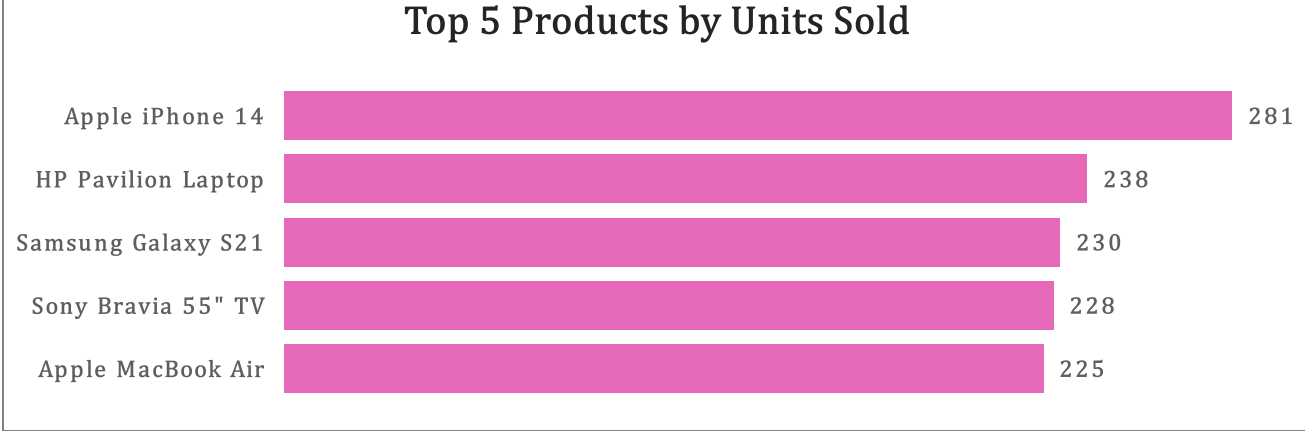
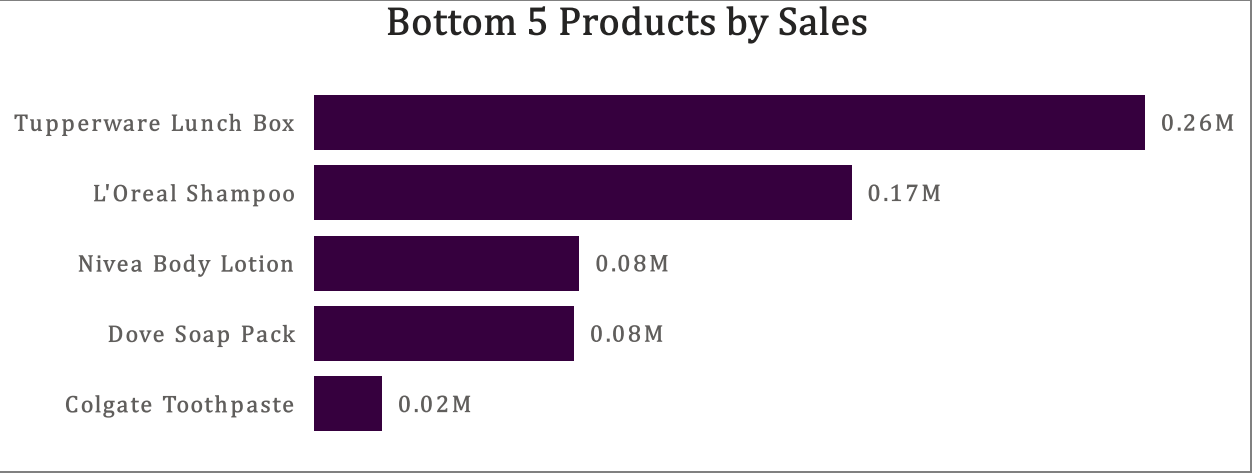
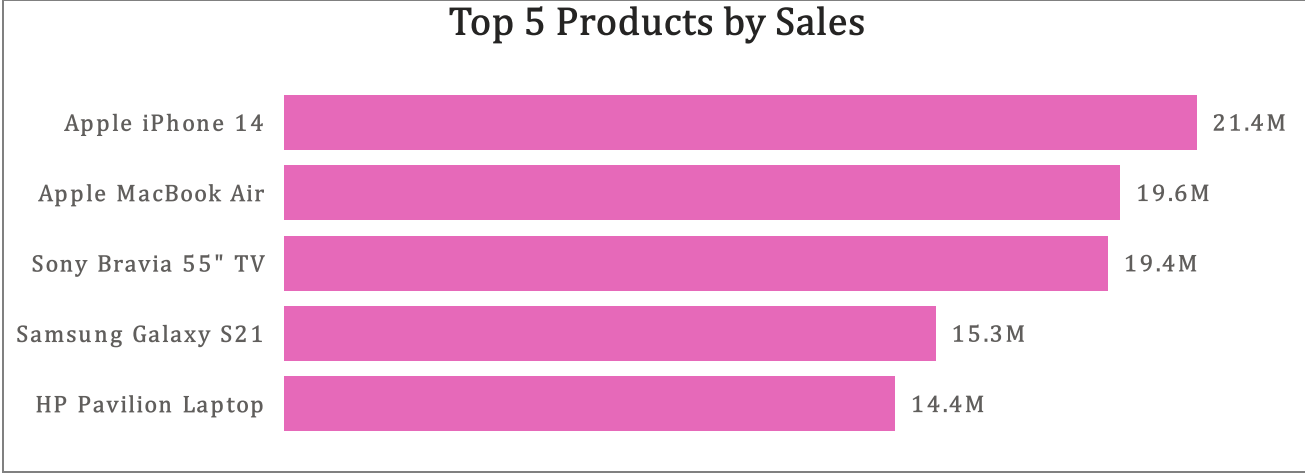


SALES VS PROFIT



Sales Trend by Period





Date Filter 1



01-01-2020



17-11-2020



Date Filter 2



24-08-2022

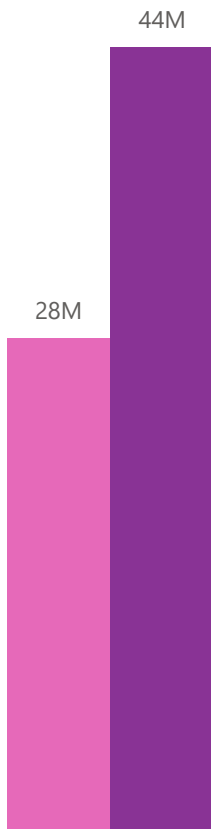


31-12-2024



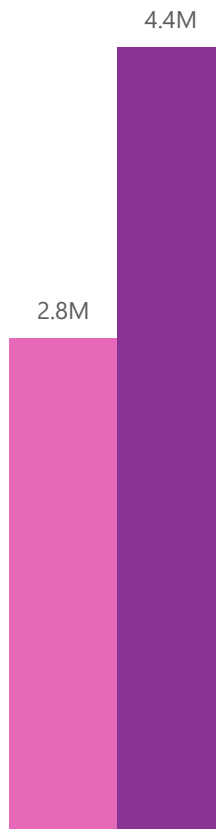
Total Sales

● Sales 1 ● Sales 2



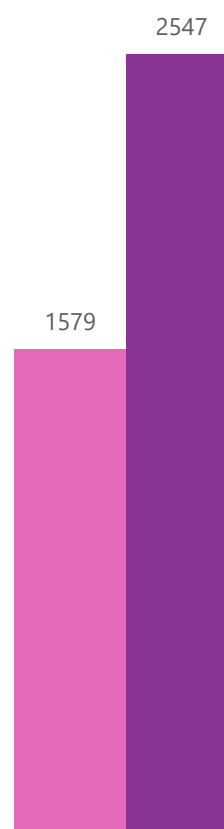
Total Profit

● Profit 1 ● Profit 2



Units Sold

● Units sold 1 ● Units sold 2



Date Filter 1

01-01-2020

04-01-2022



Sales 1



Profit 1



Units Sold 1



Date Filter 2

13-09-2021

01-01-2024



Sales 2



Profit 2



Units Sold 2



Date

All

Customer Name

All

Product Name

All

Promotion Name

All

CustomerID	Order ID	Product ID	Date (dd/mm/yyyy)	Discount	Discount Percentage	Net Sales	Price Per Unit (INR)	Profit	PromotionID	Total Sales	Units Sold
10	1	P004	04 February 2020	0.00	0	1,29,998.00	64999	13000	0	129998	2
18	2	P001	03 October 2023	0.00	0	79,999.00	79999	8000	0	79999	1
34	3	P002	02 January 2022	0.00	0	69,999.00	69999	7000	0	69999	1
28	4	P027	19 May 2022	419.40	20	1,677.60	699	168	PR001	2097	3
17	5	P002	29 May 2023	41,999.40	20	1,67,997.60	69999	16800	PR001	209997	3
28	6	P002	08 July 2023	1,04,998.50	50	1,04,998.50	69999	10500	PR004	209997	3
23	7	P002	13 December 2022	0.00	0	2,09,997.00	69999	21000	0	209997	3
2	8	P011	01 July 2022	0.00	0	4,497.00	1499	450	0	4497	3
48	9	P011	01 January 2022	2,248.50	50	2,248.50	1499	225	PR003	4497	3
11	10	P009	06 April 2022	1,399.60	20	5,598.40	3499	560	PR001	6998	2
48	11	P005	25 May 2023	55,499.40	20	2,21,997.60	92499	22200	PR001	277497	3
3	12	P005	26 April 2020	55,499.40	20	2,21,997.60	92499	22200	PR001	277497	3
44	13	P019	11 February 2023	0.00	0	5,999.00	5999	600	0	5999	1
21	14	P019	25 May 2022	2,399.60	20	9,598.40	5999	960	PR001	11998	2
42	15	P014	15 July 2023	4,999.00	50	4,999.00	4999	500	PR004	9998	2
46	16	P025	28 January 2021	0.00	0	8,999.00	8999	900	0	8999	1
31	17	P008	29 March 2020	0.00	0	10,998.00	5499	1100	0	10998	2
28	18	P010	23 August 2020	0.00	0	4,398.00	2199	440	0	4398	2
12	19	P010	01 October 2020	0.00	0	2,199.00	2199	220	0	2199	1
2	20	P010	10 March 2022	0.00	0	6,597.00	2199	660	0	6597	3
40	21	P012	08 November 2021	0.00	0	2,999.00	2999	300	0	2999	1
40	22	P013	20 February 2021	0.00	0	15,999.00	15999	1600	0	15999	1
8	23	P029	12 November 2020	0.00	0	99.00	99	10	0	99	1