



PIZZA SALES ANALYSIS



BY PRITY THAKUR



INTRODUCTION

PIZZA HUT


Pizza Hut is a global restaurant chain known for its wide variety of pizzas, pasta, and side dishes. Founded in 1958 in Wichita, Kansas, by two brothers, Dan and Frank Carney, it has grown to become one of the largest pizza chains in the world. With its signature pan pizza and innovative menu, Pizza Hut serves millions of customers across more than 100 countries.








MENU

- HAWAIIAN PIZZA
- PIZZA MARGHERITA
- NEAPOLITAN PIZZA
- ROMAN PIZZA
- SICILIAN PIZZA





RESEARCH QUESTIONS

- 
- ❖ Retrieve the total number of orders placed.
 - ❖ Calculate the total revenue generated from pizza sales.
 - ❖ Identify the most common pizza size ordered.
 - ❖ List the top 5 most ordered pizza types along with their quantities.
 - ❖ Determine the distribution of orders by hour of the day.
 - ❖ Group the orders by date and calculate the average number of pizzas ordered per day.
 - ❖ Determine the top 3 most ordered pizza types based on revenue.
- 
- 

1. Retrieve the total number of orders placed

SELECT

COUNT(order_id) AS total_order

FROM

orders;

RESULT

| | total_order |
|---|-------------|
| ▶ | 21350 |

2. Calculate the total revenue generated from pizza sales.

```
SELECT  
    ROUND(SUM(order_details.quantity * pizzas.price),  
          2) AS REVENUE  
FROM  
    order_details  
    JOIN  
    pizzas ON pizzas.pizza_id = order_details.pizza_id;
```

QUERY

RESULT

| REVENUE |
|---------|
|---------|

| |
|-----------|
| 817860.05 |
|-----------|



3. List the top 5 most ordered pizza types along with their quantities

```
SELECT  
    pizza_types.name,  
    SUM(order_details.quantity) AS quantity  
FROM  
    pizza_types  
JOIN  
    pizzas ON pizza_types.pizza_type_id = pizzas.pizza_type_id  
JOIN  
    order_details ON order_details.pizza_id = pizzas.pizza_id  
GROUP BY  
    pizza_types.name  
ORDER BY  
    quantity DESC  
LIMIT 5;
```

| name | quantity |
|----------------------------|----------|
| The Classic Deluxe Pizza | 2453 |
| The Barbecue Chicken Pizza | 2432 |
| The Hawaiian Pizza | 2422 |
| The Pepperoni Pizza | 2418 |
| The Thai Chicken Pizza | 2371 |



4. Determine the distribution of orders by hour of the day

```
SELECT  
    HOUR(order_time), COUNT(order_id)  
FROM  
    orders  
GROUP BY HOUR(order_time);
```

| hour(order_time) | count(order_id) |
|------------------|-----------------|
| 14 | 1472 |
| 15 | 1468 |
| 16 | 1920 |
| 17 | 2336 |
| 18 | 2399 |
| 19 | 2009 |
| 20 | 1642 |
| 21 | 1198 |
| 22 | 663 |
| 23 | 28 |
| 10 | 8 |
| 9 | 1 |



4. Group the orders by date and calculate the average number of pizzas ordered per day.

```
SELECT
    AVG(quantity)
FROM
    (SELECT
        orders.order_date, SUM(order_details.quantity) AS quantity
    FROM
        orders
    JOIN order_details ON orders.order_id = order_details.order_id
    GROUP BY orders.order_date) AS order_quantity;
```

| AVG(quantity) |
|---------------|
| 138.4749 |



5. Determine the top 3 most ordered pizza types based on revenue.

```
SELECT
    pizza_types.name,
    SUM(order_details.quantity * pizzas.price) AS revenue
FROM
    pizza_types
    JOIN
    pizzas ON pizzas.pizza_type_id = pizza_types.pizza_type_id
    JOIN
    order_details ON order_details.pizza_id = pizzas.pizza_id
GROUP BY pizza_types.name
ORDER BY revenue DESC
LIMIT 3;
```

| name | revenue |
|------------------------------|----------|
| The Thai Chicken Pizza | 43434.25 |
| The Barbecue Chicken Pizza | 42768 |
| The California Chicken Pizza | 41409.5 |



5. Identify the most common pizza size ordered.

```
• SELECT
    pizzas.size,
    COUNT(order_details.order_details_id) AS order_count
FROM
    pizzas
    JOIN
    order_details ON pizzas.pizza_id = order_details.pizza_id
GROUP BY pizzas.size
ORDER BY order_count DESC;
```

| | size | order_count |
|---|------|-------------|
| ▶ | L | 18526 |
| | M | 15385 |
| | S | 14137 |
| | XL | 544 |
| | XXL | 28 |



CONCLUSION

Large pizzas are the most popular, while XXL sees minimal demand. Sales peak between 5–7 PM, averaging ~138 pizzas per day. The Thai Chicken Pizza leads in revenue, while the Classic Deluxe is the most ordered. Focus on top-selling items, optimize evening staffing, and consider promotions during off-peak hours.




RECOMMENDATION


- ✓ Stock and Prepare More Large Sizes
- ✓ Optimize Staffing Around Peak Hours
- ✓ Promote Popular Pizzas
- ✓ Upsell Revenue-Generating Items
- ✓ Reevaluate Oversized Pizzas
- ✓ Run Lunch-Time Promotions
- ✓ Daily Order Forecasting





OUR CONTACT

 123-456-7890

 [Order Pizza Online - Delivery and Takeaway](#)

 123 Anywhere St., Any City, ST 12345



THANK YOU!

