

# Credit Card Transaction Report

Revenue

55.3M

Total Interest

7.8M

Amount

44.5M

Count

655.7K

Week\_Start\_Date

All

Q4

Q3

Q2

Q1

Platinum

F

M

Platinum

F

M

Platinum

F

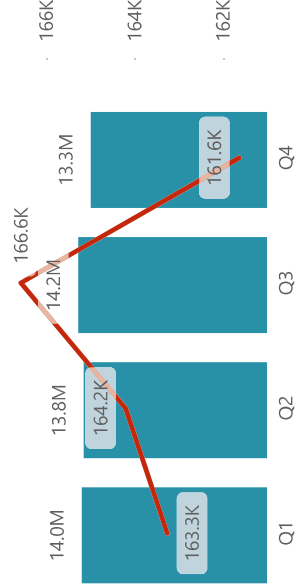
M

## Revenue, Transaction Amount and Interest Earned by Revenue

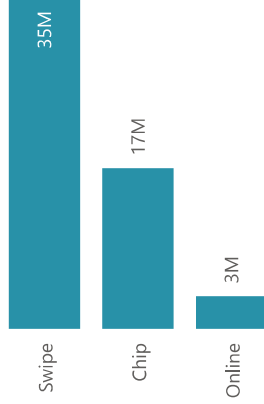
Card_Category	Sum of Revenue	Sum of Total_Trans_Amt	Sum of Interest_Earned
Blue	46139397.7	36957875.0	6495887.7
Silver	5586332.3	4586746.0	812081.3
Gold	2454072.2	2024078.0	373784.2
Platinum	1135608.0	953314.0	161629.0
Total	55315410.2	44522013.0	7843382.2

## QTR Revenue and Sum of Total trans count

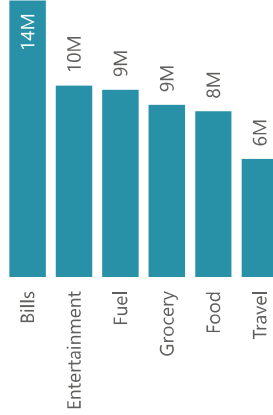
Sum of Revenue Sum of Total\_Trans\_Vol



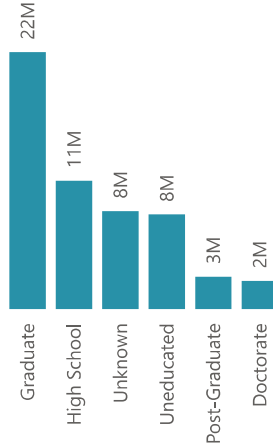
## Revenue by Customer Job



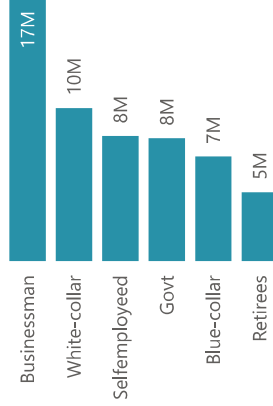
## Revenue by Exp\_Type



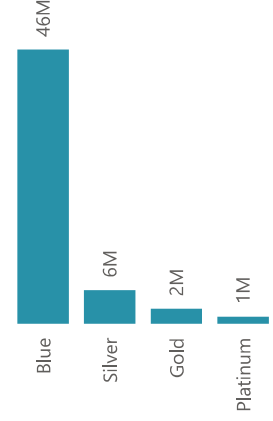
## Revenue by Education Level



## Revenue by Customer Job



## Revenue by Customer Job



# Credit Card Customer Report



Week\_Start\_Date

All

Revenue

55.3M

Total Interest

7.8M

Income

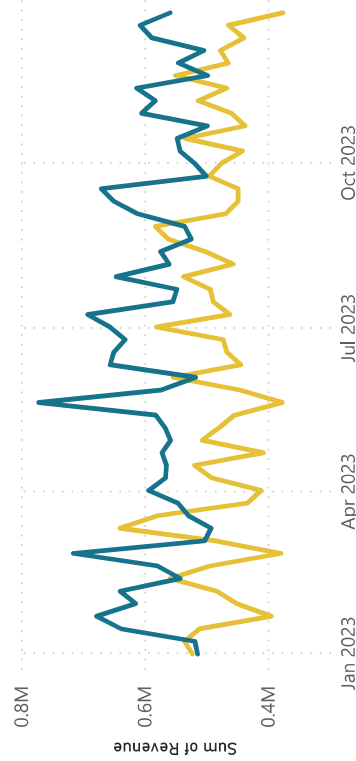
576M

CSS

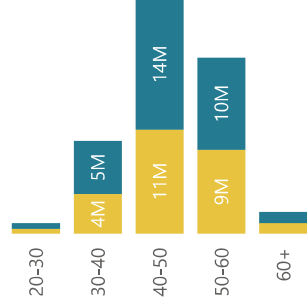
3.19



Revenue by Week



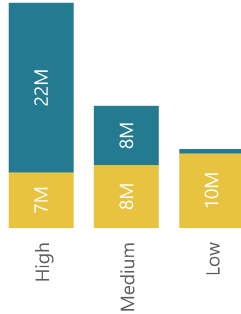
Revenue by Age group



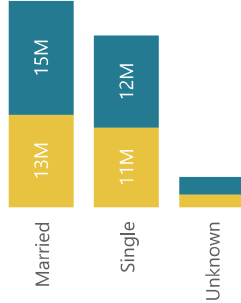
Customer\_Job

Customer_Job	Sum of Revenue	Sum of Income	Sum of Interest_Earned
Businessman	17387832.3	186959919	2539390.3
White-collar	10114655.9	103930055	1441073.9
Selfemployed	8261757.8	75313288	1119741.8
Govt	8111701.4	88773989	1160016.4
Blue-collar	6904278.6	72262158	952800.6
Retirees	4535184.2	48675030	630359.2
Total	55315410.2	575914439	7843382.2

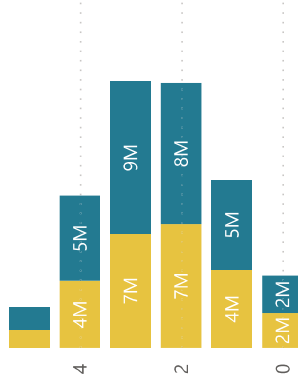
Revenue by Income



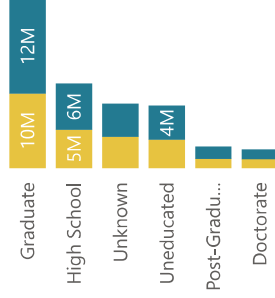
Revenue by Income



Revenue by Dependent count



Revenue by Education Level



Top 5 State

