



## Customisable Executive KPI Scorecard

**Industry**  
Any

**Technical**  
Version: 2022.3

**Audience**  
C-Suite Executive  
Team Lead

**Supported Layout**  
Desktop

**Contact us!**  
<https://www.biztory.com/about/contact-us>

Select the icon below to watch a video on  
'How to use' this Accelerator.



Select the icon below to navigate to the  
'How to use' information.



## Synopsis

The Customisable Executive KPI Scorecard is intended to **enable data from all across your business to be drawn together** and displayed in a bespoke way for each intended audience.

When **used in conjunction with Tableau Cloud or Server's Custom View features**, you are able to use the same dashboard to create a bespoke set of scorecards, cherry-picking from the data sources you make available to build a bespoke combination of KPI cards.

The report can be set up to **include any number of KPI cards from 1 to 18** and each of those cards you are able to pick from one of the available 8 demo business data sources.

Whether you would like to see your company's Sales and Profit performance alongside HR attrition rates, along with Employee Survey Satisfaction data. It is all possible. The world is your oyster, just decide the business pillars you want to include and off you go!

## Key Business Question/s

What is the health of my company / department looking like when analysing data from all different departments?

## Data Source Information

Two sources are included in this workbook.

A unioned source, of 8 different individual sources originating from different business pillar data tables.  
A simple data model, that facilitates the selection of unioned sources above.

**\* Refer to the 'How to use' sheet for all information on how to adopt this workbook and what your data structures should look like.**

# Everything you need to know about the data, connections, calculations & set up.

This page aims to help de-mystify the build behind the report and highlight what you will need to do to adopt this Accelerator for your own purposes.

## Where does this data come from?

The data used to demo in this workbook has been sourced from the Tableau Community project, **Real World Fake Data**, and is used with the permission of the project owner, Mark Bradbourne.

## How is the data set up in this workbook?

There are two data sources used within this workbook.

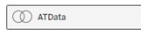
\* Click on one of the Data Source Screen shots to learn more about that source.

### 1. Accelerator Data

This source contains the actual data to be visualised in the Scorecard.

\* Select the image to learn more

ATData+ (Accelerator Data)

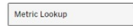


### 2. Metric List

This source contains the data that is used to drive the user selection controls on the scorecard.

\* Select the image to learn more

Metric Lookup (Metric List)



## What do you need to do?

How can you adopt this workbook for your own purposes?

We have written a guide that details the steps you need to go through for adoption, and also the guide will also provide important details about the workbook set up and calculations.

\* Select on the icon below to open up the guide .

### The Adoption Guide

\* Select the image to open it



## Customisable Executive KPI Scorecard

\* Navigate to the dashboard by selecting the image below.



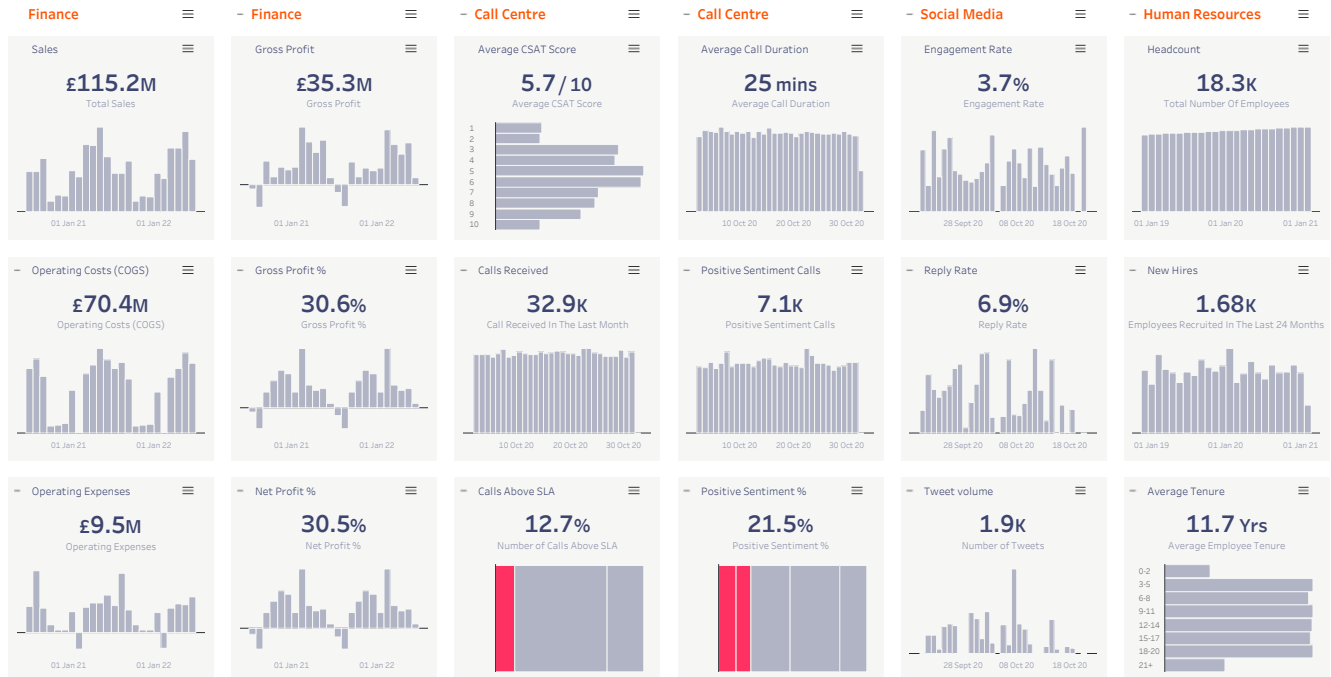


Data | Refreshed: June 2022 | Latest: 25-05-22

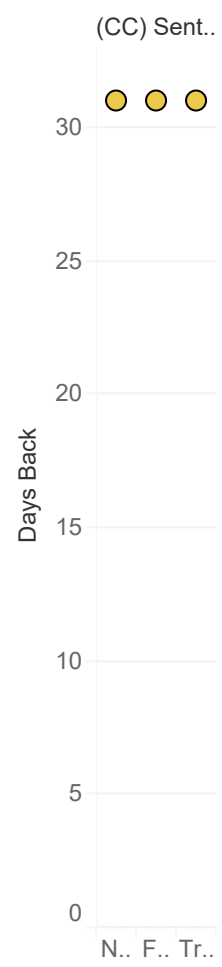
BREADCRUMB > TRAIL > IF REQUIRED

# Customisable Executive KPI Scorecard

This Exec KPI Scorecard is designed to be used in conjunction with Tableau Cloud / Server Custom Views feature

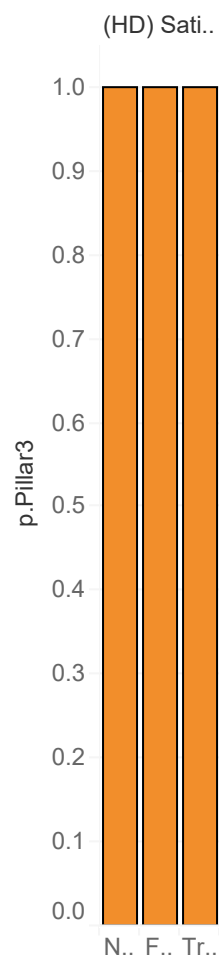


**Senti  
ment  
Colou  
r Vs  
Days  
Back**




Days Back  
(Parameters) for  
each (CC)  
Sentiment Colour.

Satisf  
action  
Colou  
r Vs  
Pillar



P.Pillar3  
(Parameters) for  
each (HD)  
Satisfaction Colour.

Reponse Colour Vs Pillar



P.Pillar4  
(Parameters) for  
each (CC)  
Response Colour.

# Severity Colour Vs Pillar



P.Pillar6  
(Parameters) for  
each (HD) Severity  
Colour.

# Satisfacti on Score Vs Pillar

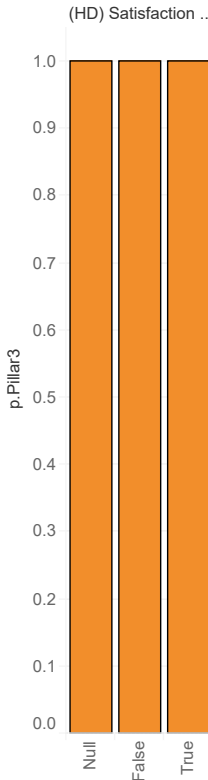


P.Pillar5 (Parameters) for each Satisfaction Score.



# Subscribers Galore Exploring World's Top Youtube


Satisfacti  
on  
Colour  
Vs Pillar



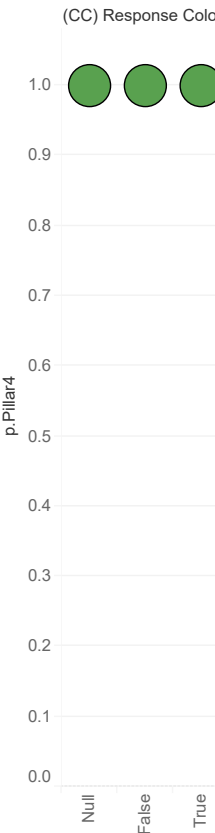
Satisfa  
ction  
Score  
Vs  
Pillar



Severit  
y  
Colour  
Vs  
Pillar



Reponse  
Colour Vs  
Pillar



Sentiment Colour Vs  
Days Back

