

# CREDIT CARD TRANSACTION REPORT

Q1

Q2

Q3

Q4

week\_start\_date

All

57M

Revenue

46M

total\_trans\_amt

8M

interest\_earned

667K

total\_trans\_ct

5914

Active\_Cards\_Last\_30\_Days

F

M

Blue

Gold

Platinum

Silver

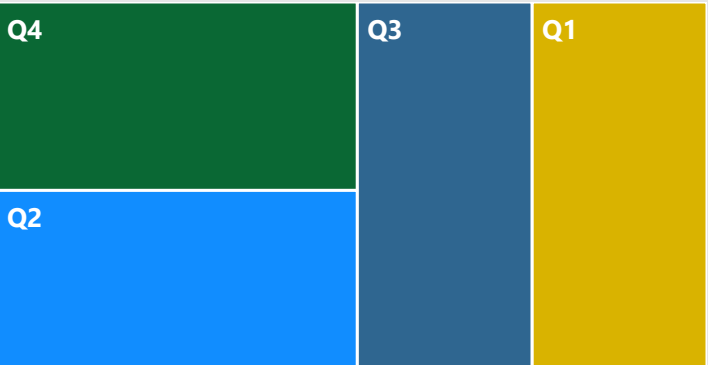
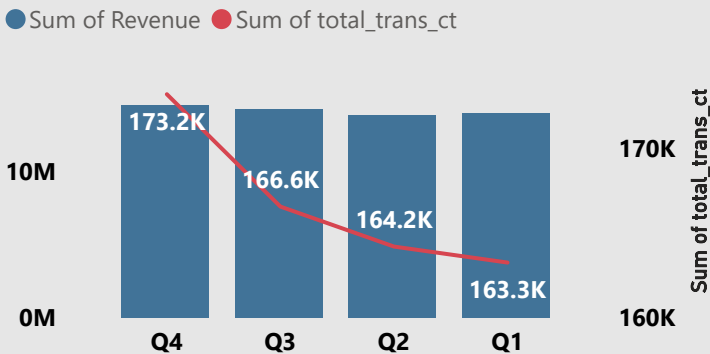
High\_Income

Low\_Income

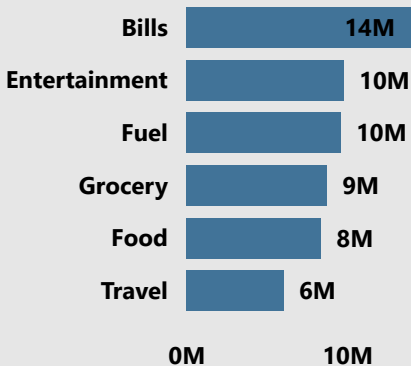
Mid\_Income

card_category	Revenue	total_trans_amt	interest_earned
Platinum	1135608	953314	161629
Gold	2533682	2091362	384755
Silver	5659109	4647596	821923
Blue	4718861	37840749	6614173
	2		
Total	5651701	45533021	7982480
	1		

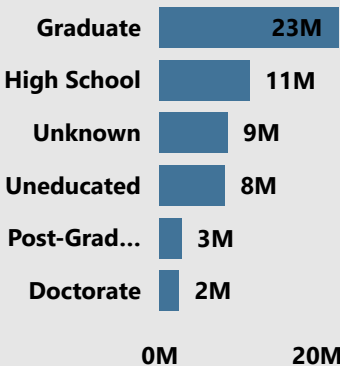
### QTR Revenue and Total Transaction count



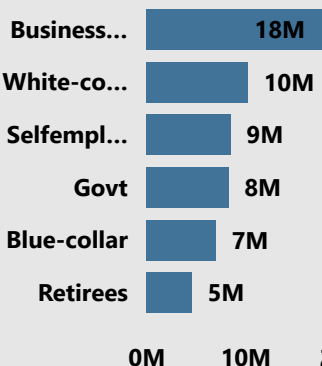
### Revenue by exp\_type



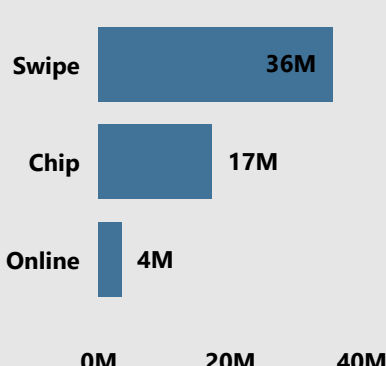
### Revenue by Education



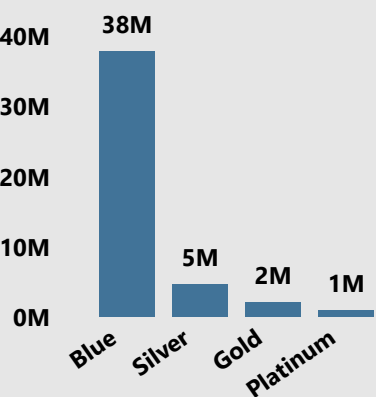
### Revenue by Customer job



### Revenue by Customer job



### Sum of total\_trans\_amt by card\_category



CREDIT CARD CUSTOMER REPORT

Revenue

57M

CSS

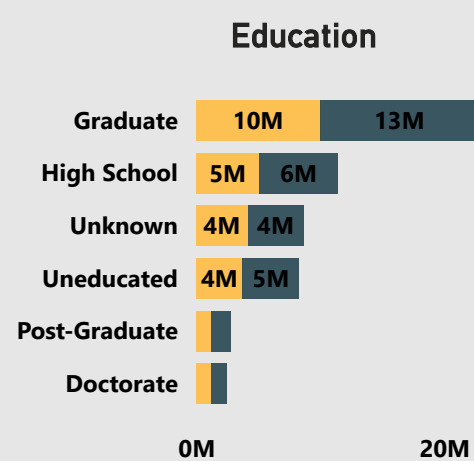
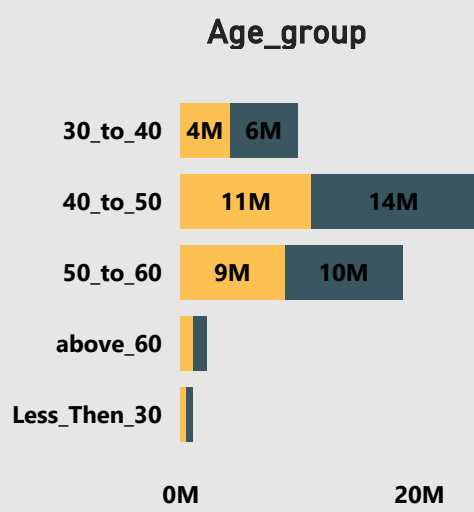

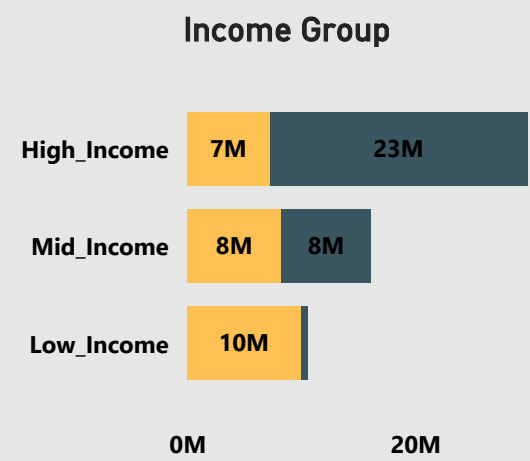
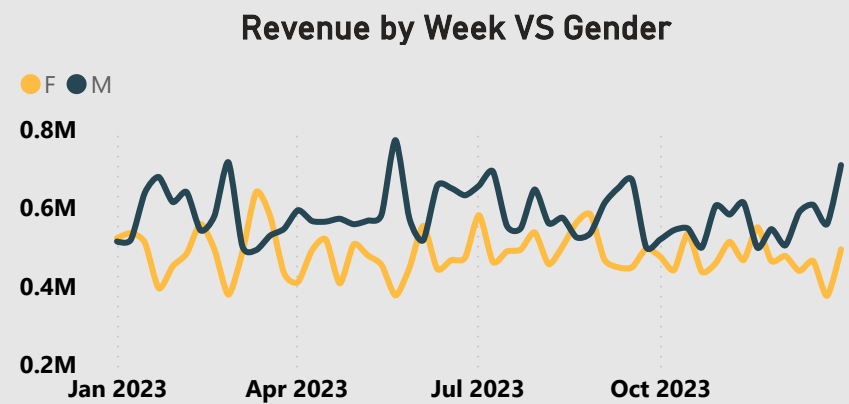
3.19

Total Intrest

8M

Income

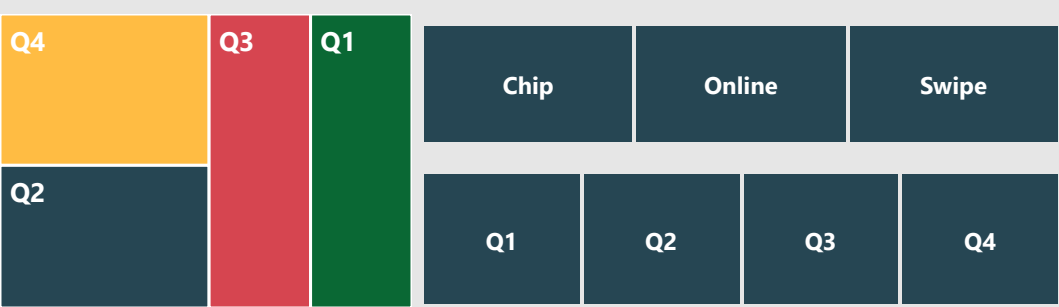
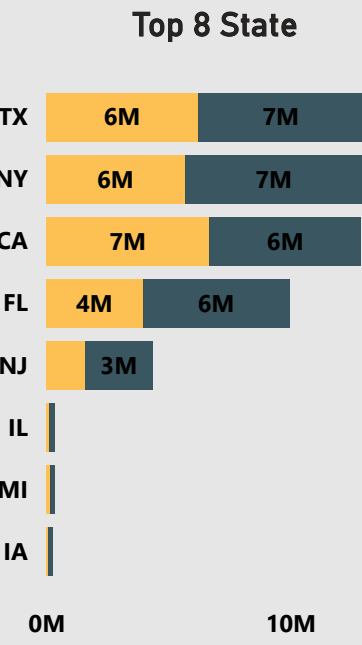
588M



BlueGoldPlatinumSilver

M31MF26M

week\_start\_d...All



customer_job	Sum of Revenue	Sum of interest_earned	Sum of income
Blue-collar	7040606	967751	73516911
Businessman	17697472	2584604	190350431
Govt	8335534	1182231	90834727
Retirees	4617448	641692	49619308
Selfemployeed	8542826	1141510	77659931
White-collar	10283124	1464691	105618475
Total	56517011	7982480	587599783