

Credit Card Transaction Report

Silver

Blue

Gold

Platinum

Week_Start_Date

All

Revenue

55.3M

Count

655.7K

Amount

44.5M

Total Interest

7.8M

Card_Category	Sum of Revenue	Sum of Total_Trans_Amt	Sum of Interest_Earned
---------------	----------------	------------------------	------------------------

Blue	46139398	36957875	64,95,887.74
------	----------	----------	--------------

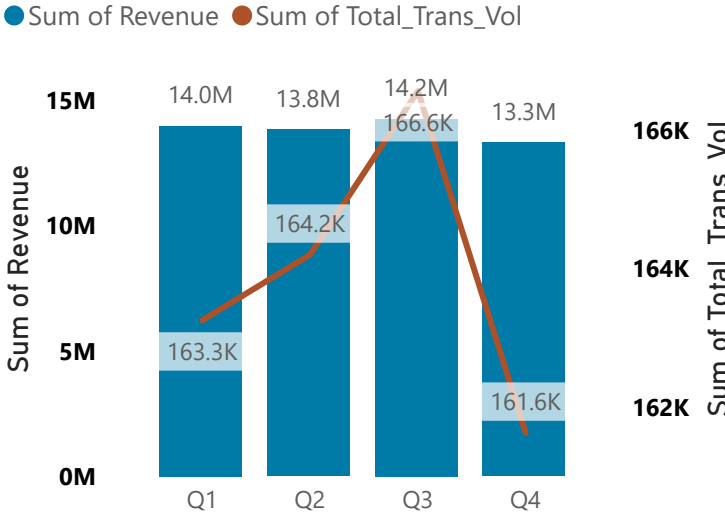
Silver	5586332	4586746	8,12,081.28
--------	---------	---------	-------------

Gold	2454072	2024078	3,73,784.16
------	---------	---------	-------------

Platinum	1135608	953314	1,61,629.05
----------	---------	--------	-------------

Total	55315410	44522013	78,43,382.23
-------	----------	----------	--------------

Qtr Revenue and Total Transactions Count



Q4

Q3

Q2

Q1

F

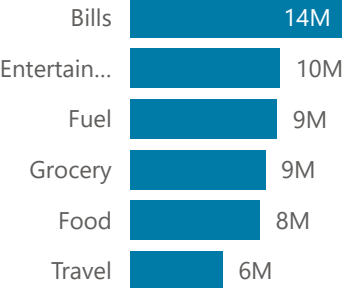
M

Middle

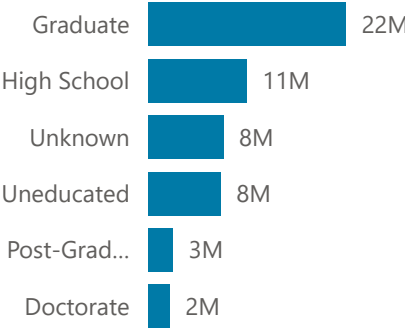
Low

High

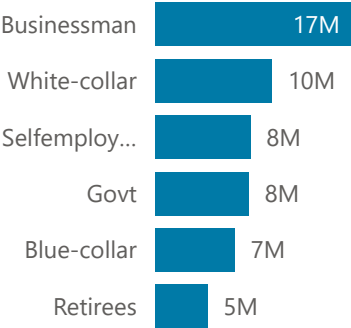
Revenue by Expenditure Type



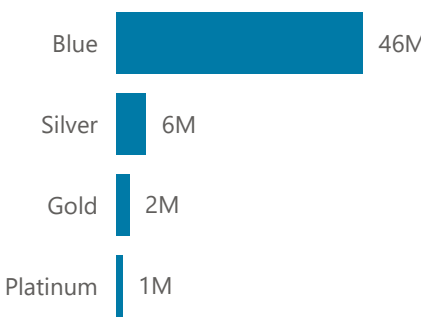
Revenue by Education Level



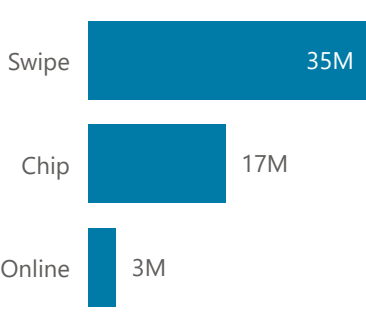
Revenue by Customer Job



Revenue by Card Category



Revenue by Card Usage



Credit Card Customer Report

Swipe Online Chip

M 30M
F 25M

Week_Start_Date
All

Revenue

55.3M

Total Interest

7.8M

Income

576M

CSS

3.2

Silver

Blue

Gold

Platinum

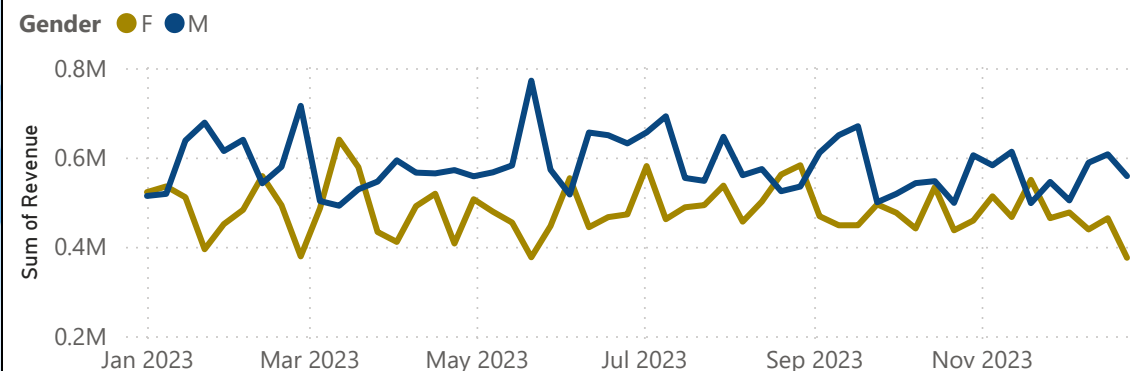
Q4

Q3

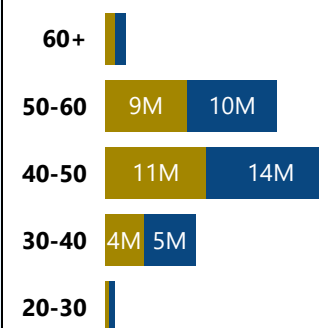
Q2

Q1

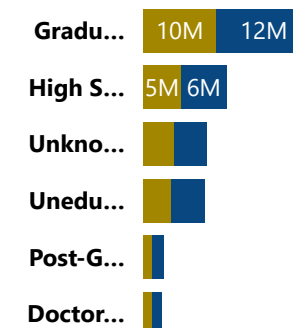
Revenue by Week



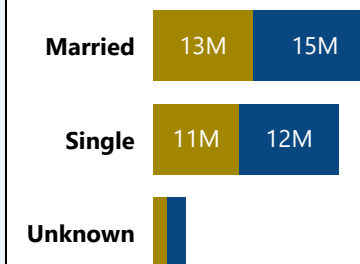
Revenue by Age Group



Revenue by Education

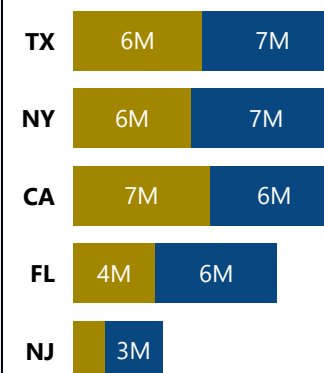


Revenue by Marital Status

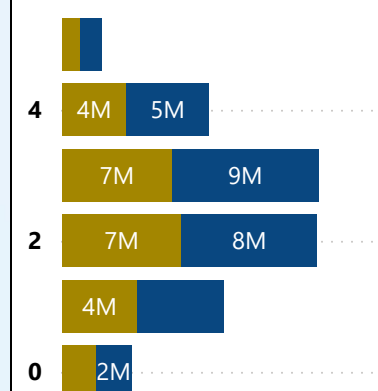


Customer_Job	Sum of Revenue	Sum of Interest_Earned	Sum of Income
Blue-collar	6904279	9,52,800.57	72262158
Businessman	17387832	25,39,390.31	186959919
Govt	8111701	11,60,016.37	88773989
Retirees	4535184	6,30,359.24	48675030
Selfemployed	8261758	11,19,741.81	75313288
White-collar	10114656	14,41,073.93	103930055
Total	55315410	78,43,382.23	575914439

Revenue by State



Revenue by Dependents Count



Revenue by Income Group

