

# Credit Card Transaction Report

Week\_Start\_Date  
All

Q4 Q3 Q2 Q1

F M

Gold Silver Blue Platinum

Revenue  
57M

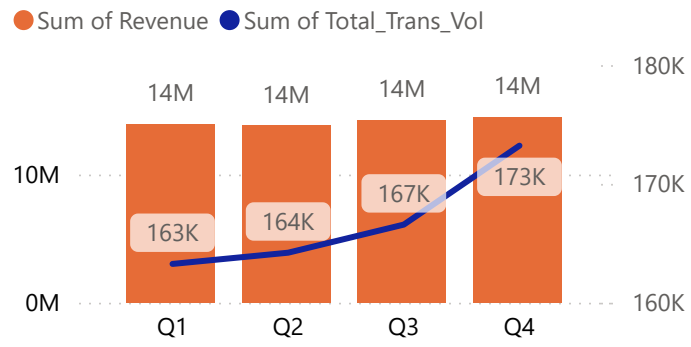
Total Interest  
8M

Total Trans Amt  
46M

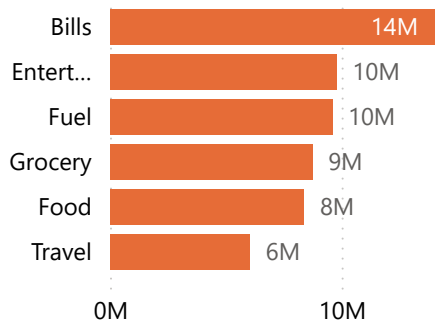
Total Transection  
667K

Card_Category	Sum of Total_Trans_Amt	Sum of Revenue	Sum of Interest_Earned
Blue	37840749	47188612	6614173
Gold	2091362	2533682	384755
Platinum	953314	1135608	161629
Silver	4647596	5659109	821923
Total	45533021	56517011	7982480

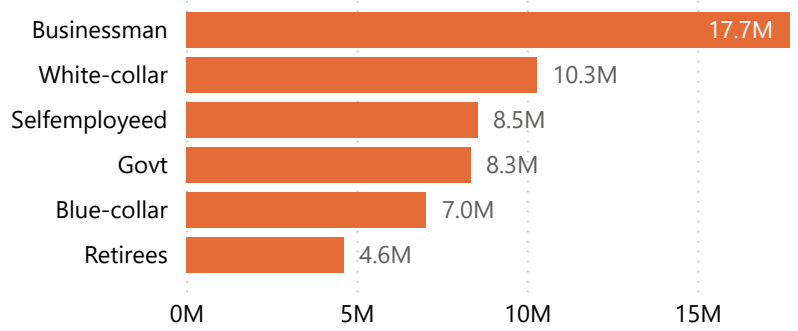
Revenue and Total\_Trans\_Vol by Qtr



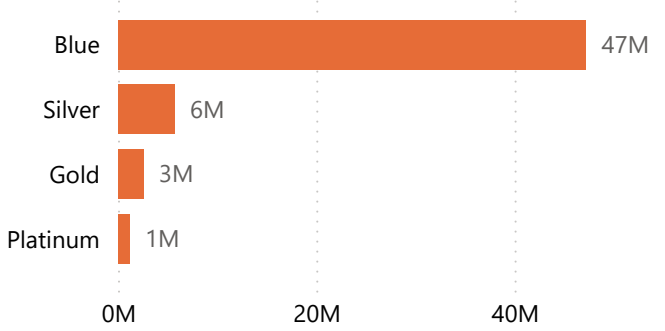
Revenue By Exp Type



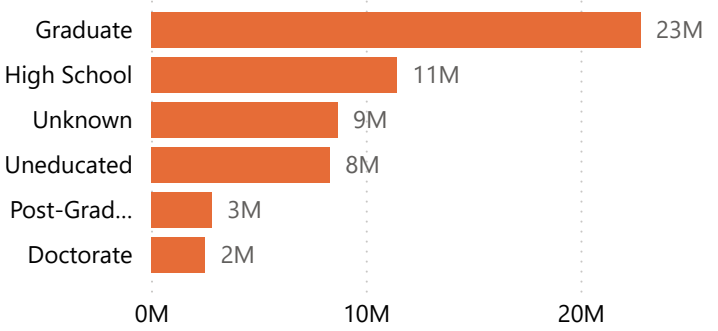
Revenue By Customer Job



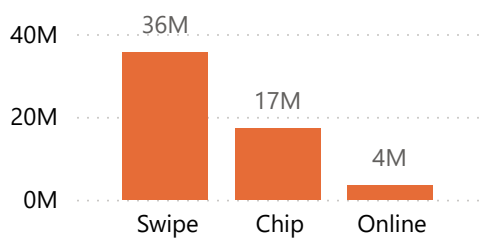
Revenue By Card\_Category



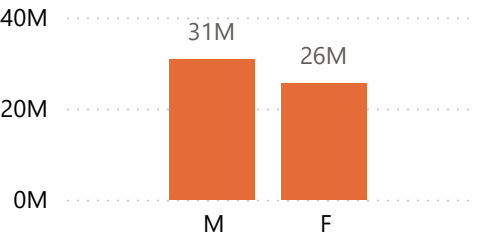
Revenue By Education



Revenue by Use Chip



Revenue By Gender



# Credit Card Transaction Report

Week Start Date

All

M

31M

F

26M

Q4

Q3

Q2

Q1

Gold

Silver

Blue

Platinum

Revenue

57M

Total Interest

8M

Cust Satisfetion

3.19

Income

588M

Customer_Job	Sum of Revenue	Sum of Income	Sum of Interest_Earned
--------------	----------------	---------------	------------------------

Blue-collar	7040606	73516911	967751
-------------	---------	----------	--------

Businessman	17697472	190350431	2584604
-------------	----------	-----------	---------

Govt	8335534	90834727	1182231
------	---------	----------	---------

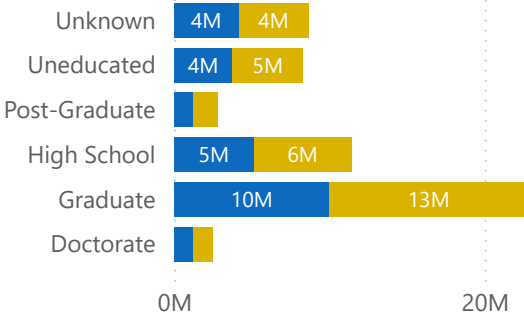
Retirees	4617448	49619308	641692
----------	---------	----------	--------

Selfemployeed	8542826	77659931	1141510
---------------	---------	----------	---------

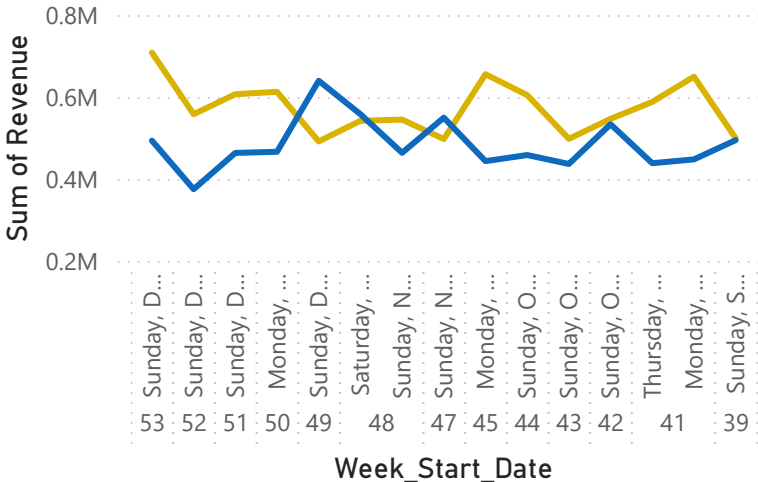
White-collar	10283124	105618475	1464691
--------------	----------	-----------	---------

Total	56517011	587599783	7982480
-------	----------	-----------	---------

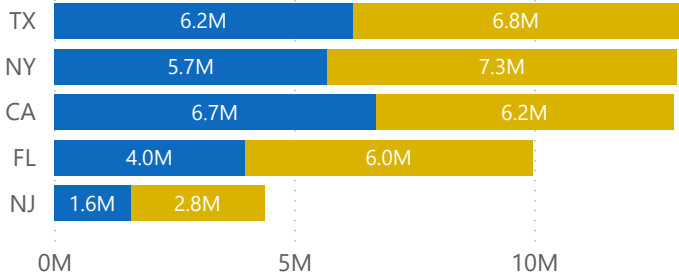
## Revenue By Education



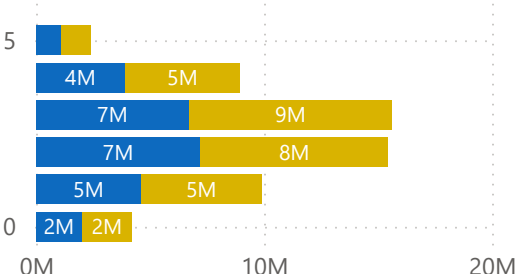
## Revenue by Week, Week Start Date and Gender



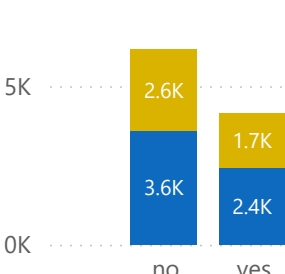
## Revenue By Top 5 States



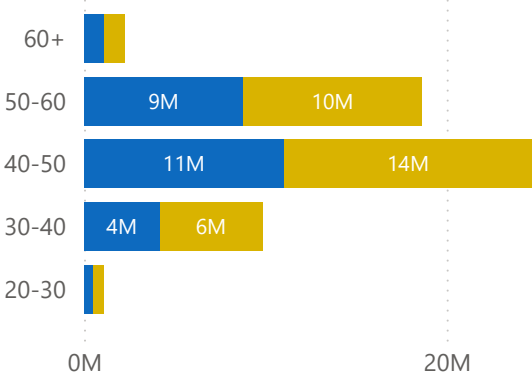
## Revenue By Customer Job



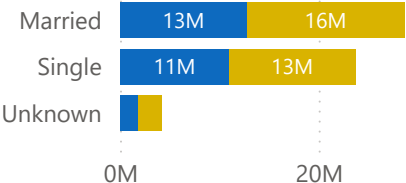
## Car Owner



## Revenue By Age Group



## Revenue by Marital



## Revenue by Salary

