

Superstore Sales Analysis

0.00

Same_Day_Shipping_Percentage

The order which has the highest cumulative value
highest_cumulative_value total_sales

CA-2015-145317	23,661.23
----------------	-----------

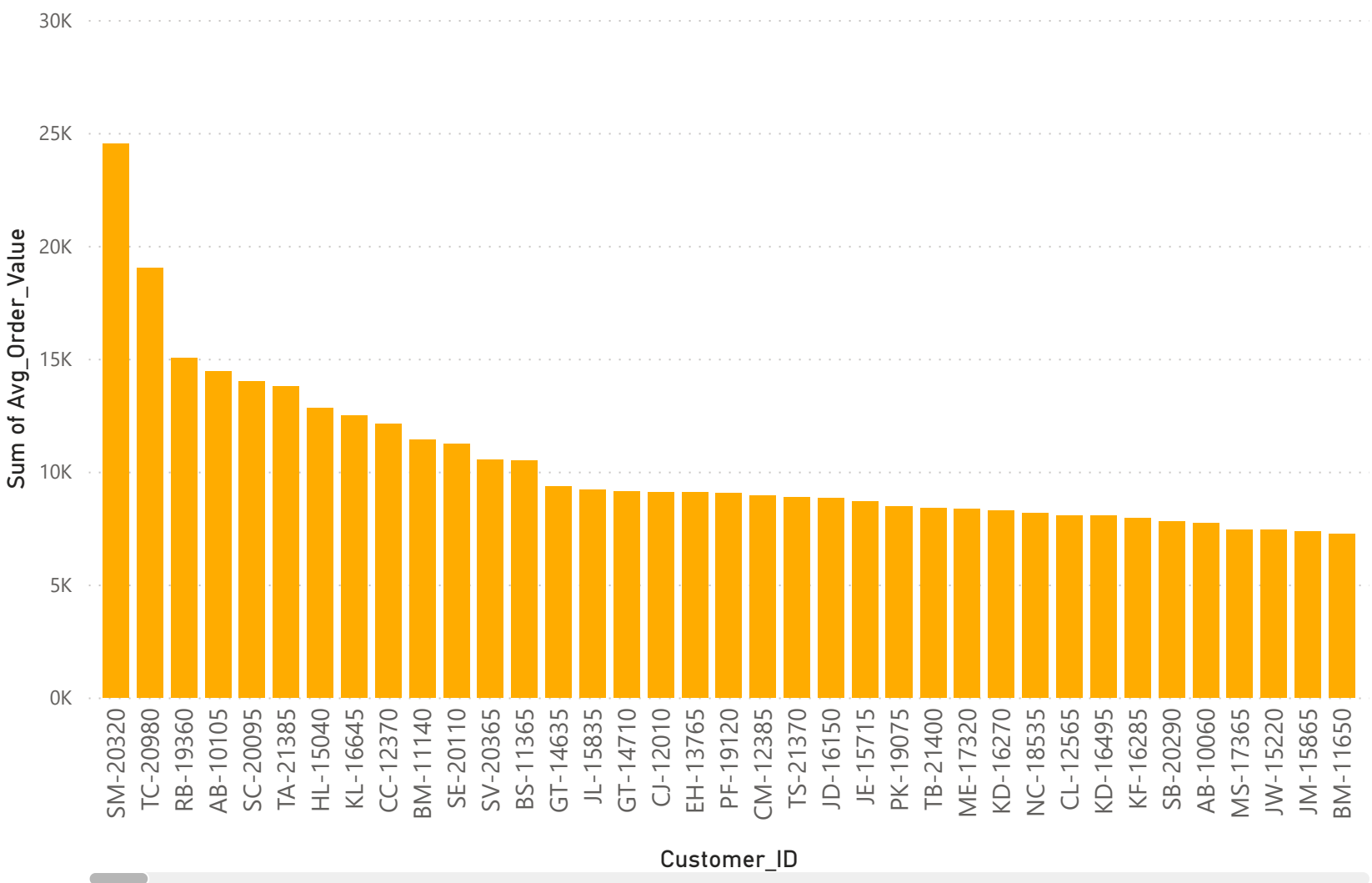
The order which has the highest number of items
Highest_number_of_items total

CA-2018-100111	14
----------------	----

The most demanded sub-category in the west region
Sub_Category sub_count

Chairs	86,795.76
--------	-----------

The average order value for each customer



Superstore Sales Analysis

Category ▼

All ▼

State ▼

All ▼

City ▼

All ▼

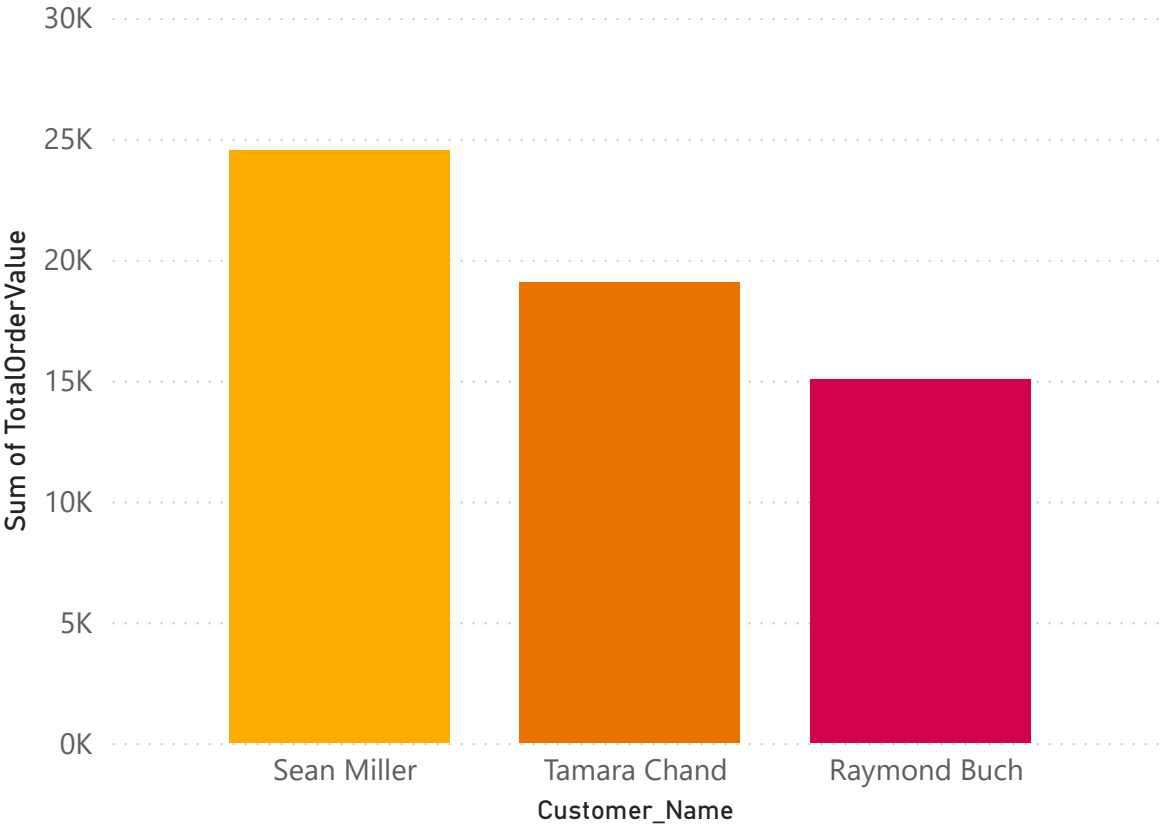
Region ▼

All ▼

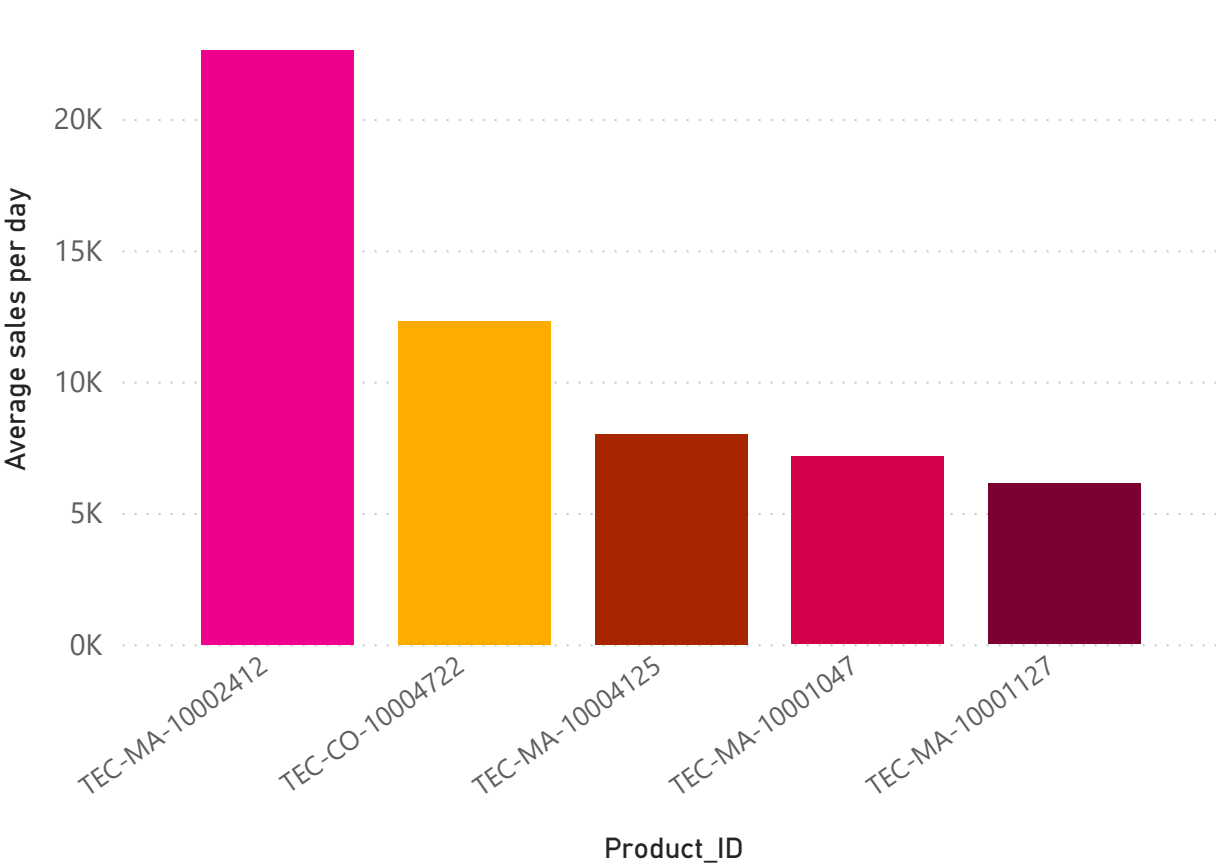
Ship_Mode ▼

All ▼

Top 3 customers with highest Total Order Value



Top 5 items with the highest average sales per day.



Superstore Sales Analysis

Name of customers who ordered highest order from each city

City	Highest_order_sales	max_customer
Jacksonville	23,661.23	Sean Miller
Lafayette	18,336.74	Tamara Chand
Seattle	14,052.48	Raymond Buch
New York City	13,723.50	Tom Ashbrook
San Antonio	10,539.90	Becky Martin
Newark	10,499.97	Hunter Lopez
Minneapolis	9,900.19	Sanjit Chand
Detroit	9,892.74	Adrian Barton
Lakewood	9,135.19	Bill Shonely
Arlington	8,805.04	Sanjit Engle
Philadelphia	8,539.02	Christopher Conant
San Francisco	8,319.29	Ken Lonsdale
Burlington	8,167.42	Grant Thornton
Atlanta	6,412.77	Christopher Martinez
Buffalo	6,160.62	Greg Tran
Yonkers	6,125.82	Karen Daniels
Jackson	5,802.70	Andy Reiter
Houston	5,579.94	Sean Braxton
Providence	5,549.41	Daniel Raglin
Sacramento	5,325.88	Jane Waco
Springfield	4,909.61	Harry Marie
Los Angeles	4,881.12	Robert Morley
Total	623,020.57	

Name of customers who ordered lowest orders from each city

City	Lowest_order_sales	min_customer
Jamestown	4,548.81	John Murray
Burbank	3,247.16	Sample Company A
Noblesville	2,678.94	Alejandro Savely
Beverly	2,583.19	Anthony Jacobs
San Gabriel	2,061.01	Beth Thompson
Cheyenne	1,603.14	Michelle Arnett
Passaic	1,562.09	Art Ferguson
Eugene	1,465.03	Tracy Poddar
Saint Cloud	1,331.82	Karen Bern
Carol Stream	1,305.81	Rob Haberlin
Richardson	1,288.46	Gene Hale
Renton	1,242.63	Chloris Kastensmidt
South Bend	1,238.33	Ralph Kennedy
Manchester	1,179.27	Michael Kennedy
Twin Falls	1,148.81	Justin Deggeller
Torrance	1,120.37	Rob Williams
Rio Rancho	1,114.19	Gary Zandusky
Bellingham	1,099.50	Giulietta Dortch
Lake Forest	1,027.68	Daniel Byrd
Edmond	959.55	Nora Paige
Gastonia	895.06	Ross Baird
Independence	828.42	Samuel Clouse
Total	76,076.44	

Superstore Sales Analysis

The average time for orders to get shipped after order is placed

41

avg_days

The maximum number of days for which total sales on each day kept rising

419

Consecutive_days

City contributed least to total revenue

City	Total
Abilene	1.39
Total	1.39

Segment's order is more likely to be shipped via first class

Segment
Consumer

All the customers who individually ordered on 3 consecutive days where each day's total order was more than 50 in value

Customer_ID
AR-10825
BW-11110
MC-17845
ML-17755
VP-21760
RB-19435
LW-16990

Segment places the highest number of orders from each state

State ▼	Segment	Sum of rnk	Sum of cnt
Florida	Consumer	1	149
Florida	Corporate	2	100
Florida	Home Office	3	54
District of Columbia	Home Office	1	1
Delaware	Consumer	1	34
Delaware	Corporate	2	31
Delaware	Home Office	3	6
Connecticut	Consumer	1	31
Connecticut	Corporate	2	22
Connecticut	Home Office	3	9
Colorado	Consumer	1	82
Colorado	Corporate	2	44
Colorado	Home Office	3	17
California	Consumer	1	857
California	Corporate	2	494
California	Home Office	3	289
Arkansas	Consumer	1	36
Arkansas	Corporate	2	12
Arkansas	Home Office	3	5
Arizona	Consumer	1	94
Arizona	Corporate	2	54
Arizona	Home Office	3	42
Alabama	Consumer	2	19
Alabama	Corporate	1	26
Alabama	Home Office	3	6