

Furniture Sales Dashboard

Select date range

Region



of orders

9,994



of customers

793



of state

49



of segment

3

☒ Segment Record ...

☒ Consumer 5.2K

☒ Corporate 3K

☒ Home Office 1.8K

☒ Category Record C...

☒ Office Supplies 6K

☒ Furniture 2.1K

☒ Technology 1.8K

☒ Ship Mode Record C...

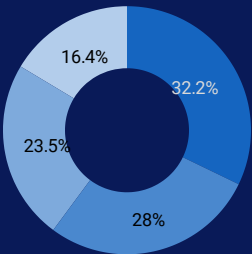
☒ Standard Class 6K

☒ Second Class 1.9K

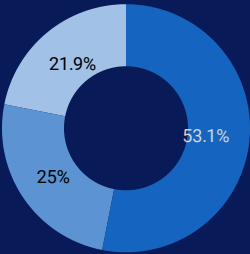
☒ First Class 1.5K

☒ Same Day 543

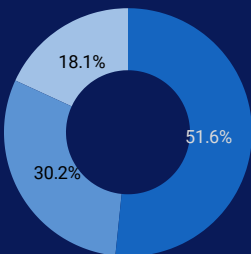
of orders by Region



of orders by category



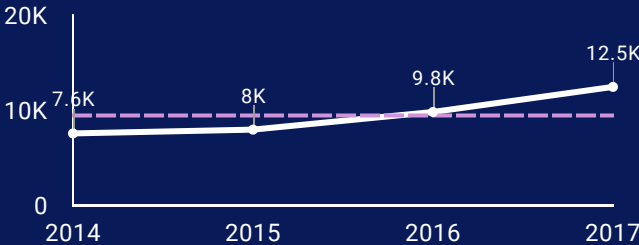
of orders by segment



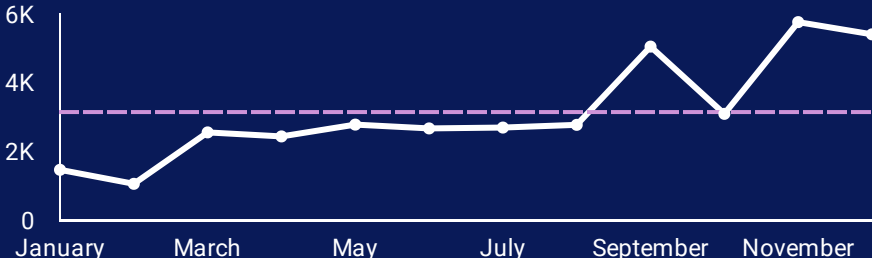
of orders by city



Orders - Trend (Yearly)



Orders - Trend (Monthly)



Order Date	Order ID	Quantity...
20 Sept 2017	CA-2017-100111	52
13 Sept 2016	CA-2016-105732	46
8 Dec 2017	CA-2017-117457	46
31 Oct 2014	CA-2014-106439	45

State	Region	Quantity
California	West	7,667
New York	East	4,224
Texas	Central	3,724
Pennsylvania	East	2,153

Customer ID	Quantity
JD-15895	150
WB-21850	146
JL-15835	143
PP-18955	138