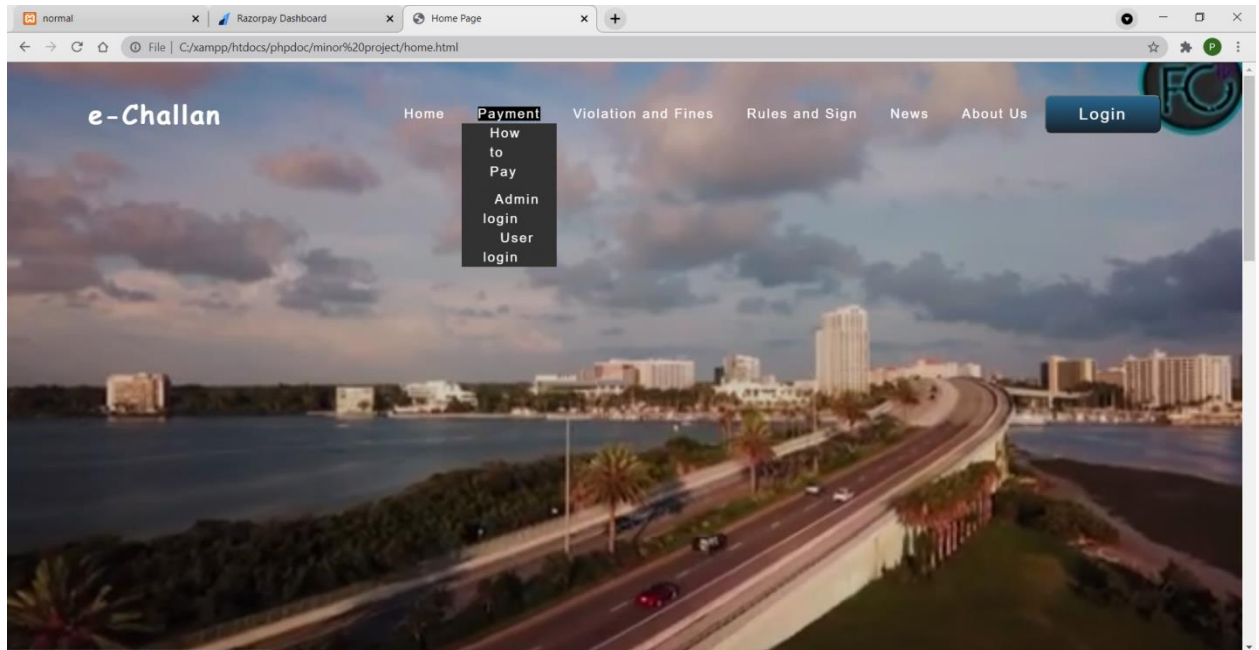
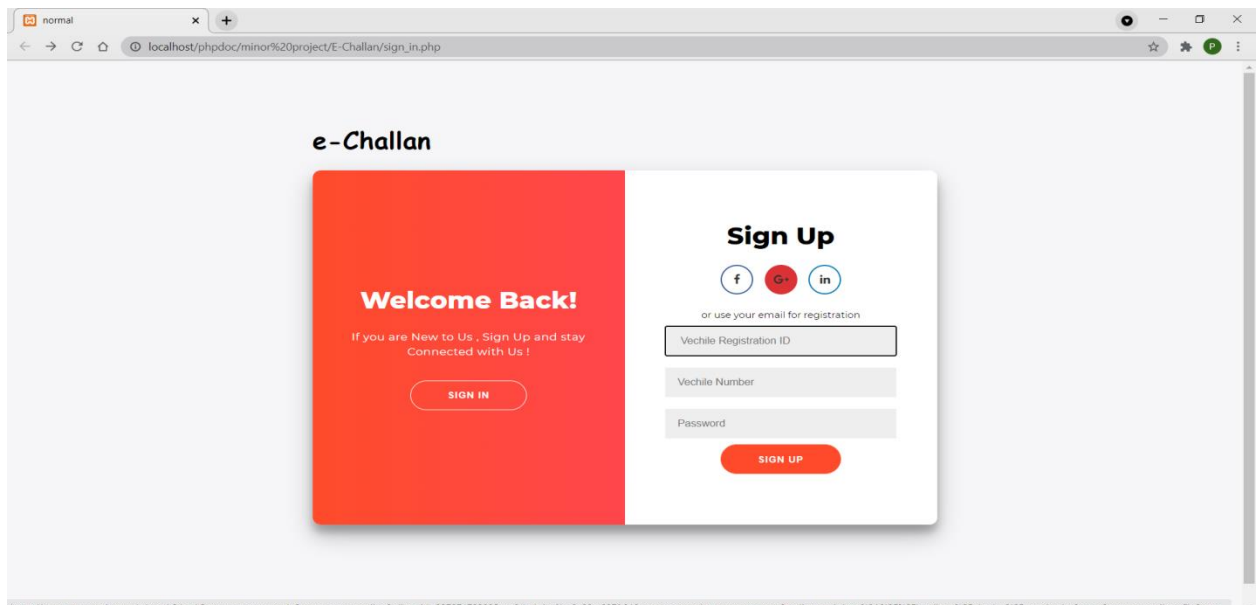


**Welcome user! E-chalan facilitates you to pay your Chalan easily.**

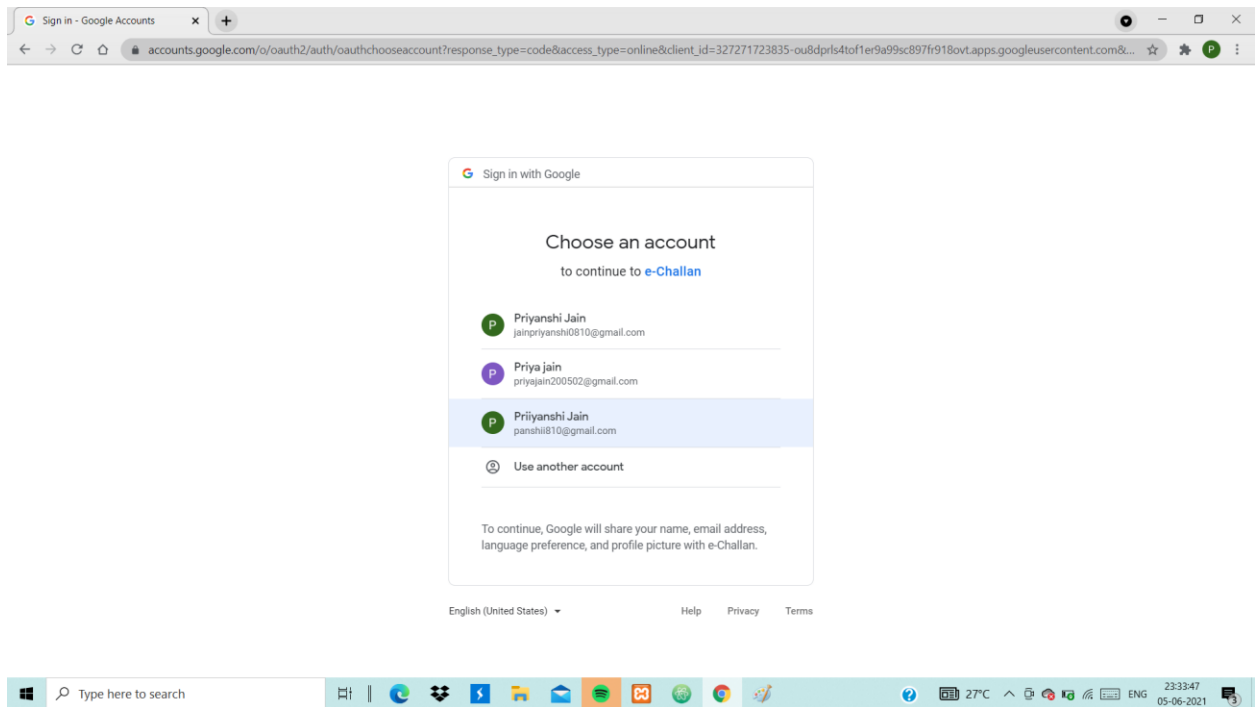
➤ **Go to Homepage.**



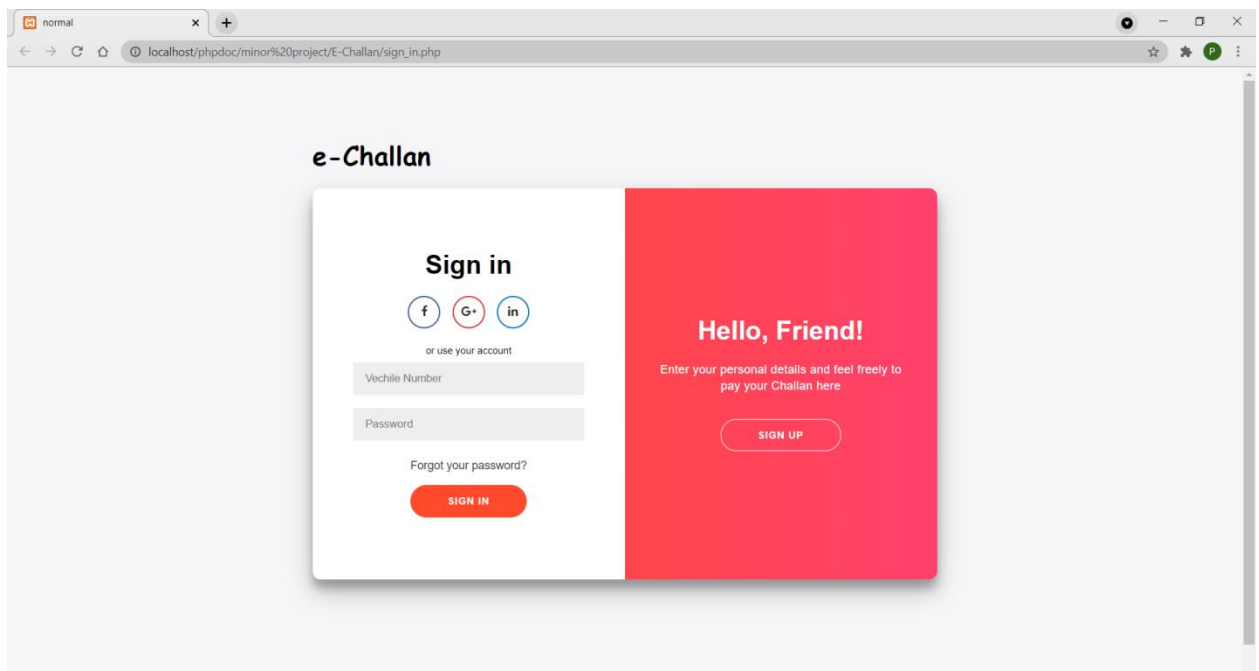
➤ **New User → Signup.**



- **Login with your Google account.**+Type equation here.



- **OR Login with your Password.**



## ➤ Go to user Panel.

The screenshot shows the Razorpay Dashboard - User interface. The left sidebar contains a navigation menu with sections: CORE (Dashboard), UPDATES (Pay Challan, Settings, Authentication, Layouts), and ADDONS (Notifications, Feedback). The main content area is titled "Dashboard" and features a "Welcome Back" message. Below the message, there are four colored cards: Primary Card (blue), Warning Card (yellow), Success Card (green), and Danger Card (red), each with a "View Details" link. Below these cards is a "Transaction History" section with a table header: Name, Address, Phone No, Age, Issue date, Status, and e-Mail address. The table currently displays "CURRENTLY NO HISTORY". The footer includes a copyright notice "Copyright © e-Challan 2021" and links for "Privacy Policy" and "Terms & Conditions". The browser's address bar shows the file path "C:/xampp/htdocs/phpdoc/minor%20project/User/user.html#".

## ➤ Fill required details.

The screenshot shows the "E CHALLAN PAYMENT" form. The form is titled "Hello User" and "E CHALLAN PAYMENT". It contains several sections: "Program name" (with a placeholder "# Name of the course / workshop / membership"), "Program Description" (with a placeholder "# Course description with highlights and benefits to attendees"), "Fee breakup" (with a placeholder "# Fee structure for activities of the course / workshop / membership"), and "Name of the organiser" (with a placeholder "# Organisation / Organiser description with address and contact information"). Below these sections are social media sharing icons and contact information: "Contact Us:" with an email "collectoroffice.mailus@gmail.com" and a phone number "9876543210". A "Payment Details" modal is open, showing fields for "Amount (Optional)" (₹ 500), "Email" (panshi010@gmail.com), "Phone" (783748943), and "Your Name" (rahul). The modal also displays a "Test Mode" warning: "Only test payments can be made for this payment page." and a "Pay ₹ 500.00" button. The browser's address bar shows the URL "pages.razorpay.com/pl\_H9BPTxqThtQJ/view".

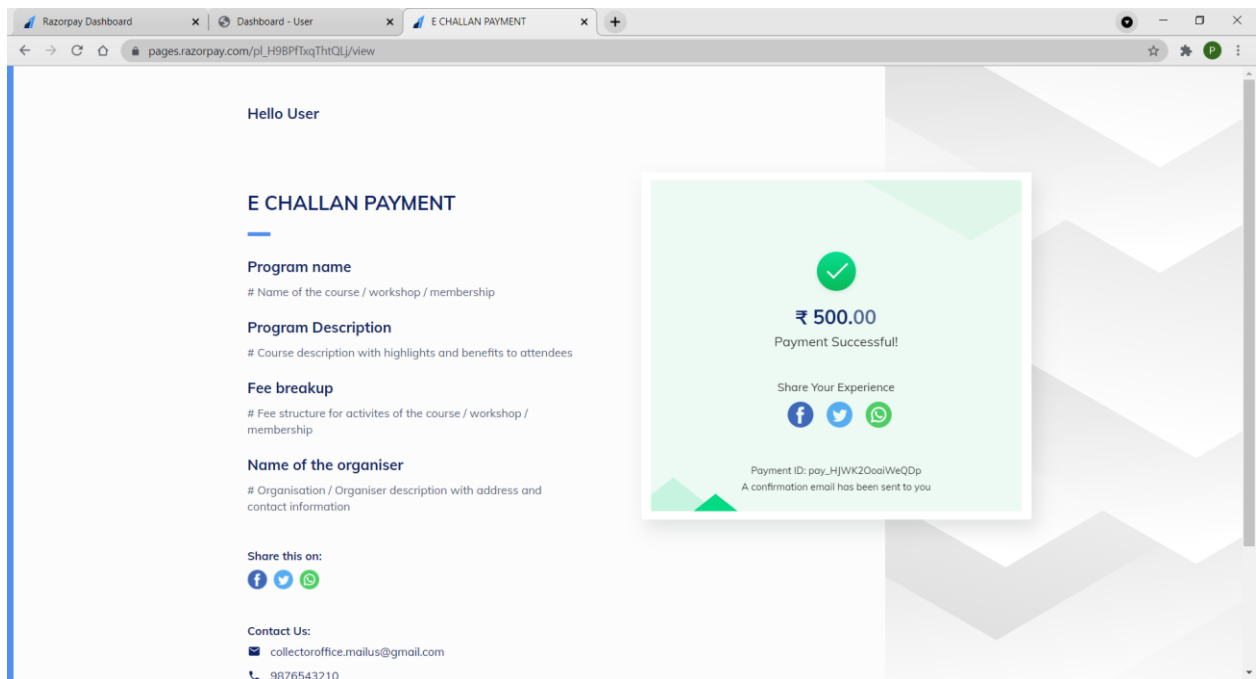
## ➤ Click on Pay Now.

The screenshot shows the Razorpay Dashboard interface. On the left sidebar, under the 'UPDATES' section, the 'Pay Now' button is highlighted in blue. The main content area displays a 'Dashboard' with four colored cards: Primary Card (blue), Warning Card (yellow), Success Card (green), and Danger Card (red). Below these cards is a 'Transaction History' section with a table header including Name, Address, Phone No, Age, Issue date, Status, and e-Mail address. The table currently shows 'CURRENTLY NO HISTORY'. The footer includes copyright information for e-Challan 2021 and links to Privacy Policy and Terms & Conditions.

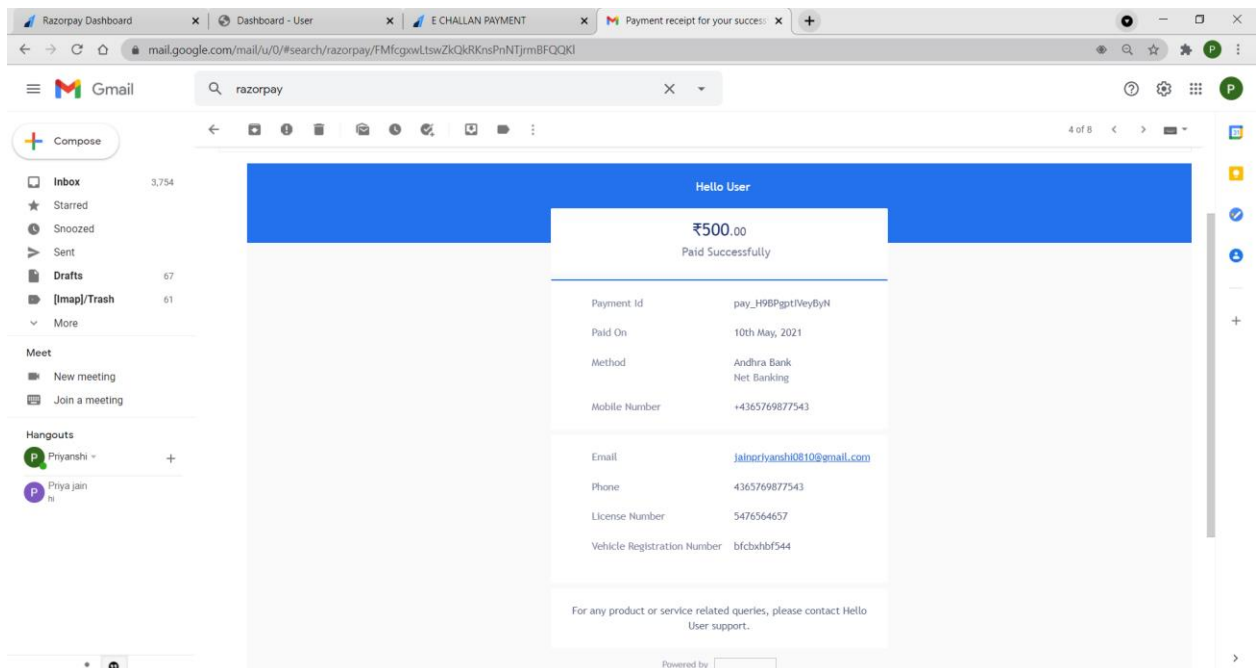
## ➤ Choose mode of Transaction.

The screenshot shows the 'E CHALLAN PAYMENT' page. A payment modal is open, displaying the amount '₹ 500' and the user's name 'Hello User'. The modal lists several transaction modes: Card (Visa, MasterCard, RuPay, and Maestro), UPI / QR (Instant payment using UPI App), Netbanking (All Indian banks), and Wallet (MobilePay & More). The background page shows the 'E CHALLAN PAYMENT' form with fields for Program name, Program Description, Fee breakup, Name of the organiser, and contact information. A 'Pay ₹ 500.00' button is visible at the bottom right of the modal.

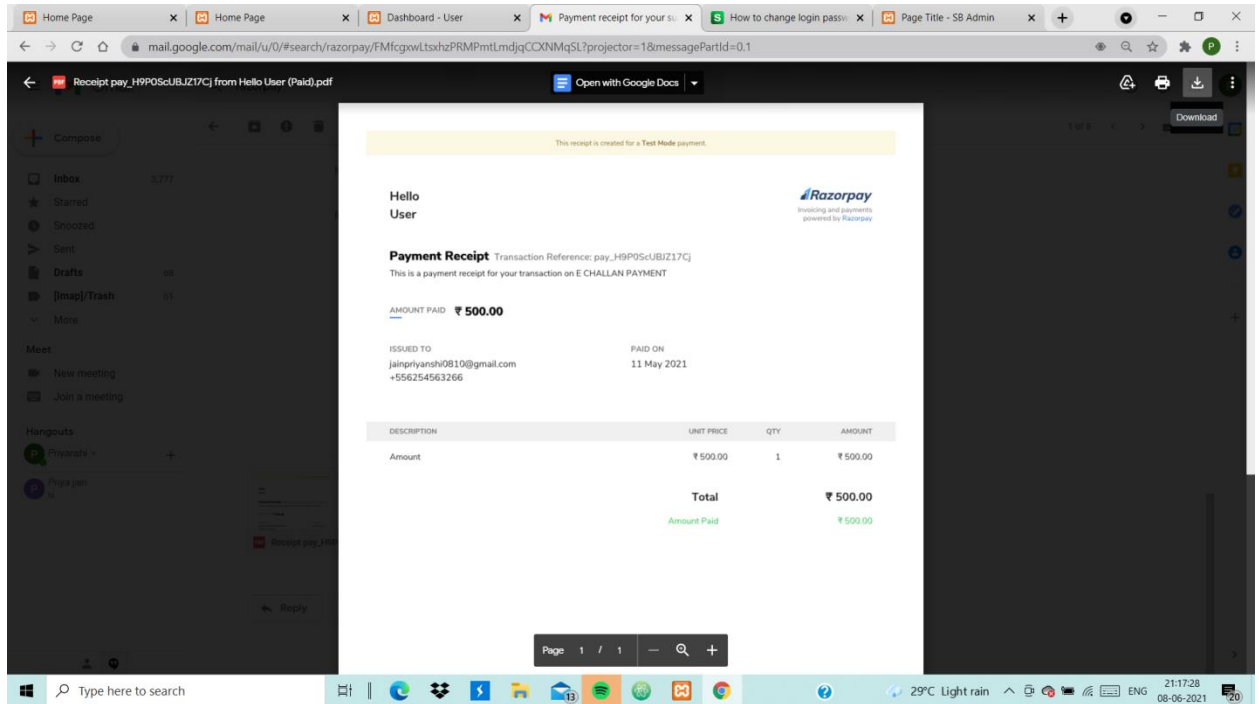
➤ Receive notification of successful transaction.



➤ Receipt will be available at your mail.



➤ You can download transaction receipt from your mail.



Home Page x Home Page x Dashboard - User x Payment receipt for your s... x How to change login passw... x Page Title - SB Admin x

mail.google.com/mail/u/0/#search/razorpay/FMfcgwLtszhzPRMPmtLmdjqCCXNMqSL?projector=1&messagePartId=0.1

Receipt pay\_H9P0ScUBJZ17Cj from Hello User (Paid).pdf

Open with Google Docs

Download

1 of 2

This receipt is created for a Test Mode payment.

Hello User

Razorpay  
Invoicing and payments powered by Razorpay

**Payment Receipt** Transaction Reference: pay\_H9P0ScUBJZ17Cj  
This is a payment receipt for your transaction on E CHALLAN PAYMENT

AMOUNT PAID ₹ 500.00

ISSUED TO  
jainpriyansh0810@gmail.com  
+556254563266

PAID ON  
11 May 2021

DESCRIPTION	UNIT PRICE	QTY	AMOUNT
Amount	₹ 500.00	1	₹ 500.00
<b>Total</b>			<b>₹ 500.00</b>
Amount Paid			₹ 500.00

Page 1 / 1

Type here to search

29°C Light rain 21:17:28 08-06-2021