

COMPANY DATA ANALYTICS DASHBOARD

Human Resources

Research & Development

Sales

Gender Ratio

Female

6.69K

Male

6.38K

Count Of Employee

1470

Attrition

237

Attrition Rate

16.12

Avg. Age

37

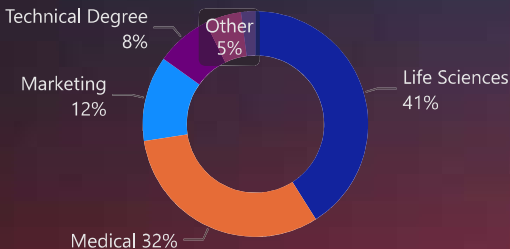
Avg. Monthly Salary

6.5K

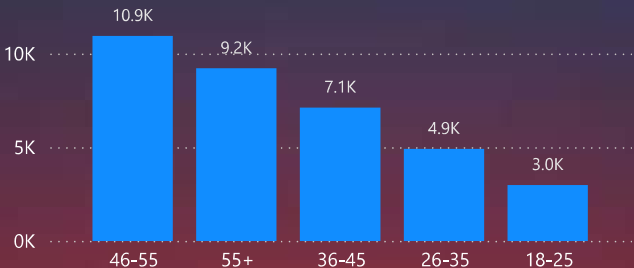
Avg. Years

7.0

Income By Education

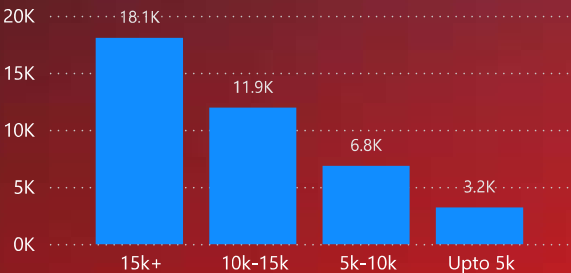


Income By Age



JobRole	1	2	3	4
Healthcare Representative	7250.73	8198.79	7498.91	
Human Resources	5423.10	3838.56	3814.77	
Laboratory Technician	3138.04	3213.85	3372.51	
Manager	17220.81	16976.62	17535.37	1
Manufacturing Director	6886.73	7340.75	7381.53	
Research Director	15596.53	16047.63	16432.22	1
Research Scientist	3495.15	3283.11	2992.69	
Sales Executive	7003.39	7021.63	6810.45	
Sales Representative	2600.17	2611.67	2647.52	
Total	6561.57	6527.33	6480.50	

Salary Range



Salary Experience Graph



Department Avg

