

# Credit Card Customer Report

Q4	Q3	Q2	Q1
796.68M	734.04M	715.38M	710.63M

Week\_Start\_Date

All

Total Revenue

55M

Amount

576M

Total Interest

7.84M

CSS

3.19

M

30M

F

25M

Silver

740.41M

Blue

738.99M

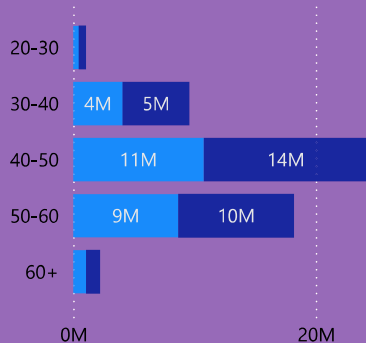
Gold

738.42M

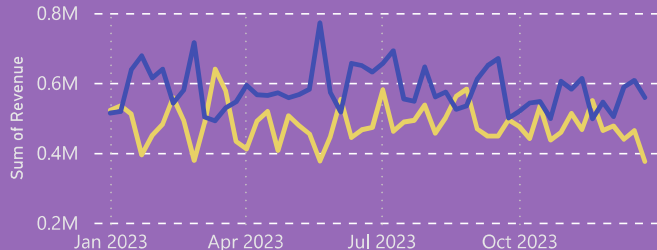
Platinum

729.88M

Revenue By Age Group




Revenue By Week

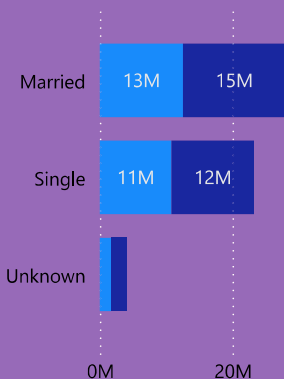


Customer_Job	Sum of Income	Sum of Interest_Earned	Sum of Revenue
Blue-collar	72262158	9,52,800.57	6904279
Businessman	186959919	25,39,390.31	17387832
Govt	88773989	11,60,016.37	8111701
Retirees	48675030	6,30,359.24	4535184
Selfemployed	75313288	11,19,741.81	8261758
White-collar	103930055	14,41,073.93	10114656
Total	575914439	78,43,382.23	55315410

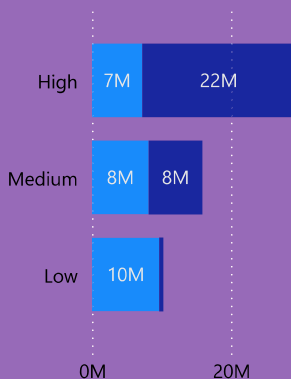
Revenue By Education



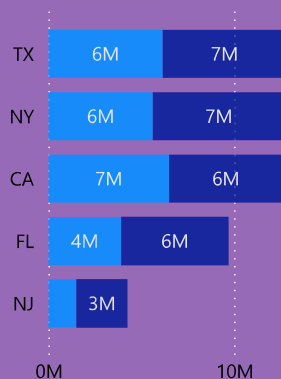
Revenue By Marital Status



Revenue By Income Group



Top 5 State



Revenue By Dependent

