

Credit Card Transaction Report

Week_Start_Date

All

Q4

Q3

Q2

Q1

Low

Mid

High

Silver

Blue

Gold

Platin...

F

M

Revenue

55M

Total Interest

7.8M

Trans Count

656K

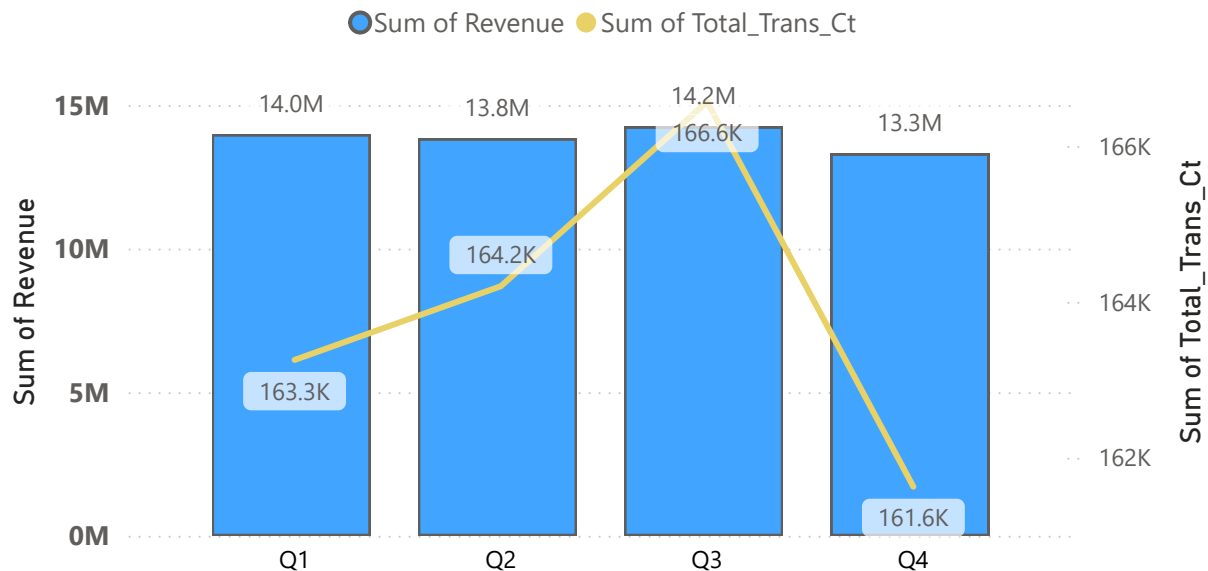
Trans Amount

45M

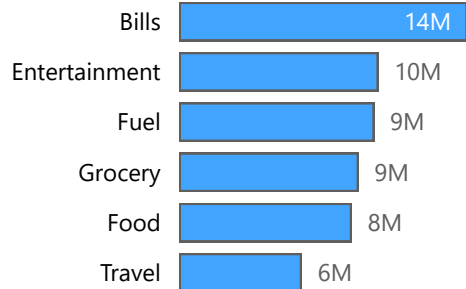
Card_Category Sum of Revenue Sum of Interest_Earned Sum of Total_Trans_Amt

Platinum	1135608	161629.1	953314
Gold	2454072	373784.2	2024078
Silver	5586332	812081.3	4586746
Blue	46139398	6495887.7	36957875
Total	55315410	7843382.2	44522013

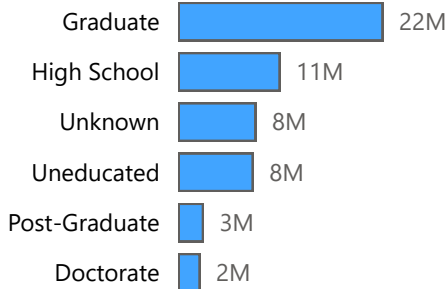
QT Revenue & Total Transaction Count



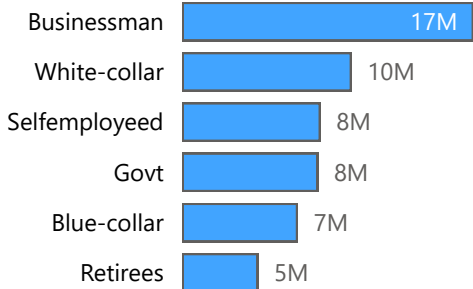
Revenue by Expenditure Type



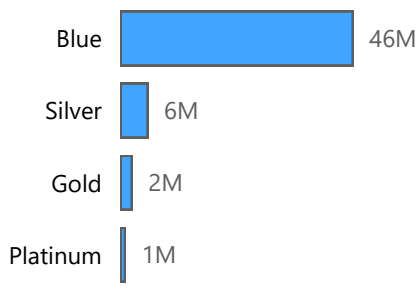
Revenue by Education Level



Revenue by Customer Job



Revenue Cards wise



Revenue Chip wise

