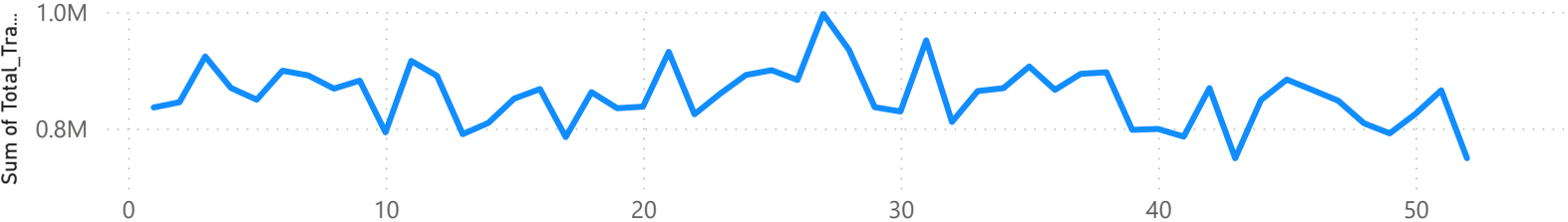




week_num2	current_week_revenue	previous_week_revenue	wow_revenue
52	933137	1070444	-12.8%
51	1070444	1026553	4.3%
50	1026553	980160	4.7%
49	980160	1008780	-2.8%
48	1008780	1047116	-3.7%
47	1047116	1075500	-2.6%

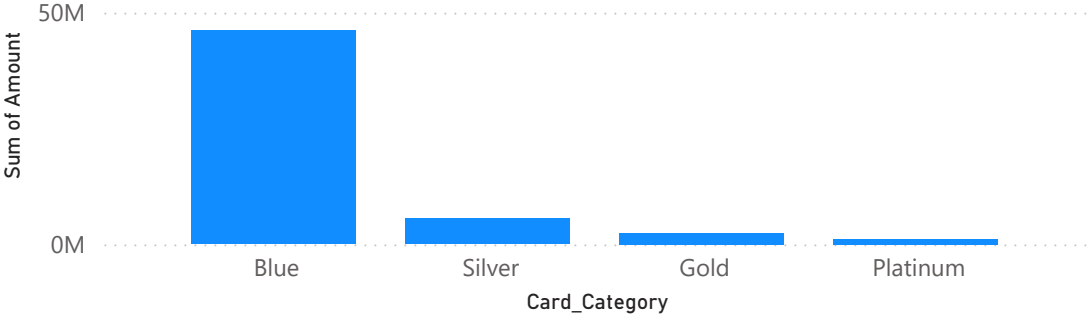
Delinquent_Acc	%GT Count of Delinquent_Acc
0	93.93%
1	6.07%
Total	100.00%

Sum of Total\_Trans\_Amt by week\_num2



Activation_30_Days	Blue-collar	Businessman	Govt	Retirees	Selfemployed	White-collar	Total
1	8.92%	10.84%	8.74%	5.52%	14.79%	8.66%	57.47%
0	6.70%	7.96%	6.35%	4.23%	10.68%	6.60%	42.53%
Total	15.62%	18.81%	15.09%	9.75%	25.47%	15.26%	100.00%

Sum of Amount by Card\_Category



# Credit Card Transaction Report

Count of Client\_Num by Qtr



Week\_Start\_Date



Revenue

55M

Amount

45M

Total interest

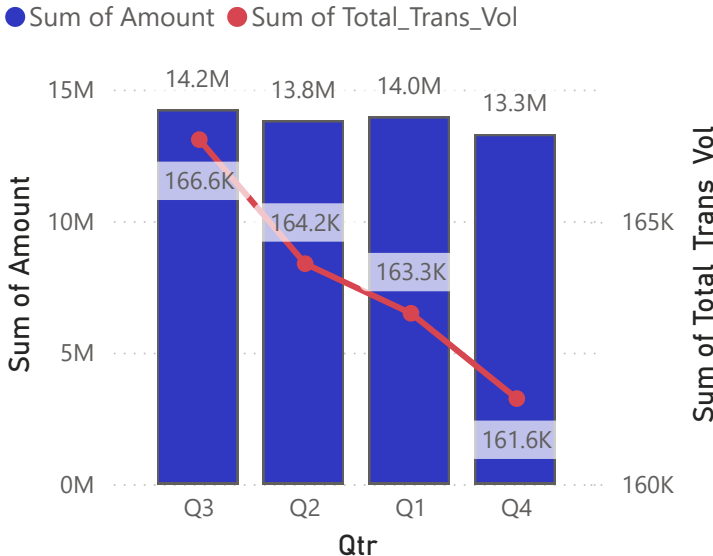
7.84M

Count

656K

Card_Category	Sum of Amount	Sum of Total_Trans_Amt	Sum of Interest_Earned
Blue	46139521	36957875	64,95,887.74
Silver	5586343	4586746	8,12,081.28
Gold	2454073	2024078	3,73,784.16
Platinum	1135608	953314	1,61,629.05
Total	55315545	44522013	78,43,382.23

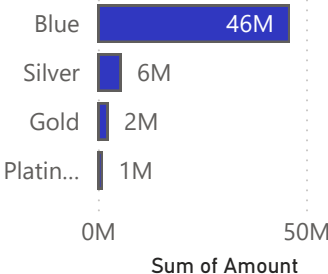
QTR Revenue and total trans count



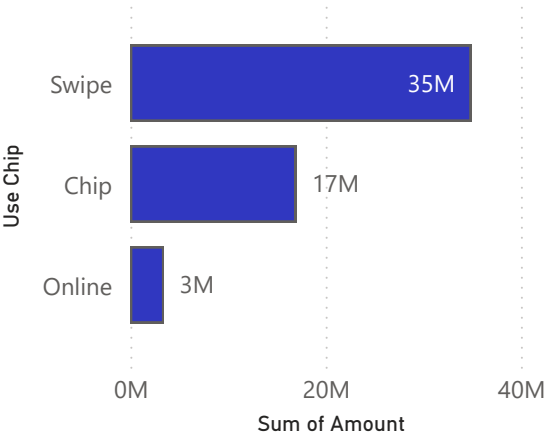
Sum of Amount by Gender



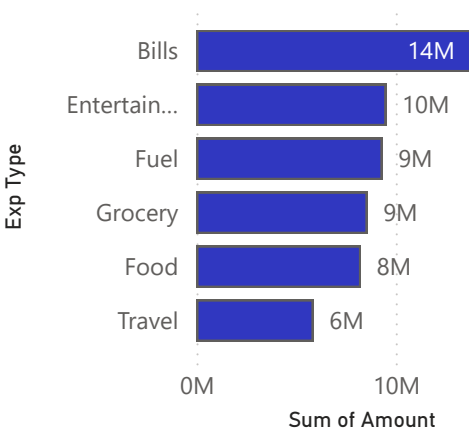
Sum of revenue by Card\_Category



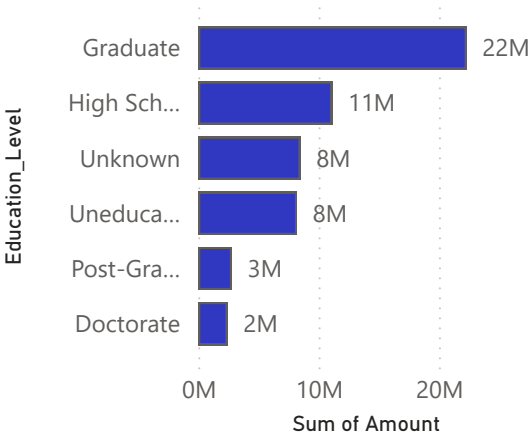
Sum of Amount by Use Chip



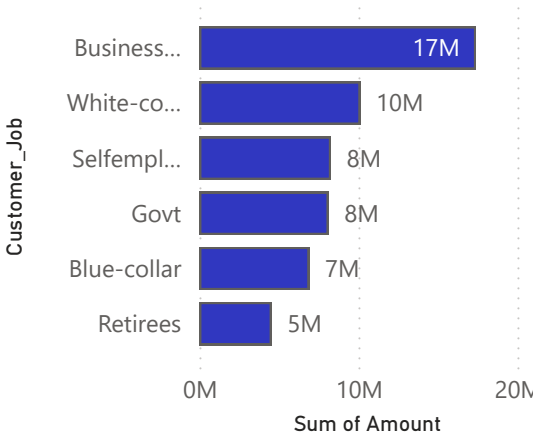
Sum of Amount by Exp Type



Sum of Amount by Education\_Level



Sum of Amount by Customer\_Job



# Credit Card Customer Report

Count of Client\_Num by Qtr



Week\_Start\_Date



Revenue

55M

Total interest

7.84M

Income

576M

CSS

3.19

Silver

Blue

Gold

Platinum

M

30M

F

25M

Swipe

739.89M

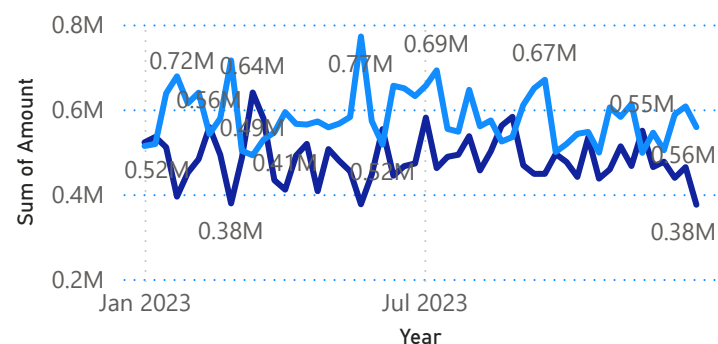
Online

737.14M

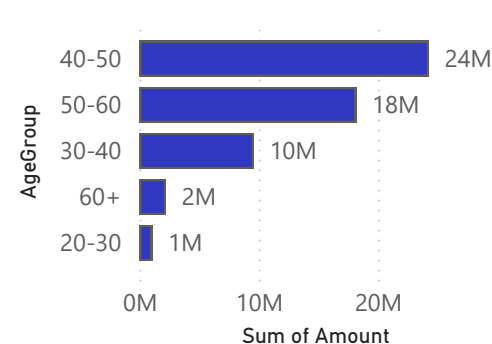
Chip

736.88M

Revenue by Week

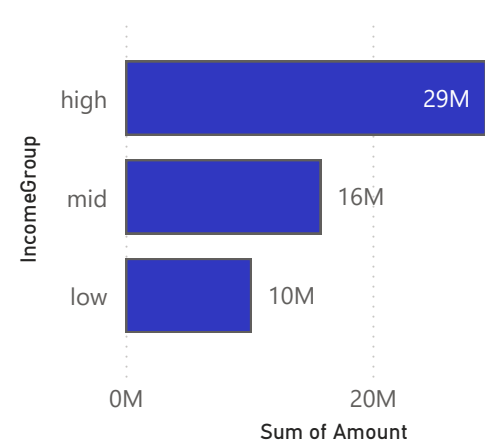


Sum of Amount by AgeGroup

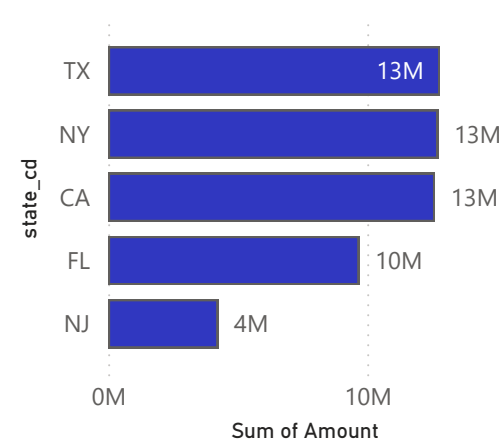


Customer_Job	Sum of Amount	Sum of Interest_Earned	Sum of Income
Blue-collar	6904307	9,52,800.57	72262158
Businessman	17387850	25,39,390.31	186959919
Govt	8111727	11,60,016.37	88773989
Retirees	4535195	6,30,359.24	48675030
Selfemployeed	8261781	11,19,741.81	75313288
White-collar	10114685	14,41,073.93	103930055
Total	55315545	78,43,382.23	575914439

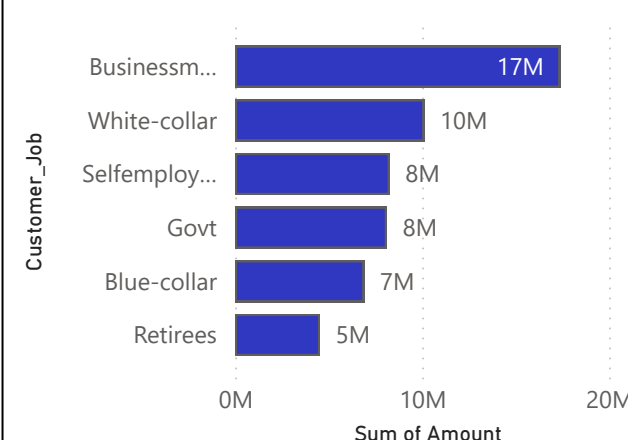
Sum of Amount by IncomeGroup



Sum of Amount by state\_cd



Sum of Amount by Customer\_Job



Sum of Amount by Education\_Level

