



# Hr Attrition Dashboard

How Employees Left Our Organisation

Filter By Department

Human R...

Research...

Sales

Gender Filter

Male

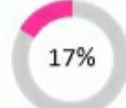


Female



Total Employees

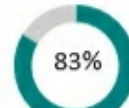
1470



Total Employees

Attrition rate

237



Total Active

Employees

1233

Total Attritions  
By High Performance

200  
Employees



Total Attritions  
By Low Performance

37  
Employees

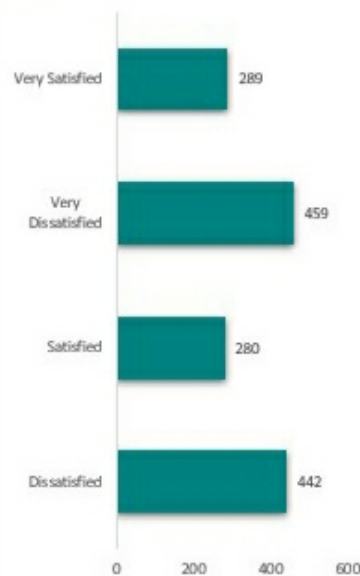


Total Attritions  
By work distance

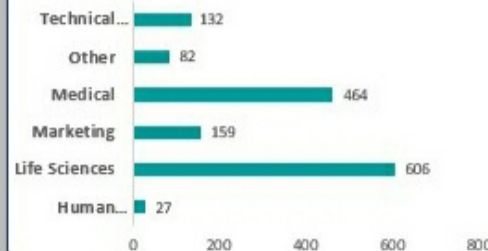
- ✓ Far 48
- ✓ Near-By 144
- ✓ Very Far 45



Total Attritions  
Job Satisfaction Status



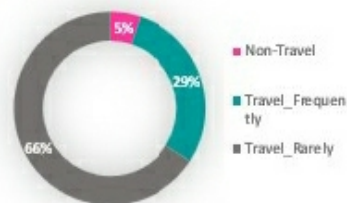
Total Attritions  
by EducationalField



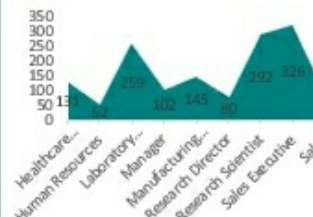
Total Attritions  
by Employees Age Group and Gender



Total Attritions  
by Business Travel



Total Attritions  
on JobRole



Total Attritions  
by Department

