

MM YY

Monday, May 22, 2023

Thursday, June 22, 2023

Saturday, July 22, 2023

Filter by city

All

Filter room class

All

Filter week no

W 19

W 20

W 21

W 22

W 23

W 24

W 25

W 26

W 27

W 28

W 29

W 30

Revenue

1708771229

Revenue WoW change %

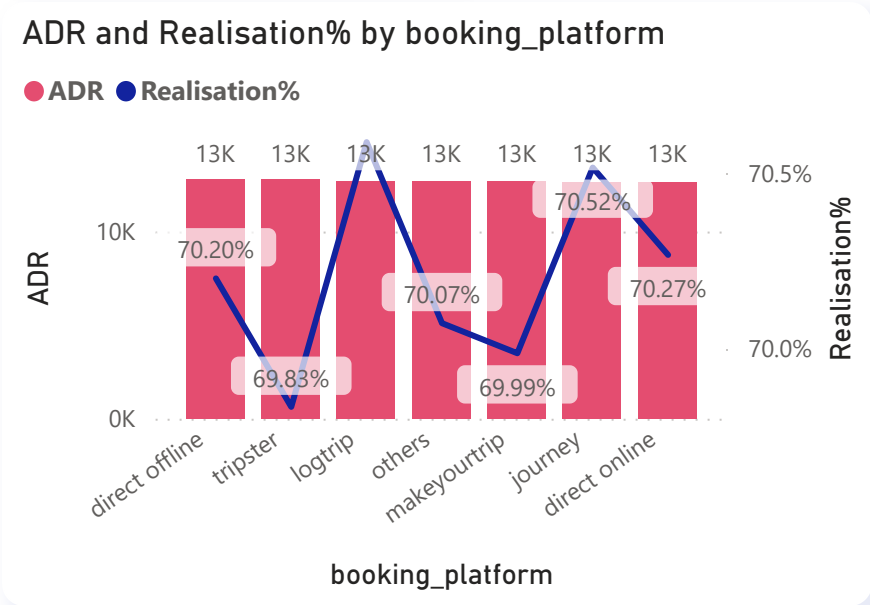
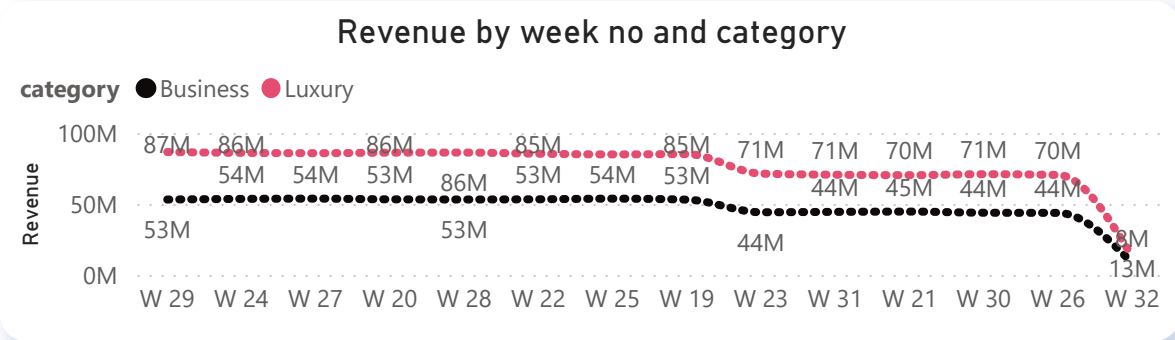
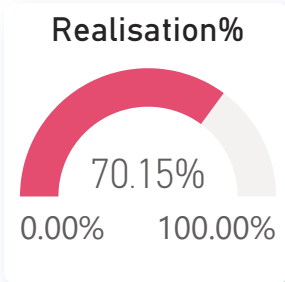
-81.74%

RevPAR

7,347.15

Occupancy %

57.87%



property_id	property_name	Revenue	Revpar WoW change %	Total capacity	ADR	Cancellation%	DBRN	DURN	Occupancy
16558	Atliq Bay		-100.00%	2786				398.00	62.6
16558	Atliq Bay		-100.00%	2786				398.00	62.6
16558	Atliq Bay		-100.00%	2786				398.00	51.7
16558	Atliq Bay		-100.00%	2786				398.00	61.9
16558	Atliq Bay		-100.00%	2786				398.00	51.0
16558	Atliq Bay		-100.00%	2786				398.00	63.0
16558	Atliq Bay		-100.00%	2786				398.00	62.2
16558	Atliq Bay		-100.00%	2786				398.00	51.1
16558	Atliq Bay		-100.00%	2786				398.00	63.1
16558	Atliq Bay		-100.00%	2786				398.00	62.9
16558	Atliq Bay		-100.00%	2786				398.00	62.8
16558	Atliq Bay		-100.00%	2786				398.00	51.2
Total		1688M	0.20%	230048	12,695.75	24.84%	1,460.87	2,528.00	57.7

Revenue by week no and category

category ● Business ● Luxury

