

ProCategory

Drink

Food

Channel

Distribu...

Online

Retail

Quarter

Qtr 1

Qtr 2

Qtr 3

Qtr 4

FOOD AND BEVERAGE SALES ANALYSIS

Total Revenue

17.91M

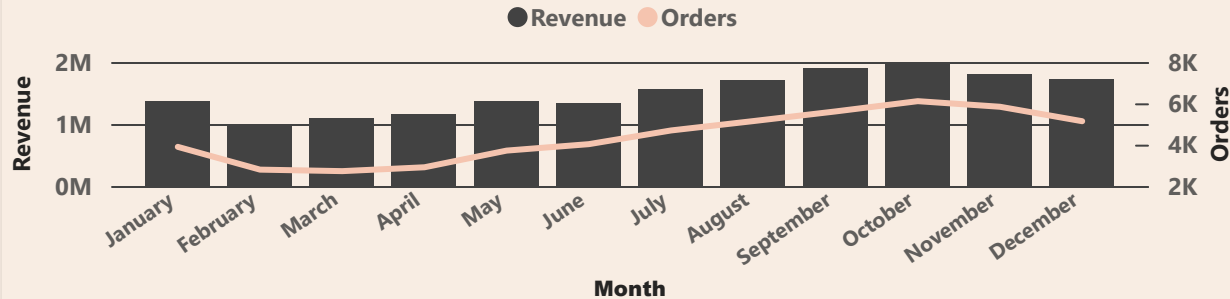
AvgTicketPrice

\$340.73

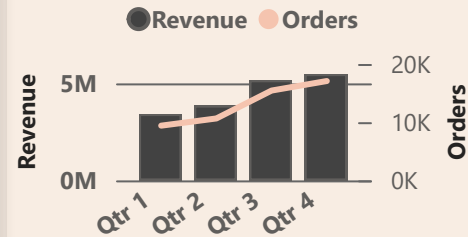
Total Orders

53K

Revenue and Orders by Month

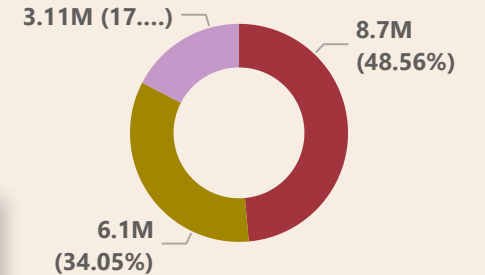


Revenue and Orders by Quarter



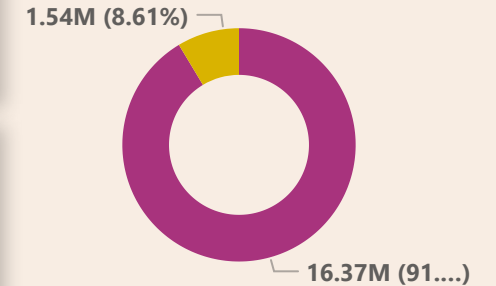
Revenue by Channel

Retail Distributor Online



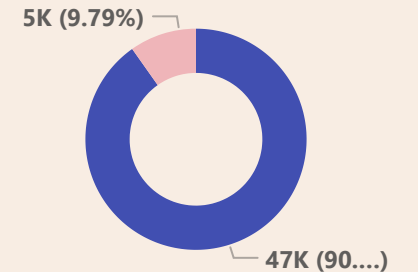
Revenue by ProductCategory

Food Drink



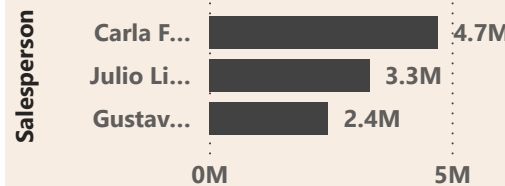
Orders by ProductCategory

Food Drink

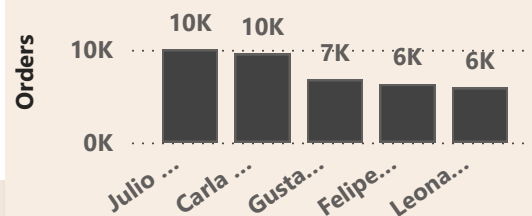


Salesperson	Orders	AvgTicketPrice	Revenue
Mateus Costa	2767	\$283.79	7,85,240.57
Leonardo Cardoso	5901	\$272.45	16,07,711.70
Kaua Araujo	2429	\$338.17	8,21,424.61
Julio Lima	10022	\$329.42	33,01,482.32
Julieta Gomes	99	\$263.17	26,053.51
Julia Silva	2973	\$219.33	6,52,072.53
Isabella Sousa	1772	\$491.14	8,70,301.84
Gustavo Gomes	6790	\$360.40	24,47,136.24
Gustavo Barros	2497	\$265.99	6,64,172.30
Felipe Goncalves	6285	\$266.72	16,76,337.10
Estevan Souza	1455	\$240.48	3,49,897.22
Carla Ferreira	9570	\$491.89	47,07,402.55
Total	52560	\$340.74	1,79,09,232.49

Revenue by Salesperson



Orders by Salesperson



Revenue by ProductGroup

